

# Test Run Report



## Test Run Overview

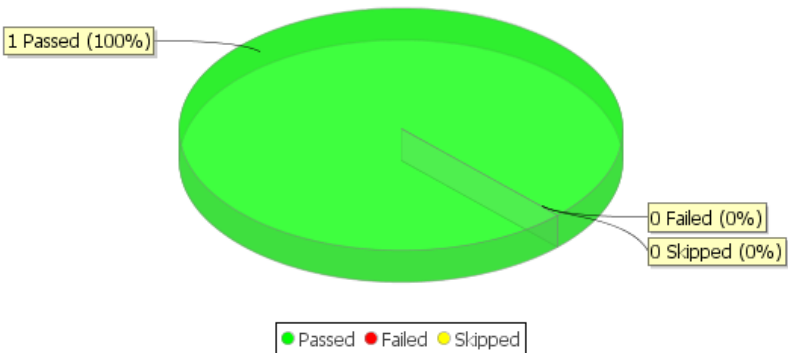
---

Started	02 Mar 2022, 08:09:56
Ended	02 Mar 2022, 08:11:52
Duration (mm:ss)	01:55.766

## Test Results Summary

---

Passed	1
Failed	0
Skipped	0




## Test Case Summary

---



























- |  |              |
|--|--------------|
| tests  | ● successful |
| Scenarios  | ● successful |
| Sprint 3   | ● successful |
| S3_CRMDFORCE-33_TC_05-35_TC_01-16_TC_01.testcase | ● successful |

## S3\_CRMDFORCE-33\_TC\_05-35\_TC\_01-16\_TC\_01.testcase

### Summary

Description Verify that user is able to convert a lead in "New" stage to "Unqualified" Stage  
Started 02 Mar 2022, 08:09:56  
Ended 02 Mar 2022, 08:11:30  
Duration (mm:ss) 01:34.364  
Outcome  successful

### Output

-  Salesforce Connect: Salesforce (Test) ⌚ 08:09:56(00:00.015)
-  Set Values: StartTime ⌚ 08:09:59(00:02.906)
-  Logging as Retail user ⌚ 08:09:59(00:02.953)
  -  Picked up JAVA\_TOOL\_OPTIONS: -agentlib:jvmshook
  -  Picked up \_JAVA\_OPTIONS:
-  Click the View Profile ⌚ 08:10:14(00:17.813)
-  Click the Log Out ⌚ 08:10:15(00:19.219)
-  Set the Login User Name to retailuser@rbc.com.rbcpcb.qa ⌚ 08:10:17(00:20.829)
-  Set the Login Pwd to Rbc123456@ ⌚ 08:10:20(00:24.079)
-  Click the Login Btn ⌚ 08:10:22(00:25.969)
-  On MyPageObject page ⌚ 08:10:28(00:32.359)
  -  Click the Leads And Referrals ⌚ 08:10:28(00:32.648)
-  On SF Lead & Referral Home screen ⌚ 08:10:33(00:37.312)
  -  Click the New button ⌚ 08:10:34(00:37.984)
-  On SF Lead & Referral Record Type selection screen ⌚ 08:10:38(00:42.516)
  -  Set the Record Type select to Person Lead ⌚ 08:10:44(00:48.294)
  -  Click the Continue button ⌚ 08:10:46(00:50.062)
-  Person Lead creation ⌚ 08:10:50(00:54.141)
  -  Call the enterDetailsForPersonLead method ⌚ 08:10:50(00:54.343)
-  Call Lead Creation ⌚ 08:10:59(01:02.953)
-  On MyPageObject page ⌚ 08:10:59(01:02.984)
  -  Click the Leads And Referrals ⌚ 08:10:59(01:03.235)
-  On SF Lead & Referral Home screen ⌚ 08:11:04(01:07.765)
  -  Set the Search Type select to My Leads ⌚ 08:11:04(01:08.094)
-  On SF Lead & Referral My Leads list view ⌚ 08:11:09(01:12.954)
  -  UI Assert ⌚ 08:11:09(01:13.359)

Sandbox: QA

Search...

Sales Home Accounts Contacts Leads & Referrals Tasks Reports

Leads & Referrals My Leads


50+ items • Sorted by Created Date • Filtered by My leads & referrals - Lead & Referral Record Type • Updated a few seconds ago

Search this list...

	Name	Lead & R...	Email	Lead & R...	Created Date	Expressed Inter...	Rating
1	Test Automation	Person Lead	testautomation@r...	New	3/2/2022, 5:10 AM		
2	Alex	Person Lead	alex@abc.com	New	3/2/2022, 4:49 AM		
3	Test Automation	Person Lead	testautomation@r...	New	3/2/2022, 3:56 AM		
4	Test Automation	Person Lead	testautomation@r...	New	3/2/2022, 3:53 AM		
5	Test Automation	Person Lead	testautomation@r...	New	3/2/2022, 3:49 AM		
6	Test Automation	Person Lead	testautomation@r...	New	3/2/2022, 3:47 AM		
7	Test Automation	Person Lead	testautomation@r...	New	3/2/2022, 3:44 AM		

Notes History

After Screenshot : 2022/03/02 08:11:11

-  Picked up JAVA\_TOOL\_OPTIONS: -agentlib:jvmshook
-  Picked up \_JAVA\_OPTIONS:
-  Click the reports tab ⌚ 08:11:14(01:18.703)

- Click the Reports
- Click on My Open Lead reports tab
  - Click the My Open Leads Report
  - UI Assert
  - ⚠ UI Assert
- Set Values: EndTime
- Set Values: FormattedTime
- ⚠ Finally: Log status in qTest

- ⌚ 08:11:15(01:18.984)
- ⌚ 08:11:19(01:22.812)
- ⌚ 08:11:19(01:23.093)
- ⌚ 08:11:20(01:24.617)
- ⌚ 08:11:28(01:31.942)
- ⌚ 08:11:30(01:34.197)
- ⌚ 08:11:30(01:34.294)
- ⌚ 08:11:30(01:34.335)