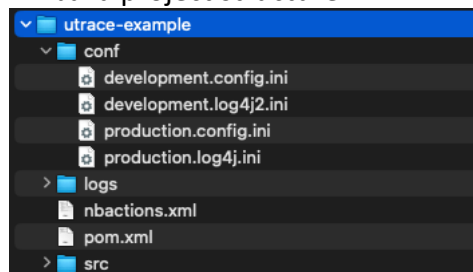
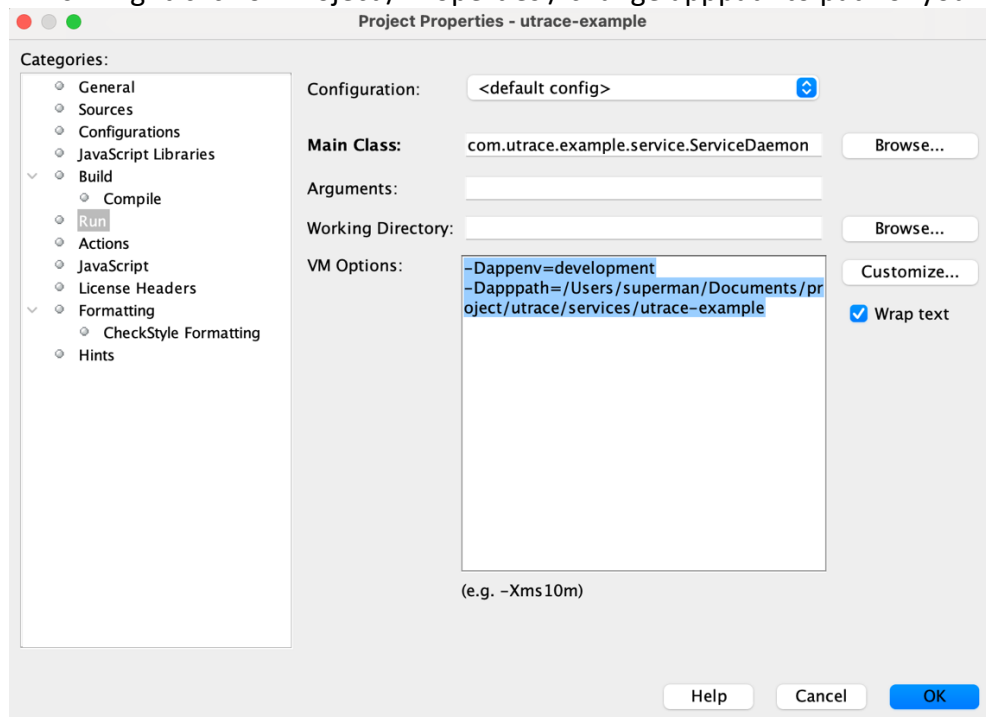


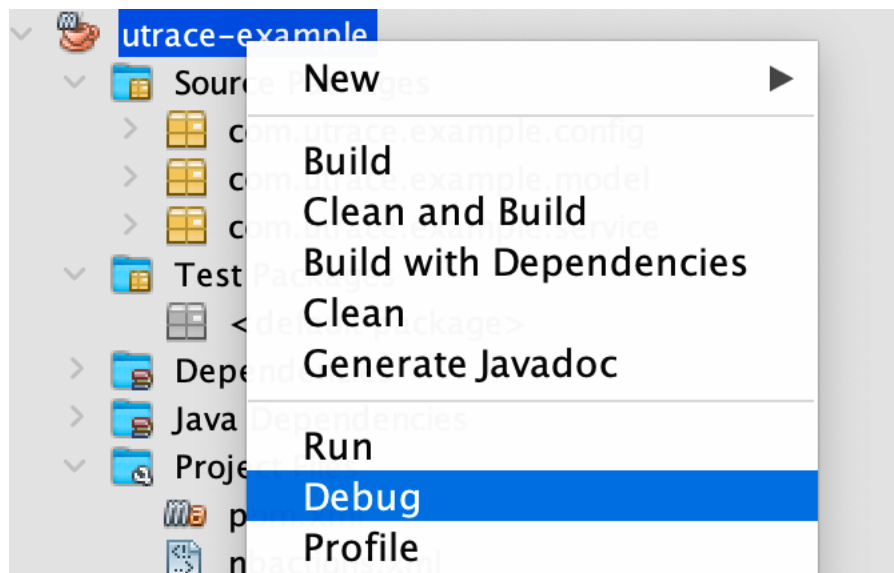
- Download Netbeans: <https://netbeans.apache.org/download/index.html>
- Install java jdk 8u371: <https://www.oracle.com/java/technologies/downloads/#java8>
- Open Netbeans / File / Open Project
- Java project structure:



- Conf folder contains the project development environment configuration files: development or production will be set in Netbeans project properties (appenv)
- Add jar dependency: <https://stackoverflow.com/a/21340440>
- Config Project:
 - Right-click on Project / Properties / change apppath to path of your project / OK



- Debug or Run Project:



Ref: <https://netbeans.apache.org/kb/docs/php/debugging.html#work>