



NEW YORK CITIBIKE REPORT



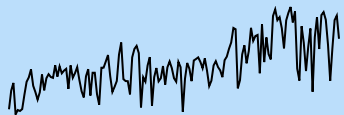
Jan 1, 2018 - Dec 31, 2018

HIGHLIGHT

Total Trip

5.7M

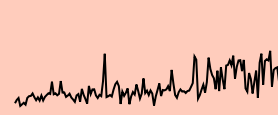
⬇️ -59.8%



Avg. Trip Per Day

37.6K

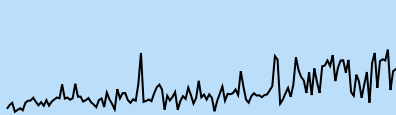
⬇️ -26.8%



Total Trip Duration (In Sec)

5.5B


⬇️ -62.0%



Avg. Trip Duration Per Day (in sec)

37.6K

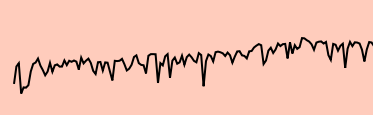
⬇️ -26.8%



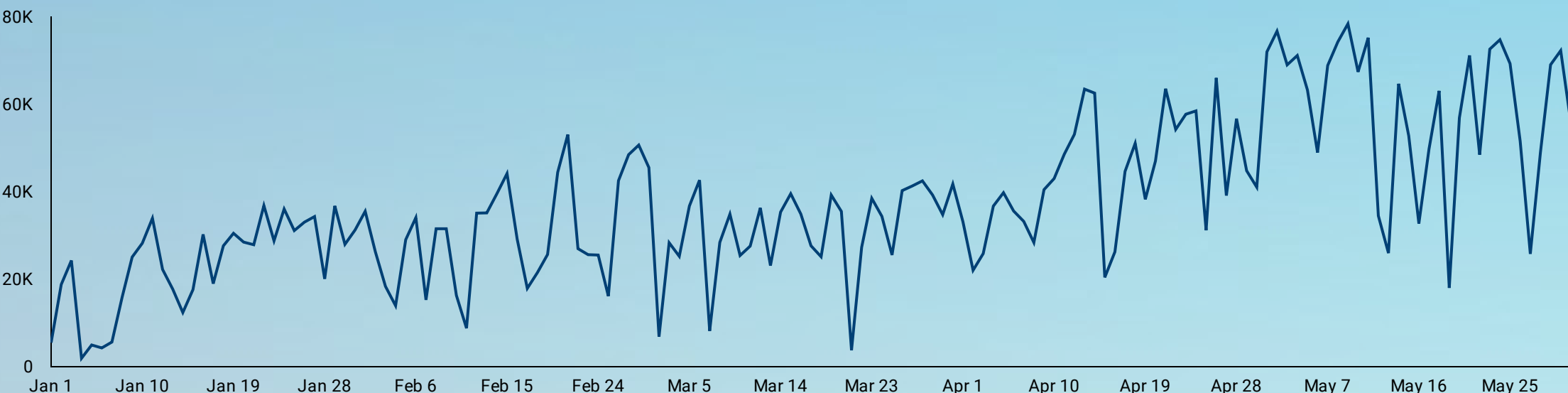
Avg. Bike Per Day

85.74

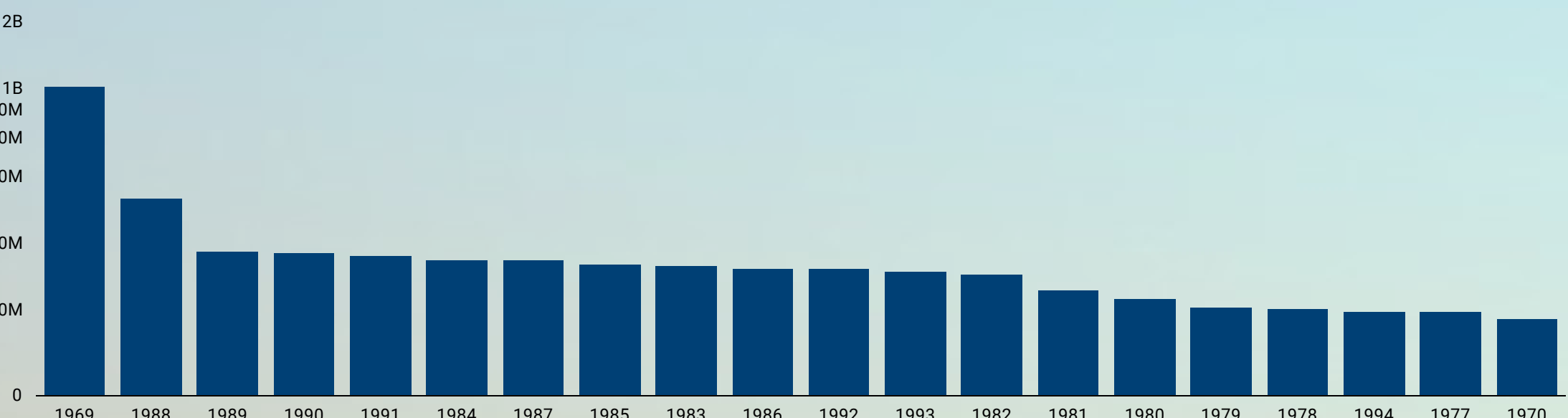
⬆️ 70.6%



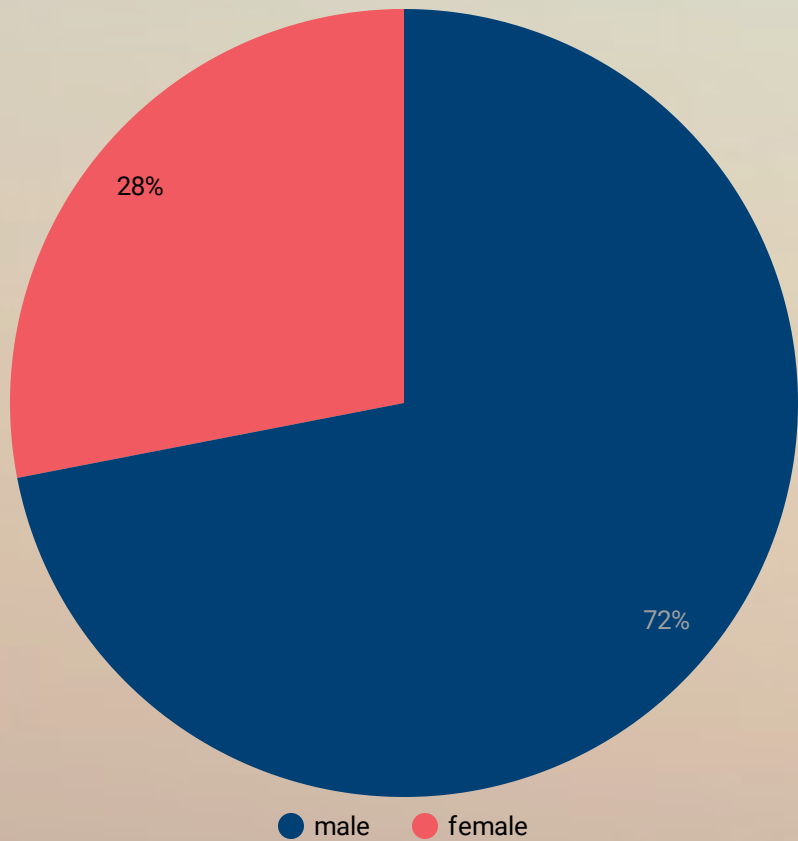
Daily Trend of Total Trip



Trip Duration by Birth Year

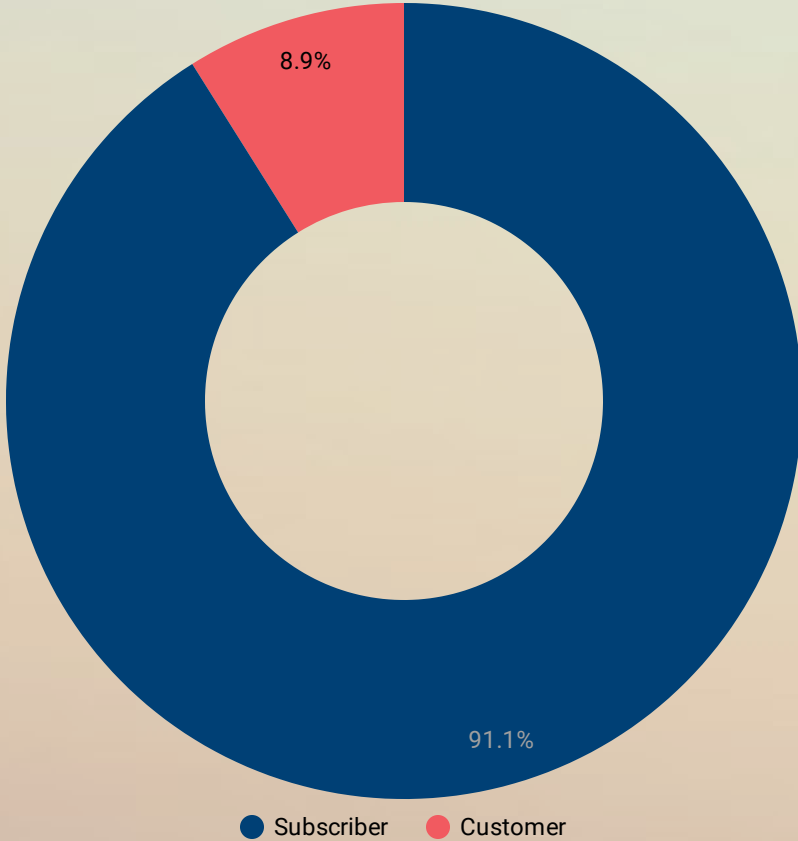


Trip Duration by Gender



Notes: Menambahkan variasi sepeda untuk pengguna wanita

Total Trip by User Type



Notes: Mengadakan event pendaftaran subscriber

Favorite Routes by Total Trip

| | Start Station | End Station | Total Trip ▾ |
|-----|---------------------------------|--------------------------------|----------------------|
| 1. | E 7 St & Avenue A | Cooper Square & Astor Pl | 3,116 |
| 2. | Central Park S & 6 Ave | Central Park S & 6 Ave | 2,071 |
| 3. | Grand Army Plaza & Central P... | Grand Army Plaza & Central ... | 1,874 |
| 4. | S 4 St & Wythe Ave | N 6 St & Bedford Ave | 1,835 |
| 5. | Central Park S & 6 Ave | 5 Ave & E 88 St | 1,833 |
| 6. | W 21 St & 6 Ave | 9 Ave & W 22 St | 1,827 |
| 7. | W 63 St & Broadway | Broadway & W 60 St | 1,814 |
| 8. | Pershing Square North | Broadway & W 32 St | 1,789 |
| 9. | Pershing Square North | W 33 St & 7 Ave | 1,758 |
| ... | N 6 St & Bedford Ave | S 4 St & Wythe Ave | 1,705 |
| ... | Willoughby St & Fleet St | Adelphi St & Myrtle Ave | 1,618 |
| | | | 1 - 100 / 245068 < > |

Top 3 Favorite Routes by Total Trip

Notes: Menambahkan ketersediaan sepeda di stasiun favorit dan memperluas titik stasiun

Favorite Bikes by Total Trip

| | bikeid | Total ▾ |
|-----|--------|---------------------|
| 1. | 32221 | 1,109 |
| 2. | 32173 | 1,089 |
| 3. | 32101 | 1,063 |
| 4. | 31851 | 1,038 |
| 5. | 31428 | 1,037 |
| 6. | 31623 | 1,018 |
| 7. | 32239 | 1,013 |
| 8. | 30692 | 1,011 |
| 9. | 32624 | 1,007 |
| 10. | 31980 | 1,002 |
| 11. | 31571 | 1,001 |
| | | 1 - 100 / 12947 < > |

Top 3 Favorite Bikes by Total Trip

Notes: Menambahkan ketersediaan sepeda favorit sesuai id sepeda

Start Station Names by Total Trip

| | Start Station Name | Record Count ▾ |
|-----|-----------------------|-------------------|
| 1. | Pershing Square North | 55,990 |
| 2. | W 21 St & 6 Ave | 37,751 |
| 3. | Broadway & E 22 St | 36,717 |
| 4. | E 17 St & Broadway | 35,856 |
| 5. | W 41 St & 8 Ave | 31,420 |
| 6. | Broadway & E 14 St | 31,379 |
| 7. | W 33 St & 7 Ave | 28,543 |
| 8. | West St & Chambers St | 27,972 |
| 9. | Broadway & W 60 St | 27,956 |
| 10. | Lafayette St & E 8 St | 26,820 |
| 11. | W 31 St & 7 Ave | 26,576 |
| | | 1 - 100 / 788 < > |

Top 3 Start Station Names by Total Trip

Notes: Menambahkan ketersediaan sepeda di stasiun favorit dan memperluas titik stasiun

Start Station Names by Total Bike (favorite) Usage

| | Start Station Name | bikeid | Total ▾ |
|-----------------------|-----------------------------|--------|-----------------|
| 1. | Bressler | 22368 | 113 <div></div> |
| 2. | 8D Mobile 01 | 24354 | 45 <div></div> |
| 3. | Central Park West & W 85 St | 33388 | 37 <div></div> |
| 4. | W 84 St & Columbus Ave | 33388 | 30 <div></div> |
| 5. | W 63 St & Broadway | 30749 | 29 <div></div> |
| 6. | Greenwich Ave & Charles St | 25090 | 25 <div></div> |
| 7. | W 33 St & 7 Ave | 32035 | 24 <div></div> |
| 8. | Soissons Landing | 30641 | 24 <div></div> |
| 9. | Soissons Landing | 18095 | 23 <div></div> |
| 10. | Pershing Square North | 30169 | 22 <div></div> |
| 11. | Pershing Square North | 32622 | 22 <div></div> |
| 1 - 100 / 3315615 < > | | | |

Top 3 Start Station Names by Total Bike Usage

Notes: Menambahkan ketersediaan sepeda yang diminati di stasiun favorit serta memperluas jangkauan titik stasiun