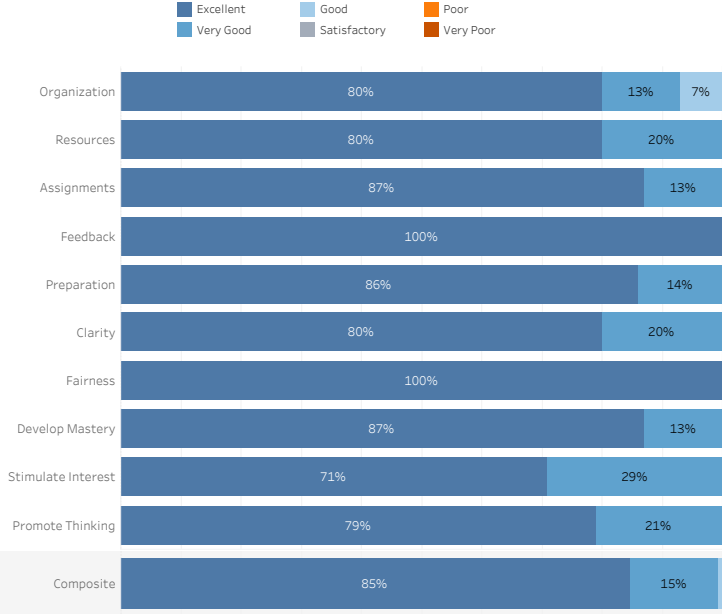
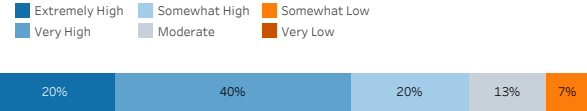


Course	Sub Numb Sec	Division	Department	Course Level	Location	Enrollment	Respondents	Response Rate %	Modal Credit Hours	Team Taught?
Stats for Economics Tutorial	ECON 32340-02	Social Sciences	Economics	3	M	21	15	71.4	0	Single instructor

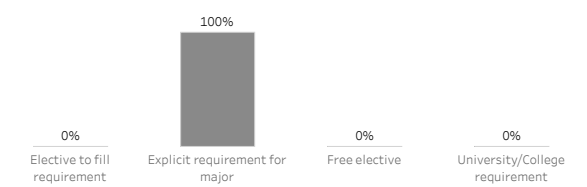
Percent Response Distribution



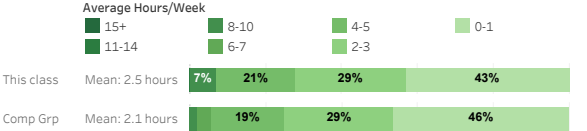
Intellectual Challenge



Students Taking Class as



Time Outside Class

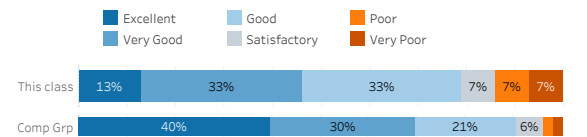


Comp Grp: Classes at the same level in the same division with the same number of credit hours.

Composite Summary

5	99.3	0	143
Median	% V Good or Excellent	% V Poor or Poor	Item Responses

Quality of Student Effort (Summer 2018 and later)



Comp Grp: Classes at the same level in the same division with the same number of credit hours.