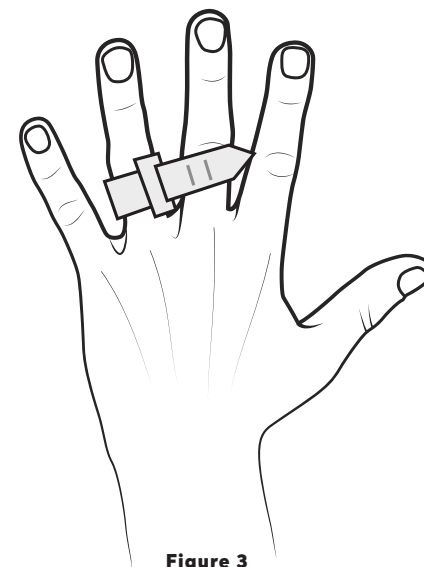
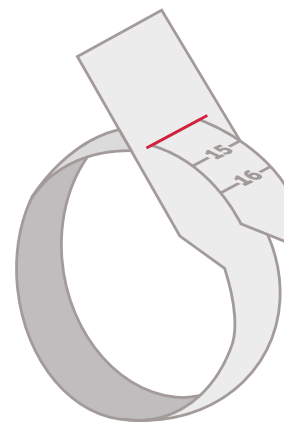
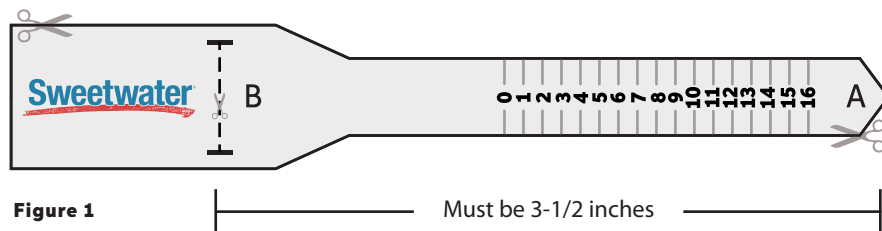




CHOOSING THE RIGHT SIZE GUITAR SLIDE



1. Print this page at 100%.
2. Cut out the Sweetwater Guitar Ring Sizer (fig. 1).
3. Insert "A" through slot "B" (fig. 2).
4. Put Ring Sizer on your finger and pull the tab until it fits comfortably (fig. 3).
5. Read size from scale.
6. Convert ring size to slide size using this chart. →

Ring Size

Slide Size

4-7.5

Small

8-10.5

Medium

11-13.5

Large

14-16

Extra Large

