

**[SFT-1] Basic functionalities of the Twitter social media platform**

Created: 03/May/24 11:42 AM - Updated: 19/May/24 9:16 PM

|                            |                  |                  |            |
|----------------------------|------------------|------------------|------------|
| <b>Status:</b>             | Backlog          |                  |            |
| <b>Project:</b>            | ST4_Florin Tugui |                  |            |
| <b>Component/s:</b>        | None             |                  |            |
| <b>Fix Version/s:</b>      | v1.0             |                  |            |
| <b>Type:</b>               | Epic             | <b>Priority:</b> | Medium     |
| <b>Reporter:</b>           | IT Factory       | <b>Assignee:</b> | Unassigned |
| <b>Resolution:</b>         | Unresolved       | <b>Votes:</b>    | 0          |
| <b>Labels:</b>             | None             |                  |            |
| <b>Original Estimate:</b>  | Not Specified    |                  |            |
| <b>Remaining Estimate:</b> | Not Specified    |                  |            |
| <b>Time Spent:</b>         | Not Specified    |                  |            |

**Description**

**Twitter** is a free social media platform that allows users to send and read short messages (up to 280 characters) called "tweets." Registered users can post, like and repost a tweet posted by another person (retweet), and unregistered users can only read those that are publicly available.

In order to benefit from all the features listed below, the user must create an account and use the application as an authenticated user.

1. Authentication
2. Create and manage posts
3. Comments
4. Socializing through short messages with other users
5. Search and filter posts
6. Upload video and photo content
7. Notifications



## [SFT-2] Create user account

Created: 03/May/24 11:51 AM - Updated: 02/Jun/24 6:02 PM

|                       |   |
|-----------------------|---|
| <b>Status:</b>        | Backlog   |
| <b>Project:</b>       | ST4_Florin Tugui  |
| <b>Parent:</b>        | <a href="#">SFT-1</a> Basic functionalities of the Twitter social media platform (Epic) |
| <b>Component/s:</b>   | None  |
| <b>Fix Version/s:</b> | v1.0  |

|                            |               |                  |            |
|----------------------------|---------------|------------------|------------|
| <b>Type:</b>               | Story         | <b>Priority:</b> | Medium     |
| <b>Reporter:</b>           | IT Factory    | <b>Assignee:</b> | Unassigned |
| <b>Resolution:</b>         | Unresolved    | <b>Votes:</b>    | 0          |
| <b>Labels:</b>             | None          |                  |            |
| <b>Original Estimate:</b>  | Not Specified |                  |            |
| <b>Remaining Estimate:</b> | Not Specified |                  |            |
| <b>Time Spent:</b>         | Not Specified |                  |            |

### Description

If you want to receive the latest updates on any topic, you need to create an account on Twitter. For this, you only need an email address or phone number.

- Test User Registration Feature: - Verifying that users can successfully create new accounts using valid email addresses or phone numbers and passwords compliant with security requirements.
- Test User Authentication: - Confirmation that registered users can access accounts using the correct email addresses and passwords.

### Links

#### Relates

|                   |                        |  |         |
|-------------------|------------------------|--|---------|
| <i>relates to</i> | <a href="#">SFT-8</a>  | Accessing the registration page                    | Backlog |
| <i>relates to</i> | <a href="#">SFT-9</a>  | Filling in the necessary information               | Backlog |
| <i>relates to</i> | <a href="#">SFT-10</a> | Account creation confirmation                      | Backlog |
| <i>relates to</i> | <a href="#">SFT-17</a> | Change your Twitter profile from public to private | Backlog |
| <i>relates to</i> | <a href="#">SFT-18</a> | Change personal data                               | Backlog |
| <i>relates to</i> | <a href="#">SFT-38</a> | Verify in we can login in the Twitter account      | Backlog |
| <i>relates to</i> | <a href="#">SFT-47</a> | Verify if we can change personal data              | Backlog |



## [SFT-3] Create and manage posts

Created: 03/May/24 12:20 PM - Updated: 02/Jun/24 10:23 PM

|                       |   |
|-----------------------|---|
| <b>Status:</b>        | Backlog   |
| <b>Project:</b>       | ST4_Florin Tugui  |
| <b>Parent:</b>        | <a href="#">SFT-1</a> Basic functionalities of the Twitter social media platform (Epic) |
| <b>Component/s:</b>   | None  |
| <b>Fix Version/s:</b> | v1.0  |

|                            |               |                  |            |
|----------------------------|---------------|------------------|------------|
| <b>Type:</b>               | Story         | <b>Priority:</b> | Medium     |
| <b>Reporter:</b>           | IT Factory    | <b>Assignee:</b> | Unassigned |
| <b>Resolution:</b>         | Unresolved    | <b>Votes:</b>    | 0          |
| <b>Labels:</b>             | None          |                  |            |
| <b>Original Estimate:</b>  | Not Specified |                  |            |
| <b>Remaining Estimate:</b> | Not Specified |                  |            |
| <b>Time Spent:</b>         | Not Specified |                  |            |

### Description

Users can create and manage their posts in their user account

- Test new post creation:
  - Verify that users can create new posts that may include the title, content, images, or associated links.
- Test editing and deleting existing posts:
  - Confirmation that users can edit or delete posts in their user account.

### Links

#### Relates

|                   |                        |   |         |
|-------------------|------------------------|---|---------|
| <i>relates to</i> | <a href="#">SFT-11</a> | Verify posts                              | Backlog |
| <i>relates to</i> | <a href="#">SFT-12</a> | Verify video posts                        | Backlog |
| <i>relates to</i> | <a href="#">SFT-14</a> | Delete a post                             | Backlog |
| <i>relates to</i> | <a href="#">SFT-16</a> | Add a comment                             | Backlog |
| <i>relates to</i> | <a href="#">SFT-39</a> | Verify if we can add a new Tweet          | Backlog |
| <i>relates to</i> | <a href="#">SFT-42</a> | Verify if we can delete a post            | Backlog |
| <i>relates to</i> | <a href="#">SFT-50</a> | Verify if we can add a comment to a Tweet | Backlog |



## [SFT-4] Socializing through short messages with other users

Created: 03/May/24 12:35 PM - Updated: 19/May/24 9:27 PM

|                       |   |
|-----------------------|---|
| <b>Status:</b>        | Backlog   |
| <b>Project:</b>       | ST4_Florin Tugui  |
| <b>Parent:</b>        | <a href="#">SFT-1</a> Basic functionalities of the Twitter social media platform (Epic) |
| <b>Component/s:</b>   | None  |
| <b>Fix Version/s:</b> | v1.0  |

|                            |               |                  |            |
|----------------------------|---------------|------------------|------------|
| <b>Type:</b>               | Story         | <b>Priority:</b> | Medium     |
| <b>Reporter:</b>           | IT Factory    | <b>Assignee:</b> | Unassigned |
| <b>Resolution:</b>         | Unresolved    | <b>Votes:</b>    | 0          |
| <b>Labels:</b>             | None          |                  |            |
| <b>Original Estimate:</b>  | Not Specified |                  |            |
| <b>Remaining Estimate:</b> | Not Specified |                  |            |
| <b>Time Spent:</b>         | Not Specified |                  |            |

### Description

After creating the user account, **Twitter's** platform allows users to send and receive short messages (up to 280 characters) called "tweets".

### Links

#### Relates

*relates to* [SFT-20](#) We check the sending of messages Backlog

**[SFT-5] Search and filter posts**

Created: 03/May/24 12:45 PM - Updated: 19/May/24 9:29 PM

|                       |   |
|-----------------------|---|
| <b>Status:</b>        | Backlog   |
| <b>Project:</b>       | ST4_Florin Tugui  |
| <b>Parent:</b>        | <a href="#">SFT-1</a> Basic functionalities of the Twitter social media platform (Epic) |
| <b>Component/s:</b>   | None  |
| <b>Fix Version/s:</b> | v1.0  |

|                            |               |                  |            |
|----------------------------|---------------|------------------|------------|
| <b>Type:</b>               | Story         | <b>Priority:</b> | Medium     |
| <b>Reporter:</b>           | IT Factory    | <b>Assignee:</b> | Unassigned |
| <b>Resolution:</b>         | Unresolved    | <b>Votes:</b>    | 0          |
| <b>Labels:</b>             | None          |                  |            |
| <b>Original Estimate:</b>  | Not Specified |                  |            |
| <b>Remaining Estimate:</b> | Not Specified |                  |            |
| <b>Time Spent:</b>         | Not Specified |                  |            |

**Description**

Twitter has effective search features to help users find anything on the platform. Although tweeters post numerous media content, you can find any video with the help of a video search on **Twitter**. It doesn't matter how long ago a user posted a video, you can find it on the platform, provided it is still live. You just need to remember a few details about the video.

**Links****Relates**

*relates to* [SFT-15](#) Checking comments Backlog



## [SFT-6] Upload video and photo content

Created: 03/May/24 12:56 PM - Updated: 02/Jun/24 10:00 PM

|                       |   |
|-----------------------|---|
| <b>Status:</b>        | Backlog   |
| <b>Project:</b>       | ST4_Florin Tugui  |
| <b>Parent:</b>        | <a href="#">SFT-1</a> Basic functionalities of the Twitter social media platform (Epic) |
| <b>Component/s:</b>   | None  |
| <b>Fix Version/s:</b> | v1.0  |

|                            |               |                  |            |
|----------------------------|---------------|------------------|------------|
| <b>Type:</b>               | Story         | <b>Priority:</b> | Medium     |
| <b>Reporter:</b>           | IT Factory    | <b>Assignee:</b> | Unassigned |
| <b>Resolution:</b>         | Unresolved    | <b>Votes:</b>    | 0          |
| <b>Labels:</b>             | None          |                  |            |
| <b>Original Estimate:</b>  | Not Specified |                  |            |
| <b>Remaining Estimate:</b> | Not Specified |                  |            |
| <b>Time Spent:</b>         | Not Specified |                  |            |

### Description

Users can post **Twitter** videos to their account by uploading them directly from their device. Your video must also be supported in size and format. **Twitter Premium** subscribers can post videos that are less than 3 hours long and have a maximum size of 8GB. In contrast, non-premium subscribers cannot post videos longer than 140 seconds and longer than 512MB.

### Links

#### Relates

|                   |                        |   |         |
|-------------------|------------------------|---|---------|
| <i>relates to</i> | <a href="#">SFT-13</a> | Create a new post (photo/video)           | Backlog |
| <i>relates to</i> | <a href="#">SFT-19</a> | Add a location to a post                  | Backlog |
| <i>relates to</i> | <a href="#">SFT-48</a> | Verify if we can add a location to a post | Backlog |



## [SFT-7] Notifications

Created: 03/May/24 1:03 PM - Updated: 02/Jun/24 5:06 PM

|                       |   |
|-----------------------|---|
| <b>Status:</b>        | Backlog   |
| <b>Project:</b>       | ST4_Florin Tugui  |
| <b>Parent:</b>        | <a href="#">SFT-1</a> Basic functionalities of the Twitter social media platform (Epic) |
| <b>Component/s:</b>   | None  |
| <b>Fix Version/s:</b> | v1.0  |

|                            |               |                  |            |
|----------------------------|---------------|------------------|------------|
| <b>Type:</b>               | Story         | <b>Priority:</b> | Medium     |
| <b>Reporter:</b>           | IT Factory    | <b>Assignee:</b> | Unassigned |
| <b>Resolution:</b>         | Unresolved    | <b>Votes:</b>    | 0          |
| <b>Labels:</b>             | None          |                  |            |
| <b>Original Estimate:</b>  | Not Specified |                  |            |
| <b>Remaining Estimate:</b> | Not Specified |                  |            |
| <b>Time Spent:</b>         | Not Specified |                  |            |

### Description

Allowing users to receive alerts, your Notifications timeline shows you which of your posts have been liked, plus your most recent retweets (of your posts), posts directed to you (replies and mentions), and new followers.

### Links

#### Relates

|                   |                        |   |         |
|-------------------|------------------------|---|---------|
| <i>relates to</i> | <a href="#">SFT-40</a> | Verify if we receive notifications                                    | Backlog |
| <i>relates to</i> | <a href="#">SFT-41</a> | The message box is empty, no messages can be found in the message box | Backlog |

**[SFT-8] Accessing the registration page**

Created: 03/May/24 1:31 PM - Updated: 19/May/24 9:32 PM

|                       |                  |
|-----------------------|------------------|
| <b>Status:</b>        | Backlog          |
| <b>Project:</b>       | ST4_Florin Tugui |
| <b>Component/s:</b>   | None             |
| <b>Fix Version/s:</b> | v1.0             |

|                            |               |                  |            |
|----------------------------|---------------|------------------|------------|
| <b>Type:</b>               | Task          | <b>Priority:</b> | Medium     |
| <b>Reporter:</b>           | IT Factory    | <b>Assignee:</b> | Unassigned |
| <b>Resolution:</b>         | Unresolved    | <b>Votes:</b>    | 0          |
| <b>Labels:</b>             | None          |                  |            |
| <b>Original Estimate:</b>  | Not Specified |                  |            |
| <b>Remaining Estimate:</b> | Not Specified |                  |            |
| <b>Time Spent:</b>         | Not Specified |                  |            |

| Description  |
|--|
| Visit the <b>Twitter</b> website in your browser. web. |

| Links   |
|---|
| <b>Relates</b>  |
| <i>relates to</i> <a href="#">SFT-2</a> Create user account Backlog |



**[SFT-9] Filling in the necessary information**

Created: 03/May/24 1:39 PM - Updated: 19/May/24 9:34 PM

|                       |                  |
|-----------------------|------------------|
| <b>Status:</b>        | Backlog          |
| <b>Project:</b>       | ST4_Florin Tugui |
| <b>Component/s:</b>   | None             |
| <b>Fix Version/s:</b> | v1.0             |

|                            |               |                  |            |
|----------------------------|---------------|------------------|------------|
| <b>Type:</b>               | Task          | <b>Priority:</b> | Medium     |
| <b>Reporter:</b>           | IT Factory    | <b>Assignee:</b> | Unassigned |
| <b>Resolution:</b>         | Unresolved    | <b>Votes:</b>    | 0          |
| <b>Labels:</b>             | None          |                  |            |
| <b>Original Estimate:</b>  | Not Specified |                  |            |
| <b>Remaining Estimate:</b> | Not Specified |                  |            |
| <b>Time Spent:</b>         | Not Specified |                  |            |

**Description**

Visit the Twitter website in your browser. web.

Click on the "Create Account" button.

Enter a valid phone number or email address and a password compliant with security requirements.

**Links****Relates**

*relates to* [SFT-2](#) Create user account Backlog

**[SFT-10] Account creation confirmation**

Created: 03/May/24 1:45 PM - Updated: 19/May/24 9:35 PM

|                       |                  |
|-----------------------|------------------|
| <b>Status:</b>        | Backlog          |
| <b>Project:</b>       | ST4_Florin Tugui |
| <b>Component/s:</b>   | None             |
| <b>Fix Version/s:</b> | v1.0             |

|                            |               |                  |            |
|----------------------------|---------------|------------------|------------|
| <b>Type:</b>               | Task          | <b>Priority:</b> | Medium     |
| <b>Reporter:</b>           | IT Factory    | <b>Assignee:</b> | Unassigned |
| <b>Resolution:</b>         | Unresolved    | <b>Votes:</b>    | 0          |
| <b>Labels:</b>             | None          |                  |            |
| <b>Original Estimate:</b>  | Not Specified |                  |            |
| <b>Remaining Estimate:</b> | Not Specified |                  |            |
| <b>Time Spent:</b>         | Not Specified |                  |            |

**Description**

After the account has been successfully created, we will receive on the email address a link for confirmation. We click on the respective link to confirm the created account.

**Links****Relates**

*relates to* [SFT-2](#) Create user account Backlog

**[SFT-11] Verify posts**

Created: 03/May/24 4:00 PM - Updated: 19/May/24 9:36 PM

|                       |                  |
|-----------------------|------------------|
| <b>Status:</b>        | Backlog          |
| <b>Project:</b>       | ST4_Florin Tugui |
| <b>Component/s:</b>   | None             |
| <b>Fix Version/s:</b> | v1.0             |

|                            |               |                  |            |
|----------------------------|---------------|------------------|------------|
| <b>Type:</b>               | Task          | <b>Priority:</b> | Medium     |
| <b>Reporter:</b>           | IT Factory    | <b>Assignee:</b> | Unassigned |
| <b>Resolution:</b>         | Unresolved    | <b>Votes:</b>    | 0          |
| <b>Labels:</b>             | None          |                  |            |
| <b>Original Estimate:</b>  | Not Specified |                  |            |
| <b>Remaining Estimate:</b> | Not Specified |                  |            |
| <b>Time Spent:</b>         | Not Specified |                  |            |

**Description**

We check that post comments are displayed correctly.

We access posts and check that their content is displayed correctly, the image attached and the text of the post.

**Links****Relates**

|                   |                       |                         |         |
|-------------------|-----------------------|-------------------------|---------|
| <i>relates to</i> | <a href="#">SFT-3</a> | Create and manage posts | Backlog |
|-------------------|-----------------------|-------------------------|---------|

**[SFT-12] Verify video posts**

Created: 03/May/24 4:05 PM - Updated: 19/May/24 9:37 PM

|                       |                  |
|-----------------------|------------------|
| <b>Status:</b>        | Backlog          |
| <b>Project:</b>       | ST4_Florin Tugui |
| <b>Component/s:</b>   | None             |
| <b>Fix Version/s:</b> | v1.0             |

|                            |               |                  |            |
|----------------------------|---------------|------------------|------------|
| <b>Type:</b>               | Task          | <b>Priority:</b> | Medium     |
| <b>Reporter:</b>           | IT Factory    | <b>Assignee:</b> | Unassigned |
| <b>Resolution:</b>         | Unresolved    | <b>Votes:</b>    | 0          |
| <b>Labels:</b>             | None          |                  |            |
| <b>Original Estimate:</b>  | Not Specified |                  |            |
| <b>Remaining Estimate:</b> | Not Specified |                  |            |
| <b>Time Spent:</b>         | Not Specified |                  |            |

| Description   |
|---|
| We access posts that have video content and check if they are displayed correctly and if they can also be viewed. |

| Links   |
|---|
| <b>Relates</b>  |
| <i>relates to</i> <a href="#">SFT-3</a> Create and manage posts Backlog |

**[SFT-13] Create a new post (photo/video)**

Created: 03/May/24 4:10 PM - Updated: 19/May/24 9:39 PM

|                       |                  |
|-----------------------|------------------|
| <b>Status:</b>        | Backlog          |
| <b>Project:</b>       | ST4_Florin Tugui |
| <b>Component/s:</b>   | None             |
| <b>Fix Version/s:</b> | v1.0             |

|                            |               |                  |            |
|----------------------------|---------------|------------------|------------|
| <b>Type:</b>               | Task          | <b>Priority:</b> | Medium     |
| <b>Reporter:</b>           | IT Factory    | <b>Assignee:</b> | Unassigned |
| <b>Resolution:</b>         | Unresolved    | <b>Votes:</b>    | 0          |
| <b>Labels:</b>             | None          |                  |            |
| <b>Original Estimate:</b>  | Not Specified |                  |            |
| <b>Remaining Estimate:</b> | Not Specified |                  |            |
| <b>Time Spent:</b>         | Not Specified |                  |            |

**Description**

1. Tap the new tweet composer icon at the bottom left of your home timeline.
2. On the new tweet page, tap the camera icon above the options at the bottom.
3. The camera will open to "Capture". Navigate to "Video" and record the video.
4. You can then add a copy of the post or location to your video.
5. Click "Post" after editing to share the recorded video to the timeline

**Links****Relates**

*relates to* [SFT-6](#) Upload video and photo content Backlog



## [SFT-14] Delete a post

Created: 03/May/24 4:22 PM - Updated: 19/May/24 9:41 PM

|                            |                  |                  |            |
|----------------------------|------------------|------------------|------------|
| <b>Status:</b>             | Backlog          |                  |            |
| <b>Project:</b>            | ST4_Florin Tugui |                  |            |
| <b>Component/s:</b>        | None             |                  |            |
| <b>Fix Version/s:</b>      | v1.0             |                  |            |
| <b>Type:</b>               | Task             | <b>Priority:</b> | Medium     |
| <b>Reporter:</b>           | IT Factory       | <b>Assignee:</b> | Unassigned |
| <b>Resolution:</b>         | Unresolved       | <b>Votes:</b>    | 0          |
| <b>Labels:</b>             | None             |                  |            |
| <b>Original Estimate:</b>  | Not Specified    |                  |            |
| <b>Remaining Estimate:</b> | Not Specified    |                  |            |
| <b>Time Spent:</b>         | Not Specified    |                  |            |

### Description

The five steps below show how to delete a **Twitter** post:

1. Tap your **Twitter** profile avatar in the upper left corner of the homepage to open the navigation menu.
2. From this menu, click on "**Profile**" to open your profile page.
3. Your profile page opens with "**Tweets**" below your profile details. Navigate the tab to find the tweet you want to delete.
4. Once found, tap on the overflow icon in the upper right corner of the tweet to open a submenu.
5. Choose "Delete post" from the menu and tap "**Delete**" in the next dialog window to confirm the action.

### Links

#### Relates

*relates to*

[SFT-3](#)

Create and manage posts

Backlog

**[SFT-15] Checking comments**

Created: 03/May/24 4:26 PM - Updated: 19/May/24 9:42 PM

|                       |                  |
|-----------------------|------------------|
| <b>Status:</b>        | Backlog          |
| <b>Project:</b>       | ST4_Florin Tugui |
| <b>Component/s:</b>   | None             |
| <b>Fix Version/s:</b> | v1.0             |

|                            |               |                  |            |
|----------------------------|---------------|------------------|------------|
| <b>Type:</b>               | Task          | <b>Priority:</b> | Medium     |
| <b>Reporter:</b>           | IT Factory    | <b>Assignee:</b> | Unassigned |
| <b>Resolution:</b>         | Unresolved    | <b>Votes:</b>    | 0          |
| <b>Labels:</b>             | None          |                  |            |
| <b>Original Estimate:</b>  | Not Specified |                  |            |
| <b>Remaining Estimate:</b> | Not Specified |                  |            |
| <b>Time Spent:</b>         | Not Specified |                  |            |

**Description**

We go to a comment post and check if we can delete or modify those comments.

**Links****Relates**

*relates to* [SFT-5](#) Search and filter posts Backlog

**[SFT-16] Add a comment**

Created: 03/May/24 4:28 PM - Updated: 19/May/24 9:43 PM

|                       |                  |
|-----------------------|------------------|
| <b>Status:</b>        | Backlog          |
| <b>Project:</b>       | ST4_Florin Tugui |
| <b>Component/s:</b>   | None             |
| <b>Fix Version/s:</b> | v1.0             |

|                            |               |                  |            |
|----------------------------|---------------|------------------|------------|
| <b>Type:</b>               | Task          | <b>Priority:</b> | Medium     |
| <b>Reporter:</b>           | IT Factory    | <b>Assignee:</b> | Unassigned |
| <b>Resolution:</b>         | Unresolved    | <b>Votes:</b>    | 0          |
| <b>Labels:</b>             | None          |                  |            |
| <b>Original Estimate:</b>  | Not Specified |                  |            |
| <b>Remaining Estimate:</b> | Not Specified |                  |            |
| <b>Time Spent:</b>         | Not Specified |                  |            |

**Description**

We go to a post and check if we can add a new comment.

**Links****Relates**

*relates to* [SFT-3](#) Create and manage posts Backlog





## [SFT-17] Change your Twitter profile from public to private

Created: 03/May/24 4:38 PM - Updated: 19/May/24 9:45 PM

|                       |                  |
|-----------------------|------------------|
| <b>Status:</b>        | Backlog          |
| <b>Project:</b>       | ST4_Florin Tugui |
| <b>Component/s:</b>   | None             |
| <b>Fix Version/s:</b> | v1.0             |

|                            |               |                  |            |
|----------------------------|---------------|------------------|------------|
| <b>Type:</b>               | Task          | <b>Priority:</b> | Medium     |
| <b>Reporter:</b>           | IT Factory    | <b>Assignee:</b> | Unassigned |
| <b>Resolution:</b>         | Unresolved    | <b>Votes:</b>    | 0          |
| <b>Labels:</b>             | None          |                  |            |
| <b>Original Estimate:</b>  | Not Specified |                  |            |
| <b>Remaining Estimate:</b> | Not Specified |                  |            |
| <b>Time Spent:</b>         | Not Specified |                  |            |

### Description

We open the **Settings Menu** and then select to change the **Twitter** profile from public to private.

### Links

#### Relates

*relates to* [SFT-2](#) Create user account Backlog

**[SFT-18] Change personal data**

Created: 03/May/24 4:42 PM - Updated: 19/May/24 9:45 PM

|                       |                  |
|-----------------------|------------------|
| <b>Status:</b>        | Backlog          |
| <b>Project:</b>       | ST4_Florin Tugui |
| <b>Component/s:</b>   | None             |
| <b>Fix Version/s:</b> | v1.0             |

|                            |               |                  |            |
|----------------------------|---------------|------------------|------------|
| <b>Type:</b>               | Task          | <b>Priority:</b> | Medium     |
| <b>Reporter:</b>           | IT Factory    | <b>Assignee:</b> | Unassigned |
| <b>Resolution:</b>         | Unresolved    | <b>Votes:</b>    | 0          |
| <b>Labels:</b>             | None          |                  |            |
| <b>Original Estimate:</b>  | Not Specified |                  |            |
| <b>Remaining Estimate:</b> | Not Specified |                  |            |
| <b>Time Spent:</b>         | Not Specified |                  |            |

**Description**

From the user's profile, we select the Settings button , then select edit personal data.

**Links****Relates**

*relates to* [SFT-2](#) Create user account Backlog

**[SFT-19] Add a location to a post**

Created: 03/May/24 4:48 PM - Updated: 19/May/24 9:46 PM

|                       |                  |
|-----------------------|------------------|
| <b>Status:</b>        | Backlog          |
| <b>Project:</b>       | ST4_Florin Tugui |
| <b>Component/s:</b>   | None             |
| <b>Fix Version/s:</b> | v1.0             |

|                            |               |                  |            |
|----------------------------|---------------|------------------|------------|
| <b>Type:</b>               | Task          | <b>Priority:</b> | Medium     |
| <b>Reporter:</b>           | IT Factory    | <b>Assignee:</b> | Unassigned |
| <b>Resolution:</b>         | Unresolved    | <b>Votes:</b>    | 0          |
| <b>Labels:</b>             | None          |                  |            |
| <b>Original Estimate:</b>  | Not Specified |                  |            |
| <b>Remaining Estimate:</b> | Not Specified |                  |            |
| <b>Time Spent:</b>         | Not Specified |                  |            |

**Description**

From the user's profile we select a new post and check if we can add a location to this post.

**Links****Relates**

*relates to* [SFT-6](#) Upload video and photo content Backlog

**[SFT-20] We check the sending of messages**

Created: 03/May/24 4:52 PM - Updated: 19/May/24 9:47 PM

|                       |                  |
|-----------------------|------------------|
| <b>Status:</b>        | Backlog          |
| <b>Project:</b>       | ST4_Florin Tugui |
| <b>Component/s:</b>   | None             |
| <b>Fix Version/s:</b> | v1.0             |

|                            |               |                  |            |
|----------------------------|---------------|------------------|------------|
| <b>Type:</b>               | Task          | <b>Priority:</b> | Medium     |
| <b>Reporter:</b>           | IT Factory    | <b>Assignee:</b> | Unassigned |
| <b>Resolution:</b>         | Unresolved    | <b>Votes:</b>    | 0          |
| <b>Labels:</b>             | None          |                  |            |
| <b>Original Estimate:</b>  | Not Specified |                  |            |
| <b>Remaining Estimate:</b> | Not Specified |                  |            |
| <b>Time Spent:</b>         | Not Specified |                  |            |

|   |
|---|
| <b>Description</b>  |
| We check how many characters the message section allows, the accepted number being 280. |

|   |
|---|
| <b>Links</b>  |
| <b>Relates</b>  |
| <i>relates to</i> <a href="#">SFT-4</a> Socializing through short messages with other users Backlog |



## [SFT-21] Verify if we can create a new Twitter account

Created: 07/May/24 8:56 AM - Updated: 02/Jun/24 5:18 PM

|                       |                  |
|-----------------------|------------------|
| <b>Status:</b>        | Backlog          |
| <b>Project:</b>       | ST4_Florin Tugui |
| <b>Component/s:</b>   | None             |
| <b>Fix Version/s:</b> | None             |

|                            |               |                  |            |
|----------------------------|---------------|------------------|------------|
| <b>Type:</b>               | Test          | <b>Priority:</b> | Medium     |
| <b>Reporter:</b>           | IT Factory    | <b>Assignee:</b> | Unassigned |
| <b>Resolution:</b>         | Unresolved    | <b>Votes:</b>    | 0          |
| <b>Labels:</b>             | None          |                  |            |
| <b>Original Estimate:</b>  | Not Specified |                  |            |
| <b>Remaining Estimate:</b> | Not Specified |                  |            |
| <b>Time Spent:</b>         | Not Specified |                  |            |

### Description

Preconditions:

- Connect your device to the Internet.
- We click on the "<http://www.twitter.com/signup>" link in any browser on the desktop.

| Test Step   | Test Data | Expected Result                                   |
|---|-----------|---|
| 1. We open the "www.twitter.com/signup" link in any browser on the desktop.   |           |   |
| 2. We choose the method we want to use to create an account. Three options are available: Sign up with Google, Sign up with Apple, and Create account.                                |           |   |
| 3. If we choose Create an account, we will need to provide the following information: Name Phone number or email address Date of birth A valid password from a security point of view |           | A new Twitter account it's a successfully created |

| Version | Test Cycle          | Status  | Defects | Executed By | Executed On       |
|---------|---------------------|---------|---------|-------------|-------------------|
| v1.0    | Create user account | PASS    |         | IT Factory  | 26/May/24 8:27 PM |
|         |                     | 1. PASS |         |             | 26/May/24 8:26 PM |
|         |                     | 2. PASS |         |             | 26/May/24 8:26 PM |
|         |                     | 3. PASS |         |             | 26/May/24 8:26 PM |



## [SFT-22] Verify if we can set up a second Twitter account

Created: 07/May/24 9:16 AM - Updated: 02/Jun/24 5:18 PM

**Status:** Backlog  
**Project:** ST4\_Florin Tugui  
**Component/s:** None  
**Fix Version/s:** None

**Type:** Test  
**Reporter:** IT Factory  
**Resolution:** Unresolved  
**Labels:** None  
**Original Estimate:** Not Specified  
**Remaining Estimate:** Not Specified  
**Time Spent:** Not Specified

**Priority:** Medium  
**Assignee:** Unassigned  
**Votes:** 0

### Description

Preconditions:

- Connect your device to the Internet
- We click on the "<http://www.twitter.com/signup>" link in any browser on the desktop.
- **Twitter** main account created

| Test Step  | Test Data | Expected Result                                      |
|--|-----------|--|
| 1. We open the official Twitter website.   |           |  |
| 2. We touch on the icon with the profile picture located in the upper left.              |           |  |
| 3. In the sidebar, we select the icon with the symbol " + " next to the profile picture. |           | A second Twitter account it's a successfully created |

| Version | Test Cycle          | Status  | Defects | Executed By | Executed On       |
|---------|---------------------|---------|---------|-------------|-------------------|
| v1.0    | Create user account | PASS    |         | IT Factory  | 26/May/24 8:39 PM |
|         |                     | 1. PASS |         |             | 26/May/24 8:39 PM |
|         |                     | 2. PASS |         |             | 26/May/24 8:39 PM |
|         |                     | 3. PASS |         |             | 26/May/24 8:39 PM |

**[SFT-23] My Account menu Basic functionalities**

Created: 19/May/24 10:19 PM - Updated: 20/May/24 9:33 PM

|                       |                  |
|-----------------------|------------------|
| <b>Status:</b>        | Backlog          |
| <b>Project:</b>       | ST4_Florin Tugui |
| <b>Component/s:</b>   | None             |
| <b>Fix Version/s:</b> | V2.0             |

|                            |               |                  |            |
|----------------------------|---------------|------------------|------------|
| <b>Type:</b>               | Epic          | <b>Priority:</b> | Medium     |
| <b>Reporter:</b>           | IT Factory    | <b>Assignee:</b> | Unassigned |
| <b>Resolution:</b>         | Unresolved    | <b>Votes:</b>    | 0          |
| <b>Labels:</b>             | None          |                  |            |
| <b>Original Estimate:</b>  | Not Specified |                  |            |
| <b>Remaining Estimate:</b> | Not Specified |                  |            |
| <b>Time Spent:</b>         | Not Specified |                  |            |

**Description**

eBay is one of the most popular ways to buy and sell goods and services on the internet. It's a website where individuals and businesses can buy or sell new or second-hand items, from books and clothes to cars and holidays.

**[SFT-24] Create user account**

Created: 19/May/24 10:31 PM - Updated: 02/Jun/24 10:42 PM

|                       |   |
|-----------------------|---|
| <b>Status:</b>        | Backlog   |
| <b>Project:</b>       | ST4_Florin Tugui  |
| <b>Parent:</b>        | <a href="#">SFT-23</a> My Account menu Basic functionalities (Epic) |
| <b>Component/s:</b>   | None  |
| <b>Fix Version/s:</b> | V2.0  |

|                            |               |                  |            |
|----------------------------|---------------|------------------|------------|
| <b>Type:</b>               | Story         | <b>Priority:</b> | Medium     |
| <b>Reporter:</b>           | IT Factory    | <b>Assignee:</b> | Unassigned |
| <b>Resolution:</b>         | Unresolved    | <b>Votes:</b>    | 0          |
| <b>Labels:</b>             | None          |                  |            |
| <b>Original Estimate:</b>  | Not Specified |                  |            |
| <b>Remaining Estimate:</b> | Not Specified |                  |            |
| <b>Time Spent:</b>         | Not Specified |                  |            |

**Description**

To create an **eBay** account, all you need is an email address. Once your account is set up, you can buy, sell, and enjoy all the benefits of being an eBay member.

**Links****Relates**

*relates to* [SFT-52](#) Verify if we can Login in Ebay account Backlog



**[SFT-25] Create sellers account**

Created: 19/May/24 10:39 PM - Updated: 19/May/24 10:39 PM

|                       |   |
|-----------------------|---|
| <b>Status:</b>        | Backlog   |
| <b>Project:</b>       | ST4_Florin Tugui  |
| <b>Parent:</b>        | <a href="#">SFT-23</a> My Account menu Basic functionalities (Epic) |
| <b>Component/s:</b>   | None  |
| <b>Fix Version/s:</b> | V2.0  |

|                            |               |                  |            |
|----------------------------|---------------|------------------|------------|
| <b>Type:</b>               | Story         | <b>Priority:</b> | Medium     |
| <b>Reporter:</b>           | IT Factory    | <b>Assignee:</b> | Unassigned |
| <b>Resolution:</b>         | Unresolved    | <b>Votes:</b>    | 0          |
| <b>Labels:</b>             | None          |                  |            |
| <b>Original Estimate:</b>  | Not Specified |                  |            |
| <b>Remaining Estimate:</b> | Not Specified |                  |            |
| <b>Time Spent:</b>         | Not Specified |                  |            |

**Description**

To create an **eBay Seller** account, all you need is an email address. Once your account is set up, you can buy, sell, and enjoy all the benefits of being an eBay member.



## [SFT-26] Manage Ads

Created: 19/May/24 10:48 PM - Updated: 02/Jun/24 5:38 PM

|                       |   |
|-----------------------|---|
| <b>Status:</b>        | Backlog   |
| <b>Project:</b>       | ST4_Florin Tugui  |
| <b>Parent:</b>        | <a href="#">SFT-23</a> My Account menu Basic functionalities (Epic) |
| <b>Component/s:</b>   | None  |
| <b>Fix Version/s:</b> | V2.0  |

|                            |               |                  |            |
|----------------------------|---------------|------------------|------------|
| <b>Type:</b>               | Story         | <b>Priority:</b> | Medium     |
| <b>Reporter:</b>           | IT Factory    | <b>Assignee:</b> | Unassigned |
| <b>Resolution:</b>         | Unresolved    | <b>Votes:</b>    | 0          |
| <b>Labels:</b>             | None          |                  |            |
| <b>Original Estimate:</b>  | Not Specified |                  |            |
| <b>Remaining Estimate:</b> | Not Specified |                  |            |
| <b>Time Spent:</b>         | Not Specified |                  |            |

### Description

In the Ads menu in your Account, you can manage a user's ads, and there are several possibilities:

- Add a new ad
- Add a new listing
- Edit an ad
- Deactivating an ad
- Reactivate an ad
- Delete an ad

### Links

#### Relates

|                   |                        |                               |         |
|-------------------|------------------------|-------------------------------|---------|
| <i>relates to</i> | <a href="#">SFT-28</a> | Add a new ad                  | Backlog |
| <i>relates to</i> | <a href="#">SFT-29</a> | Add a new listing             | Backlog |
| <i>relates to</i> | <a href="#">SFT-30</a> | Edit an ad                    | Backlog |
| <i>relates to</i> | <a href="#">SFT-31</a> | Deactivating an ad            | Backlog |
| <i>relates to</i> | <a href="#">SFT-32</a> | Relist an ad                  | Backlog |
| <i>relates to</i> | <a href="#">SFT-33</a> | Delete an ad                  | Backlog |
| <i>relates to</i> | <a href="#">SFT-44</a> | Verify if we can Add a new ad | Backlog |
| <i>relates to</i> | <a href="#">SFT-45</a> | Verify if we can Relist an ad | Backlog |



## [SFT-27] Manage messages

Created: 19/May/24 10:52 PM - Updated: 02/Jun/24 10:32 PM

|                       |   |
|-----------------------|---|
| <b>Status:</b>        | Backlog   |
| <b>Project:</b>       | ST4_Florin Tugui  |
| <b>Parent:</b>        | <a href="#">SFT-23</a> My Account menu Basic functionalities (Epic) |
| <b>Component/s:</b>   | None  |
| <b>Fix Version/s:</b> | V2.0  |

|                            |               |                  |            |
|----------------------------|---------------|------------------|------------|
| <b>Type:</b>               | Story         | <b>Priority:</b> | Medium     |
| <b>Reporter:</b>           | IT Factory    | <b>Assignee:</b> | Unassigned |
| <b>Resolution:</b>         | Unresolved    | <b>Votes:</b>    | 0          |
| <b>Labels:</b>             | None          |                  |            |
| <b>Original Estimate:</b>  | Not Specified |                  |            |
| <b>Remaining Estimate:</b> | Not Specified |                  |            |
| <b>Time Spent:</b>         | Not Specified |                  |            |

### Description

In the Messages menu in your Account, you can manage messages, and there are several possibilities:

- View a message
- Reply to a message
- Delete a message

### Links

#### Relates

|                   |                        |                                     |         |
|-------------------|------------------------|-------------------------------------|---------|
| <i>relates to</i> | <a href="#">SFT-34</a> | View a message                      | Backlog |
| <i>relates to</i> | <a href="#">SFT-35</a> | Reply to a message                  | Backlog |
| <i>relates to</i> | <a href="#">SFT-51</a> | Verify if we can reply to a message | Backlog |

**[SFT-28] Add a new ad**

Created: 20/May/24 9:18 PM - Updated: 20/May/24 9:18 PM

|                       |   |
|-----------------------|---|
| <b>Status:</b>        | Backlog   |
| <b>Project:</b>       | ST4_Florin Tugui  |
| <b>Parent:</b>        | <a href="#">SFT-23</a> My Account menu Basic functionalities (Epic) |
| <b>Component/s:</b>   | None  |
| <b>Fix Version/s:</b> | V2.0  |

|                            |               |                  |            |
|----------------------------|---------------|------------------|------------|
| <b>Type:</b>               | Task          | <b>Priority:</b> | Medium     |
| <b>Reporter:</b>           | IT Factory    | <b>Assignee:</b> | Unassigned |
| <b>Resolution:</b>         | Unresolved    | <b>Votes:</b>    | 0          |
| <b>Labels:</b>             | None          |                  |            |
| <b>Original Estimate:</b>  | Not Specified |                  |            |
| <b>Remaining Estimate:</b> | Not Specified |                  |            |
| <b>Time Spent:</b>         | Not Specified |                  |            |

**Description**

Add a new ad by going to:

Your Ads Account

Post an ad

**Links****Relates***relates to* [SFT-26](#) Manage Ads Backlog



## [SFT-29] Add a new listing

Created: 20/May/24 9:21 PM - Updated: 20/May/24 9:42 PM

|                       |   |
|-----------------------|---|
| <b>Status:</b>        | Backlog   |
| <b>Project:</b>       | ST4_Florin Tugui  |
| <b>Parent:</b>        | <a href="#">SFT-23</a> My Account menu Basic functionalities (Epic) |
| <b>Component/s:</b>   | None  |
| <b>Fix Version/s:</b> | V2.0  |

|                            |               |                  |            |
|----------------------------|---------------|------------------|------------|
| <b>Type:</b>               | Task          | <b>Priority:</b> | Medium     |
| <b>Reporter:</b>           | IT Factory    | <b>Assignee:</b> | Unassigned |
| <b>Resolution:</b>         | Unresolved    | <b>Votes:</b>    | 0          |
| <b>Labels:</b>             | None          |                  |            |
| <b>Original Estimate:</b>  | Not Specified |                  |            |
| <b>Remaining Estimate:</b> | Not Specified |                  |            |
| <b>Time Spent:</b>         | Not Specified |                  |            |

### Description

1. Start creating a listing.
2. Tell eBay what you are selling.
3. Add photos and a video.
4. Provide titles and specify the category.
5. Add item specifics and variations.
6. Describe your item and specify the condition.
7. Choose the format and price your item.
8. Set up shipping details.

### Links

#### Relates

|                   |                        |                                    |         |
|-------------------|------------------------|------------------------------------|---------|
| <i>relates to</i> | <a href="#">SFT-36</a> | Verify if we can Add a new listing | Backlog |
| <i>relates to</i> | <a href="#">SFT-26</a> | Manage Ads                         | Backlog |

**[SFT-30] Edit an ad**

Created: 20/May/24 9:23 PM - Updated: 20/May/24 9:23 PM

|                       |   |
|-----------------------|---|
| <b>Status:</b>        | Backlog   |
| <b>Project:</b>       | ST4_Florin Tugui  |
| <b>Parent:</b>        | <a href="#">SFT-23</a> My Account menu Basic functionalities (Epic) |
| <b>Component/s:</b>   | None  |
| <b>Fix Version/s:</b> | V2.0  |

|                            |               |                  |            |
|----------------------------|---------------|------------------|------------|
| <b>Type:</b>               | Task          | <b>Priority:</b> | Medium     |
| <b>Reporter:</b>           | IT Factory    | <b>Assignee:</b> | Unassigned |
| <b>Resolution:</b>         | Unresolved    | <b>Votes:</b>    | 0          |
| <b>Labels:</b>             | None          |                  |            |
| <b>Original Estimate:</b>  | Not Specified |                  |            |
| <b>Remaining Estimate:</b> | Not Specified |                  |            |
| <b>Time Spent:</b>         | Not Specified |                  |            |

**Description**

**You can revise your listings any time in My eBay, here's how:**

1. In Selling Activity - opens in new window or tab, find the listing you'd like to revise.
2. Select Revise from More actions.
3. Make your changes, then select Revise it to save the updated listing.

**Links****Relates**

*relates to* [SFT-26](#) Manage Ads Backlog

**[SFT-31] Deactivating an ad**

Created: 20/May/24 9:25 PM - Updated: 20/May/24 9:25 PM

|                       |   |
|-----------------------|---|
| <b>Status:</b>        | Backlog   |
| <b>Project:</b>       | ST4_Florin Tugui  |
| <b>Parent:</b>        | <a href="#">SFT-23</a> My Account menu Basic functionalities (Epic) |
| <b>Component/s:</b>   | None  |
| <b>Fix Version/s:</b> | V2.0  |

|                            |               |                  |            |
|----------------------------|---------------|------------------|------------|
| <b>Type:</b>               | Task          | <b>Priority:</b> | Medium     |
| <b>Reporter:</b>           | IT Factory    | <b>Assignee:</b> | Unassigned |
| <b>Resolution:</b>         | Unresolved    | <b>Votes:</b>    | 0          |
| <b>Labels:</b>             | None          |                  |            |
| <b>Original Estimate:</b>  | Not Specified |                  |            |
| <b>Remaining Estimate:</b> | Not Specified |                  |            |
| <b>Time Spent:</b>         | Not Specified |                  |            |

**Description**

1. Go to Active in the Selling section.
2. Find the item, and from the dropdown menu, select End listing.

**Links****Relates**

*relates to* [SFT-26](#) Manage Ads Backlog

**[SFT-32] Relist an ad**

Created: 20/May/24 9:28 PM - Updated: 02/Jun/24 5:49 PM

|                       |   |
|-----------------------|---|
| <b>Status:</b>        | Backlog   |
| <b>Project:</b>       | ST4_Florin Tugui  |
| <b>Parent:</b>        | <a href="#">SFT-23</a> My Account menu Basic functionalities (Epic) |
| <b>Component/s:</b>   | None  |
| <b>Fix Version/s:</b> | V2.0  |

|                            |               |                  |            |
|----------------------------|---------------|------------------|------------|
| <b>Type:</b>               | Task          | <b>Priority:</b> | Medium     |
| <b>Reporter:</b>           | IT Factory    | <b>Assignee:</b> | Unassigned |
| <b>Resolution:</b>         | Unresolved    | <b>Votes:</b>    | 0          |
| <b>Labels:</b>             | None          |                  |            |
| <b>Original Estimate:</b>  | Not Specified |                  |            |
| <b>Remaining Estimate:</b> | Not Specified |                  |            |
| <b>Time Spent:</b>         | Not Specified |                  |            |

**Description**

You can also relist your item manually if you need to. For example, if you ended your listing early for some reason but now you want to put it back up on eBay. When an item is relisted, either automatically or manually, it can take a few hours before it appears on the site.

**Links****Relates**

*relates to* [SFT-26](#) Manage Ads Backlog



**[SFT-33] Delete an ad**

Created: 20/May/24 9:29 PM - Updated: 20/May/24 10:16 PM

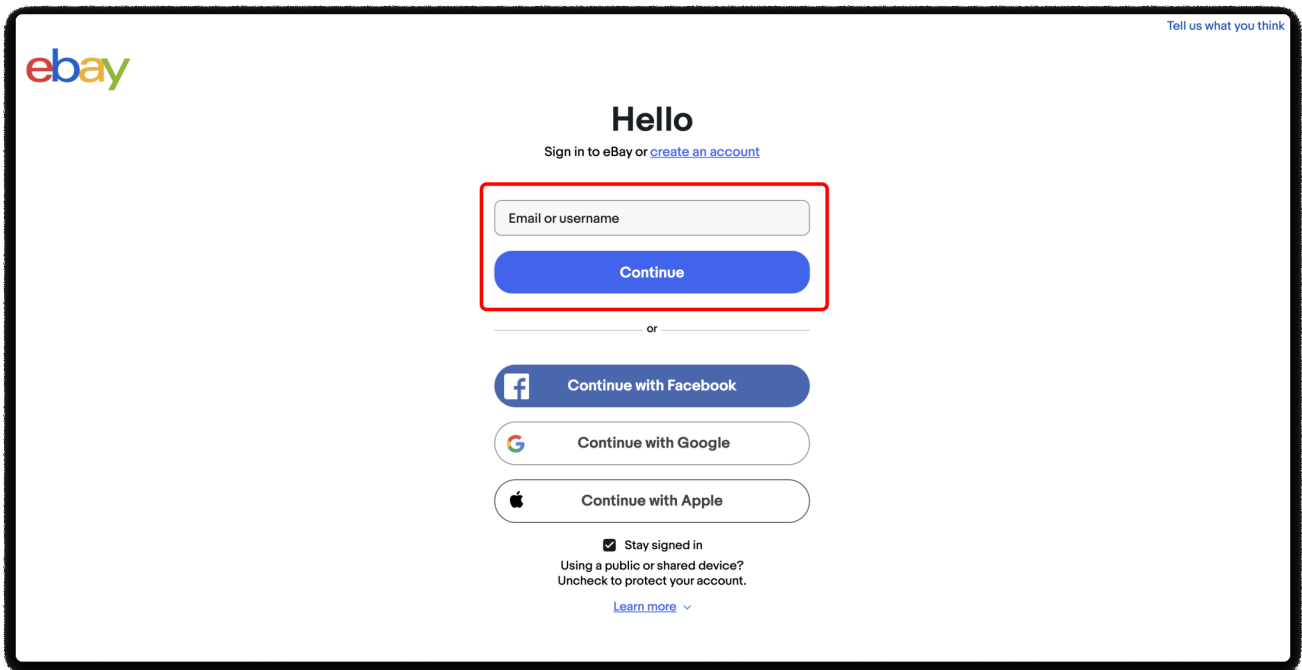
**Status:** Backlog  
**Project:** ST4\_Florin Tugui  
**Parent:** [SFT-23](#) My Account menu Basic functionalities (Epic)  
**Component/s:** None  
**Fix Version/s:** V2.0

**Type:** Task  
**Reporter:** IT Factory  
**Resolution:** Unresolved  
**Labels:** None  
**Original Estimate:** Not Specified  
**Remaining Estimate:** Not Specified  
**Time Spent:** Not Specified

**Priority:** Medium  
**Assignee:** Unassigned  
**Votes:** 0

**Description**

1. Step 1: Log in to Your eBay Account. Begin by signing into your eBay account. ...





2. Step 2: Find the Listing You Want to Remove. Go to your Seller Hub, and navigate to the "Manage Active Listings" page. ...

Results: 1-5 of 5 (\$3,505.00, Qty: 180) (1 selected)

Customize table | Print | Download | Upload

Learning Resources

Edit Sell Similar Actions Sell it faster

| <input type="checkbox"/>            | Actions              |   | Item specifics                                   | Custom label (SKU)    | Promoted Listings  | Time left |
|-------------------------------------|----------------------|---|--|-----------------------|--|-----------|
| <input checked="" type="checkbox"/> | <a href="#">Edit</a> | <b>End listings</b><br>Change to auction<br>Assign/edit automation rule<br>Add/edit note<br>Add item specifics<br>Promote<br>Send offers<br>Add Best Offer<br>Edit Best Offer<br>Add volume pricing | 2 recommended<br><a href="#">Add recommended</a> | SKU                   | Promoted<br>Dynamic ad rate<br>Today's ad rate 9%<br><a href="#">Edit promoted listing</a> | 2d 3h 16m |
| <input type="checkbox"/>            | <a href="#">Edit</a> |   | 8 recommended<br><a href="#">Add recommended</a> | ITM001                | Eligible to promote<br>Suggested ad rate 11%<br><a href="#">Promote</a>                    | 18d 5h 2m |
| <input type="checkbox"/>            | <a href="#">Edit</a> |   | 5 recommended<br><a href="#">Add recommended</a> | 23-TOU-GGSF           | Eligible to promote<br>Suggested ad rate 10.5%<br><a href="#">Promote</a>                  | 25d 8h 5m |
| <input type="checkbox"/>            | <a href="#">Edit</a> |  <a href="#">Title</a>   | -  | testandodewalt_dcd780 | Eligible to promote<br>Suggested ad rate 9%<br><a href="#">Promote</a>                     | 25d 20h   |
| <input type="checkbox"/>            | <a href="#">Edit</a> |  <a href="#">Title</a>   | 5 recommended<br><a href="#">Add recommended</a> | 23-FAI-RS19           | Eligible to promote<br>Suggested ad rate 10.5%<br><a href="#">Promote</a>                  | 25d 20h   |

Items per page 50

## 3. Step 3: End the Listing. ...

Hi | Daily Deals | Brand Outlet | Help & Contact

Sell | Watchlist | My eBay | Messages (87) | Seller Help

Shop by category Search for anything All Categories Search Advanced

**Seller Hub** Shop (139 \*)

Overview Orders **Listings** Marketing Store Performance Payments Research Reports

LISTINGS Manage active listings (5) ? Comments Create listing

Active

Unsold

Drafts

Scheduled

Ended

Downloads

Uploads

Search Summary

Listing sites selected: All

All categories All formats (5) All statuses (5)

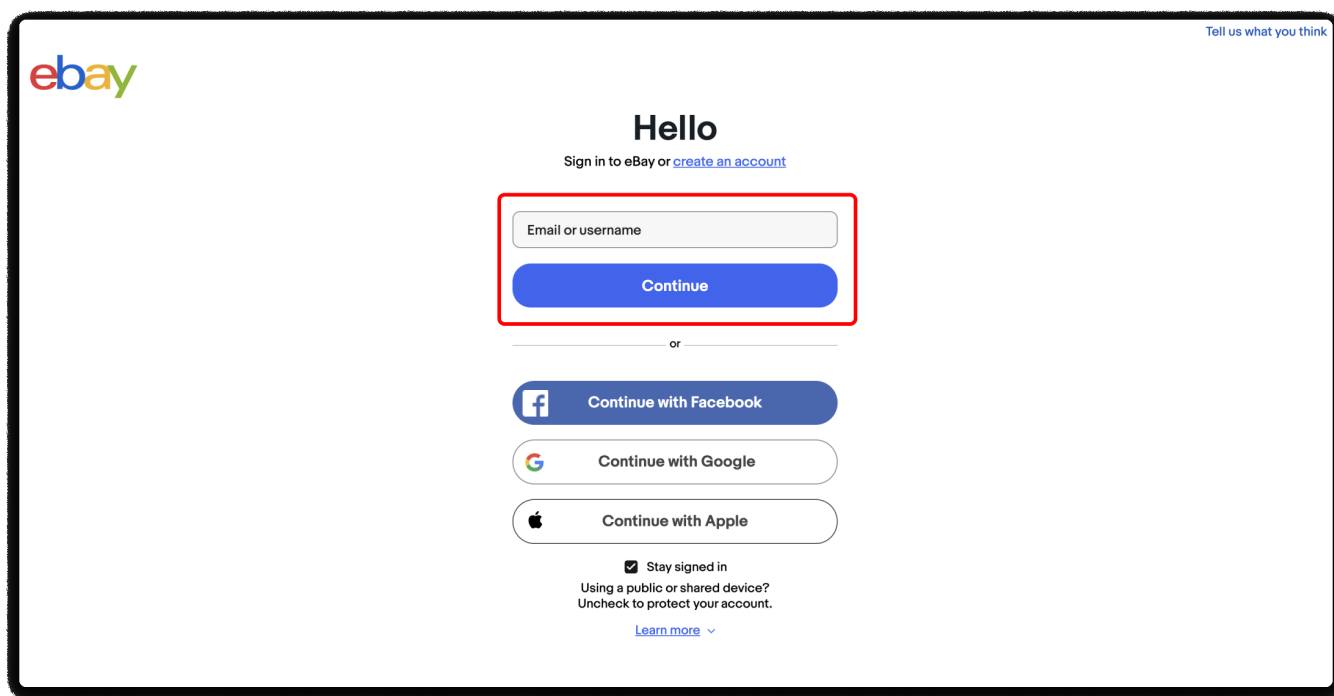
Item title contains Enter value

Search Reset

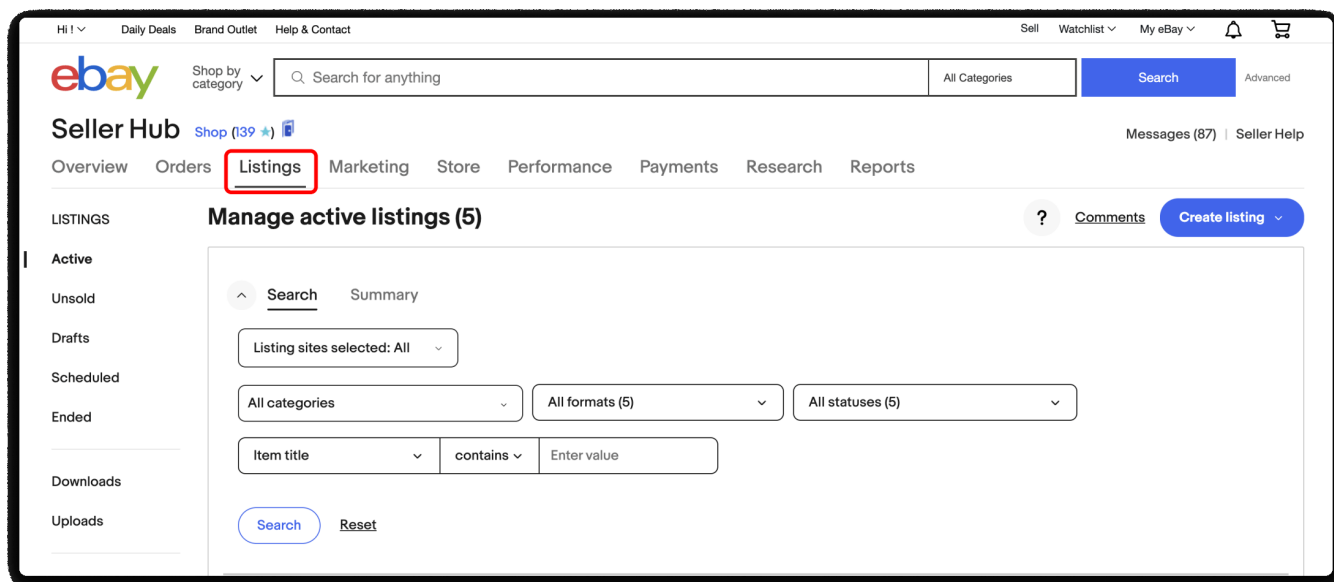
## 4. Item is No Longer Available.



## Attachments



6451f72bb19c7f758053aeba\_1.png (49 kB)



6451f74678cec96125e0778c\_2.png (76 kB)

Learning Resources

Results: 1-5 of 5 (\$3,505.00, Qty: 18) (1 selected)

Customize table | Print | Download | Upload

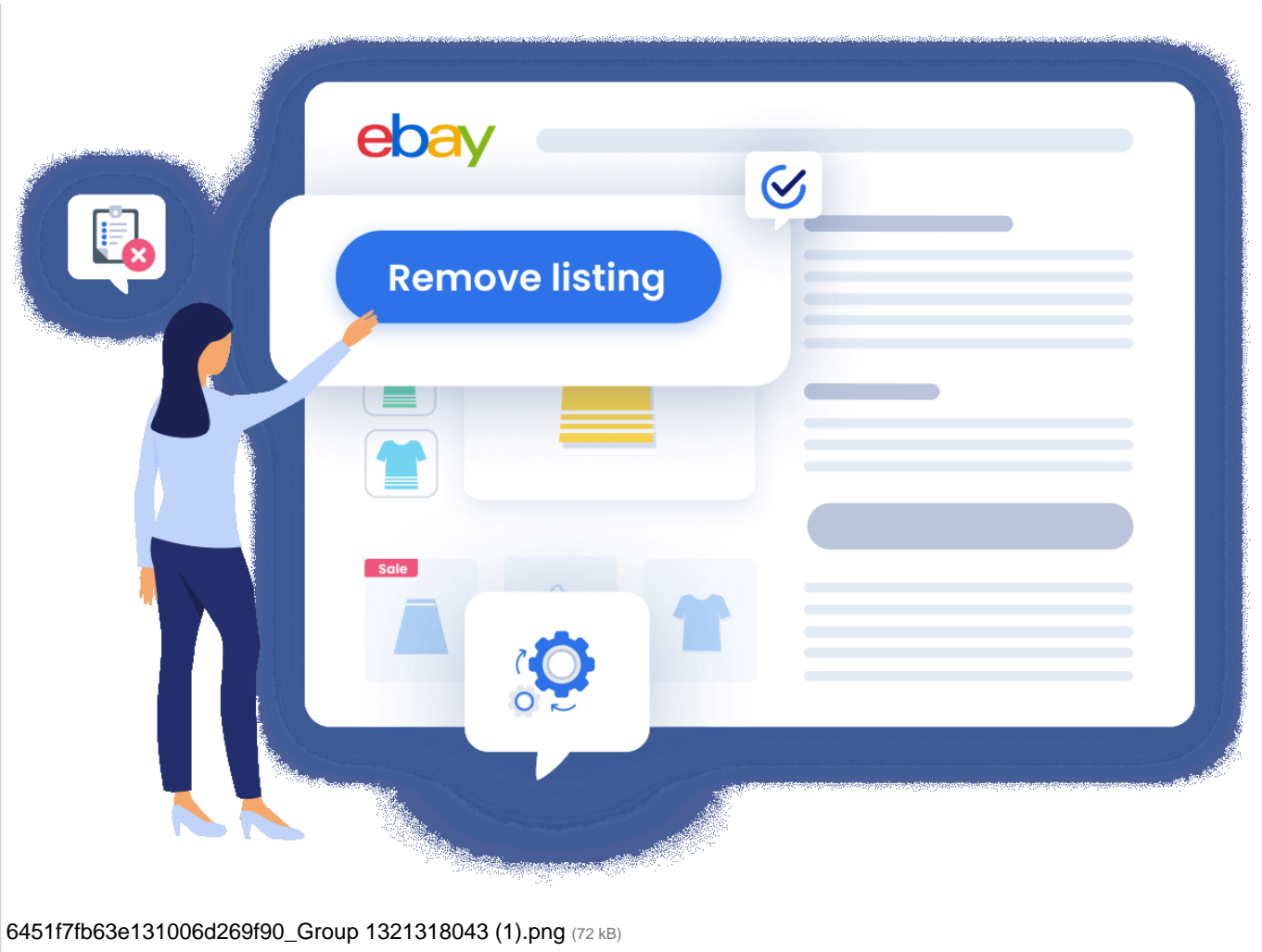
Buttons: Edit, Sell Similar, Actions, Sell it faster

| <input type="checkbox"/>            | Actions         |   | Item specifics | Custom label (SKU) | Promoted Listings | Time le |
|-------------------------------------|-----------------|---|----------------|--------------------|-------------------|---------|
| <input checked="" type="checkbox"/> | <div>Edit</div> | <div>End listings</div> <div>Change to auction</div> <div>Assign/edit automation rule</div> <div>Add/edit note</div> <div>Add item specifics</div> <div>Promote</div> <div>Send offers</div> <div>Add Best Offer</div> <div>Edit Best Offer</div> <div>Add volume pricing</div> |                |                    |                   |         |

  |  |  |  || ☐ | Edit |  | 2 recommended Add recommended | SKU | Promoted Dynamic ad rate Today's ad rate 9% Edit promoted listing | 2d 3h 16i |
| ☐ | Edit |  | 8 recommended Add recommended | ITM001 | Eligible to promote Suggested ad rate 11% Promote | 18d 5h 2: |
| ☐ | Edit |  | 5 recommended Add recommended | 23-TOU-GGSF | Eligible to promote Suggested ad rate 10.5% Promote | 25d 8h 5 |
| ☐ | Edit | Title | - | testandodewalt\_dcd780 | Eligible to promote Suggested ad rate 9% Promote | 25d 20h |
| ☐ | Edit | Title | 5 recommended Add recommended | 23-FAI-RS19 | Eligible to promote Suggested ad rate 10.5% Promote | 25d 20h |

Items per page 50

6451f7605dd636e76dbddaf6\_3.png (113 kB)



6451f7fb63e131006d269f90\_Group 1321318043 (1).png (72 kB)

| Links      |                        |                               |         |
|------------|------------------------|-------------------------------|---------|
| Relates    |                        |                               |         |
| relates to | <a href="#">SFT-37</a> | Verify if we can Delete an ad | Backlog |
| relates to | <a href="#">SFT-26</a> | Manage Ads                    | Backlog |



## [SFT-34] View a message

Created: 20/May/24 9:32 PM - Updated: 20/May/24 9:32 PM

|                       |   |
|-----------------------|---|
| <b>Status:</b>        | Backlog   |
| <b>Project:</b>       | ST4_Florin Tugui  |
| <b>Parent:</b>        | <a href="#">SFT-23</a> My Account menu Basic functionalities (Epic) |
| <b>Component/s:</b>   | None  |
| <b>Fix Version/s:</b> | V2.0  |

|                            |               |                  |            |
|----------------------------|---------------|------------------|------------|
| <b>Type:</b>               | Task          | <b>Priority:</b> | Medium     |
| <b>Reporter:</b>           | IT Factory    | <b>Assignee:</b> | Unassigned |
| <b>Resolution:</b>         | Unresolved    | <b>Votes:</b>    | 0          |
| <b>Labels:</b>             | None          |                  |            |
| <b>Original Estimate:</b>  | Not Specified |                  |            |
| <b>Remaining Estimate:</b> | Not Specified |                  |            |
| <b>Time Spent:</b>         | Not Specified |                  |            |

### Description

You can always view your Messages by signing in to My eBay and selecting Messages - opens in new window or tab.

### Links

#### Relates

*relates to* [SFT-27](#) Manage messages Backlog

**[SFT-35] Reply to a message**

Created: 20/May/24 9:33 PM - Updated: 20/May/24 9:33 PM

|                       |   |
|-----------------------|---|
| <b>Status:</b>        | Backlog   |
| <b>Project:</b>       | ST4_Florin Tugui  |
| <b>Parent:</b>        | <a href="#">SFT-23</a> My Account menu Basic functionalities (Epic) |
| <b>Component/s:</b>   | None  |
| <b>Fix Version/s:</b> | V2.0  |

|                            |               |                  |            |
|----------------------------|---------------|------------------|------------|
| <b>Type:</b>               | Task          | <b>Priority:</b> | Medium     |
| <b>Reporter:</b>           | IT Factory    | <b>Assignee:</b> | Unassigned |
| <b>Resolution:</b>         | Unresolved    | <b>Votes:</b>    | 0          |
| <b>Labels:</b>             | None          |                  |            |
| <b>Original Estimate:</b>  | Not Specified |                  |            |
| <b>Remaining Estimate:</b> | Not Specified |                  |            |
| <b>Time Spent:</b>         | Not Specified |                  |            |

**Description**

1. From your feedback profile - opens in new window or tab page, find the feedback you'd like to reply to.
2. Select Reply from the Action column.
3. Enter your reply, then select Leave Reply.

**Links****Relates**

*relates to* [SFT-27](#) Manage messages Backlog





## [SFT-36] Verify if we can Add a new listing

Created: 20/May/24 9:42 PM - Updated: 20/May/24 9:53 PM

**Status:** Backlog  
**Project:** ST4\_Florin Tugui  
**Component/s:** None  
**Fix Version/s:** None

**Type:** Test  
**Reporter:** IT Factory  
**Resolution:** Unresolved  
**Labels:** None  
**Original Estimate:** Not Specified  
**Remaining Estimate:** Not Specified  
**Time Spent:** Not Specified

**Priority:** Medium  
**Assignee:** Unassigned  
**Votes:** 0

### Description

Preconditions:

- Connect your device to the Internet.
- We click on the "<https://www.ebay.com/> " link in any browser on the desktop.
- Ebay main account created

| Test Step  | Test Data | Expected Result                     |
|--|-----------|-------------------------------------|
| 1. Go to Ebay Account, start creating a listing  |           |                                     |
| 2. Tell eBay what you are selling, Add photos and a video  |           |                                     |
| 3. Provide titles and specify the category. Add item specifics and variations. Describe your item and specify the condition. Choose the format and price your item. Set up shipping details. |           |                                     |
| 4. Press Create Listing button to Add a new listing  |           | New listing is successfully created |

| Version | Test Cycle        | Status  | Defects | Executed By | Executed On       |
|---------|-------------------|---------|---------|-------------|-------------------|
| V2.0    | Add a new listing | PASS    |         | IT Factory  | 26/May/24 8:41 PM |
|         |                   | 1. PASS |         |             | 26/May/24 8:41 PM |
|         |                   | 2. PASS |         |             | 26/May/24 8:41 PM |
|         |                   | 3. PASS |         |             | 26/May/24 8:41 PM |
|         |                   | 4. PASS |         |             | 26/May/24 8:41 PM |

### Links

#### Relates

relates to [SFT-29](#) Add a new listing Backlog



## [SFT-37] Verify if we can Delete an ad

Created: 20/May/24 9:43 PM - Updated: 26/May/24 8:47 PM

|                       |                  |
|-----------------------|------------------|
| <b>Status:</b>        | Backlog          |
| <b>Project:</b>       | ST4_Florin Tugui |
| <b>Component/s:</b>   | None             |
| <b>Fix Version/s:</b> | None             |

|                            |               |                  |            |
|----------------------------|---------------|------------------|------------|
| <b>Type:</b>               | Test          | <b>Priority:</b> | Medium     |
| <b>Reporter:</b>           | IT Factory    | <b>Assignee:</b> | Unassigned |
| <b>Resolution:</b>         | Unresolved    | <b>Votes:</b>    | 0          |
| <b>Labels:</b>             | None          |                  |            |
| <b>Original Estimate:</b>  | Not Specified |                  |            |
| <b>Remaining Estimate:</b> | Not Specified |                  |            |
| <b>Time Spent:</b>         | Not Specified |                  |            |

### Description

Preconditions:

- Connect your device to the Internet.
- We click on the "<https://www.ebay.com/> " link in any browser on the desktop.
- Ebay main account created

| Test Step  | Test Data | Expected Result                |
|--|-----------|--------------------------------|
| 1. Log in to Your eBay Account. Begin by signing into your eBay account  |           |                                |
| 2. Find the Listing You Want to Remove.<br>Go to your Seller Hub, and navigate to the "Manage Active Listings" |           |                                |
| 3. End the Listing   |           | The ad is successfully deleted |

| Version | Test Cycle   | Status  | Defects | Executed By | Executed On       |
|---------|--------------|---------|---------|-------------|-------------------|
| V2.0    | Delete an ad | PASS    |         | IT Factory  | 26/May/24 8:45 PM |
|         |              | 1. PASS |         |             | 26/May/24 8:45 PM |
|         |              | 2. PASS |         |             | 26/May/24 8:45 PM |
|         |              | 3. PASS |         |             | 26/May/24 8:45 PM |

### Links

#### Relates

relates to [SFT-33](#) Delete an ad Backlog



## [SFT-38] Verify in we can login in the Twitter account

Created: 01/Jun/24 10:56 AM - Updated: 01/Jun/24 11:02 AM

|                       |                  |
|-----------------------|------------------|
| <b>Status:</b>        | Backlog          |
| <b>Project:</b>       | ST4_Florin Tugui |
| <b>Component/s:</b>   | None             |
| <b>Fix Version/s:</b> | None             |

|                            |               |                  |            |
|----------------------------|---------------|------------------|------------|
| <b>Type:</b>               | Test          | <b>Priority:</b> | Medium     |
| <b>Reporter:</b>           | IT Factory    | <b>Assignee:</b> | Unassigned |
| <b>Resolution:</b>         | Unresolved    | <b>Votes:</b>    | 0          |
| <b>Labels:</b>             | None          |                  |            |
| <b>Original Estimate:</b>  | Not Specified |                  |            |
| <b>Remaining Estimate:</b> | Not Specified |                  |            |
| <b>Time Spent:</b>         | Not Specified |                  |            |

### Description

#### Preconditions:

- Connect your device to the Internet
- We click on the "<http://www.twitter.com/signup> " link in any browser on the desktop.
- **Twitter** main account created

| Test Step   | Test Data | Expected Result                           |
|---|-----------|---|
| 1. Go to <a href="https://twitter.com/">https://twitter.com/</a> and click "Log in" |           |   |
| 2. Click Log in. This can be found at the bottom of the page, next to Sign up.      |           |   |
| 3. Enter your phone, email, or username.  |           |   |
| 4. Enter your password and click Log in   |           | Log-in in the Twitter account is a succes |

| Version | Test Cycle                   | Status  | Defects | Executed By | Executed On        |
|---------|------------------------------|---------|---------|-------------|--------------------|
| v1.0    | Login in the Twitter account | PASS    |         | IT Factory  | 01/Jun/24 11:16 AM |
|         |                              | 1. PASS |         |             | 01/Jun/24 11:16 AM |
|         |                              | 2. PASS |         |             | 01/Jun/24 11:16 AM |
|         |                              | 3. PASS |         |             | 01/Jun/24 11:16 AM |
|         |                              | 4. PASS |         |             | 01/Jun/24 11:16 AM |

### Links

#### Relates

relates to [SFT-2](#) Create user account Backlog



## [SFT-39] Verify if we can add a new Tweet

Created: 02/Jun/24 4:23 PM - Updated: 02/Jun/24 4:25 PM

**Status:** Backlog  
**Project:** ST4\_Florin Tugui  
**Component/s:** None  
**Fix Version/s:** None

**Type:** Test **Priority:** Medium  
**Reporter:** IT Factory **Assignee:** Unassigned  
**Resolution:** Unresolved **Votes:** 0  
**Labels:** None  
**Original Estimate:** Not Specified  
**Remaining Estimate:** Not Specified  
**Time Spent:** Not Specified

### Description

#### Preconditions:

- Connect your device to the Internet
- We click on the "<http://www.twitter.com/signup> " link in any browser on the desktop.
- **Twitter** main account created

| Test Step   | Test Data | Expected Result                   |
|---|-----------|-----------------------------------|
| 1. Go to <a href="https://twitter.com/">https://twitter.com/</a> and click "Log in", Click Log in. Enter your phone, email, or username and the password  |           |                                   |
| 2. To post a tweet, select the New Tweet button near the top of the screen. The tweet box will appear. You can type what you want to post, then select Tweet. Keep in mind that posts on Twitter are limited to 280 characters. |           | A new Tweet is successfully added |

| Version | Test Cycle      | Status  | Defects | Executed By | Executed On       |
|---------|-----------------|---------|---------|-------------|-------------------|
| v1.0    | Add a new Tweet | PASS    |         | IT Factory  | 02/Jun/24 4:33 PM |
|         |                 | 1. PASS |         |             | 02/Jun/24 4:32 PM |
|         |                 | 2. PASS |         |             | 02/Jun/24 4:32 PM |

### Links

#### Relates

*relates to* [SFT-3](#) Create and manage posts Backlog



## [SFT-40] Verify if we receive notifications

Created: 02/Jun/24 4:37 PM - Updated: 02/Jun/24 5:17 PM

**Status:** Backlog  
**Project:** ST4\_Florin Tugui  
**Component/s:** None  
**Fix Version/s:** None

**Type:** Test  
**Reporter:** IT Factory  
**Resolution:** Unresolved  
**Labels:** None  
**Original Estimate:** Not Specified  
**Remaining Estimate:** Not Specified  
**Time Spent:** Not Specified

**Priority:** Medium  
**Assignee:** Unassigned  
**Votes:** 0

### Description

#### Preconditions:

- Connect your device to the Internet
- We click on the "<http://www.twitter.com/signup> " link in any browser on the desktop.
- **Twitter** main account created

| Test Step  | Test Data | Expected Result                              |
|--|-----------|--|
| 1. Go to <a href="https://twitter.com/">https://twitter.com/</a> and click "Log in", Click Log in. Enter your phone, email, or username and the password |           |  |
| 2. From the account profile, tap the notification icon.  |           |  |
| 3. View your notifications.  |           | Notifications inbox is successfully verified |

| Version | Test Cycle    | Status  | Defects      | Executed By | Executed On       |
|---------|---------------|---------|--------------|-------------|-------------------|
| v1.0    | Notifications | FAIL    | 1 0 [SFT-41] | IT Factory  | 02/Jun/24 4:48 PM |
|         |               | 1. PASS |              |             | 02/Jun/24 4:47 PM |
|         |               | 2. PASS |              |             | 02/Jun/24 4:48 PM |
|         |               | 3. FAIL |              |             | 02/Jun/24 4:48 PM |

### Links

#### Relates

*relates to* [SFT-7](#) Notifications Backlog

*relates to* [SFT-41](#) The message box is empty, no messages can be found in the message box Backlog



## [SFT-41] The message box is empty, no messages can be found in the message box

Created: 02/Jun/24 5:06 PM - Updated: 02/Jun/24 5:08 PM

**Status:** Backlog  
**Project:** ST4\_Florin Tugui  
**Component/s:** None  
**Affects Version/s:** v1.0  
**Fix Version/s:** None

|                            |               |                  |            |
|----------------------------|---------------|------------------|------------|
| <b>Type:</b>               | Bug           | <b>Priority:</b> | Medium     |
| <b>Reporter:</b>           | IT Factory    | <b>Assignee:</b> | Unassigned |
| <b>Resolution:</b>         | Unresolved    | <b>Votes:</b>    | 0          |
| <b>Labels:</b>             | None          |                  |            |
| <b>Original Estimate:</b>  | Not Specified |                  |            |
| <b>Remaining Estimate:</b> | Not Specified |                  |            |
| <b>Time Spent:</b>         | Not Specified |                  |            |

### Description

#### Preconditions:

Connect your device to the Internet  
 We click on the " " link in any browser on the desktop.  
 Twitter main account created

#### Reproduction steps:

Go to <https://twitter.com/> and click "Log in",  
 Click Log in. Enter your phone, email, or username and the password  
 From the account profile, tap the notification icon.  
 View your notifications.

#### Expected result:

Notifications inbox is successfully verified

#### Actual result:

The message box is empty, no messages can be found in the message box

### Links

#### Relates

|                   |                        |                                    |         |
|-------------------|------------------------|------------------------------------|---------|
| <i>relates to</i> | <a href="#">SFT-40</a> | Verify if we receive notifications | Backlog |
| <i>relates to</i> | <a href="#">SFT-7</a>  | Notifications                      | Backlog |

#### Web Link

|                                  |        |   |
|----------------------------------|--------|---|
| <i>Affects test execution of</i> | SFT-40 | <a href="https://itfclasses.atlassian.net/plugins/servlet/ac/com.thed.zephyr.je/general-search-test-executions?project.id=10458&amp;issue.id=18454&amp;execution.id=2dc16f5e-a59a-4a02-aebb-e7acd331d61c">https://itfclasses.atlassian.net/plugins/servlet/ac/com.thed.zephyr.je/general-search-test-executions?project.id=10458&amp;issue.id=18454&amp;execution.id=2dc16f5e-a59a-4a02-aebb-e7acd331d61c</a> |
|----------------------------------|--------|---|



## [SFT-42] Verify if we can delete a post

Created: 02/Jun/24 5:10 PM - Updated: 02/Jun/24 5:26 PM

|                            |                  |                  |            |
|----------------------------|------------------|------------------|------------|
| <b>Status:</b>             | Backlog          | <b>Priority:</b> | Medium     |
| <b>Project:</b>            | ST4_Florin Tugui | <b>Assignee:</b> | Unassigned |
| <b>Component/s:</b>        | None             | <b>Votes:</b>    | 0          |
| <b>Fix Version/s:</b>      | None             |                  |            |
| <b>Type:</b>               | Test             |                  |            |
| <b>Reporter:</b>           | IT Factory       |                  |            |
| <b>Resolution:</b>         | Unresolved       |                  |            |
| <b>Labels:</b>             | None             |                  |            |
| <b>Original Estimate:</b>  | Not Specified    |                  |            |
| <b>Remaining Estimate:</b> | Not Specified    |                  |            |
| <b>Time Spent:</b>         | Not Specified    |                  |            |

### Description

#### Preconditions:

- Connect your device to the Internet
- We click on the "<http://www.twitter.com/signup> " link in any browser on the desktop.
- **Twitter** main account created
- Posts already shared

| Test Step  | Test Data | Expected Result           |
|--|-----------|---------------------------|
| 1. Go to <a href="https://twitter.com/">https://twitter.com/</a> and click "Log in", Click Log in. Enter your phone, email, or username and the password |           |                           |
| 2. In the top menu, tap your profile icon.   |           |                           |
| 3. Tap Profile.  |           |                           |
| 4. Locate the post you want to delete.   |           |                           |
| 5. Tap the icon located at the top of the post.  |           |                           |
| 6. Tap Delete post.  |           |                           |
| 7. Tap Delete to confirm.  |           | Successfully deleted post |

| Version | Test Cycle   | Status         | Defects      | Executed By | Executed On       |
|---------|--------------|----------------|--------------|-------------|-------------------|
| v1.0    | Delete an ad | <b>FAIL</b>    | 1 0 [SFT-43] | IT Factory  | 02/Jun/24 5:19 PM |
|         |              | 1. <b>PASS</b> |              |             | 02/Jun/24 5:19 PM |
|         |              | 2. <b>PASS</b> |              |             | 02/Jun/24 5:19 PM |
|         |              | 3. <b>PASS</b> |              |             | 02/Jun/24 5:19 PM |
|         |              | 4. <b>PASS</b> |              |             | 02/Jun/24 5:19 PM |
|         |              | 5. <b>PASS</b> |              |             | 02/Jun/24 5:19 PM |
|         |              | 6. <b>PASS</b> |              |             | 02/Jun/24 5:19 PM |
|         |              | 7. <b>FAIL</b> |              |             | 02/Jun/24 5:19 PM |

### Links

| Relates    |                        |                           |         |
|------------|------------------------|---------------------------|---------|
| relates to | <a href="#">SFT-43</a> | Deleting this post failed | Backlog |
| relates to | <a href="#">SFT-3</a>  | Create and manage posts   | Backlog |
| relates to | <a href="#">SFT-43</a> | Deleting this post failed | Backlog |





## [SFT-43] Deleting this post failed

Created: 02/Jun/24 5:26 PM - Updated: 02/Jun/24 5:26 PM

**Status:** Backlog  
**Project:** ST4\_Florin Tugui  
**Component/s:** None  
**Affects Version/s:** v1.0  
**Fix Version/s:** None

**Type:** Bug  
**Reporter:** IT Factory  
**Resolution:** Unresolved  
**Labels:** None  
**Original Estimate:** Not Specified  
**Remaining Estimate:** Not Specified  
**Time Spent:** Not Specified

**Priority:** Medium  
**Assignee:** Unassigned  
**Votes:** 0

### Description

Preconditions:  
 Connect your device to the Internet  
 We click on the " " link in any browser on the desktop.  
 Twitter main account created  
 Posts already shared

Reproduction steps:  
 Go to <https://twitter.com/> and click "Log in",  
 Click Log in.  
 Enter your phone, email, or username and the password  
 In the top menu, tap your profile icon.  
 Tap Profile.  
 Locate the post you want to delete.  
 Tap the icon located at the top of the post.  
 Tap Delete post.  
 Tap Delete to confirm.

Expected result:  
 Successfully deleted post

Actual result:  
 Deleting this post failed

### Links

#### Relates

|                   |                        |                                |         |
|-------------------|------------------------|--------------------------------|---------|
| <i>relates to</i> | <a href="#">SFT-42</a> | Verify if we can delete a post | Backlog |
| <i>relates to</i> | <a href="#">SFT-42</a> | Verify if we can delete a post | Backlog |

#### Web Link

|                                  |        |   |
|----------------------------------|--------|---|
| <i>Affects test execution of</i> | SFT-42 | <a href="https://itfclasses.atlassian.net/plugins/servlet/ac/com.thed.zephyr.je/general-search-test-executions?project.id=10458&amp;issue.id=18458&amp;execution.id=05e67224-5df7-467d-bdd5-742dc0da020d">https://itfclasses.atlassian.net/plugins/servlet/ac/com.thed.zephyr.je/general-search-test-executions?project.id=10458&amp;issue.id=18458&amp;execution.id=05e67224-5df7-467d-bdd5-742dc0da020d</a> |
|----------------------------------|--------|---|



## [SFT-44] Verify if we can Add a new ad

Created: 02/Jun/24 5:29 PM - Updated: 02/Jun/24 5:29 PM

|                       |                  |
|-----------------------|------------------|
| <b>Status:</b>        | Backlog          |
| <b>Project:</b>       | ST4_Florin Tugui |
| <b>Component/s:</b>   | None             |
| <b>Fix Version/s:</b> | None             |

|                            |               |                  |            |
|----------------------------|---------------|------------------|------------|
| <b>Type:</b>               | Test          | <b>Priority:</b> | Medium     |
| <b>Reporter:</b>           | IT Factory    | <b>Assignee:</b> | Unassigned |
| <b>Resolution:</b>         | Unresolved    | <b>Votes:</b>    | 0          |
| <b>Labels:</b>             | None          |                  |            |
| <b>Original Estimate:</b>  | Not Specified |                  |            |
| <b>Remaining Estimate:</b> | Not Specified |                  |            |
| <b>Time Spent:</b>         | Not Specified |                  |            |

### Description

Preconditions:

- Connect your device to the Internet.
- We click on the "<https://www.ebay.com/> " link in any browser on the desktop.
- Ebay main account created

| Test Step                                   | Test Data | Expected Result              |
|---|-----------|------------------------------|
| 1. Select Sell at the top of any eBay page. |           |                              |
| 2. Enter your item details.                 |           |                              |
| 3. Press add a new ad                       |           | New add is successfully aded |

| Version | Test Cycle   | Status  | Defects | Executed By | Executed On       |
|---------|--------------|---------|---------|-------------|-------------------|
| V2.0    | Add a new ad | PASS    |         | IT Factory  | 02/Jun/24 5:37 PM |
|         |              | 1. PASS |         |             | 02/Jun/24 5:36 PM |
|         |              | 2. PASS |         |             | 02/Jun/24 5:37 PM |
|         |              | 3. PASS |         |             | 02/Jun/24 5:37 PM |

### Links

#### Relates

relates to [SFT-26](#) Manage Ads Backlog



## [SFT-45] Verify if we can Relist an ad

Created: 02/Jun/24 5:38 PM - Updated: 02/Jun/24 5:56 PM

|                            |                  |                  |            |
|----------------------------|------------------|------------------|------------|
| <b>Status:</b>             | Backlog          | <b>Priority:</b> | Medium     |
| <b>Project:</b>            | ST4_Florin Tugui | <b>Assignee:</b> | Unassigned |
| <b>Component/s:</b>        | None             | <b>Votes:</b>    | 0          |
| <b>Fix Version/s:</b>      | None             |                  |            |
| <b>Type:</b>               | Test             |                  |            |
| <b>Reporter:</b>           | IT Factory       |                  |            |
| <b>Resolution:</b>         | Unresolved       |                  |            |
| <b>Labels:</b>             | None             |                  |            |
| <b>Original Estimate:</b>  | Not Specified    |                  |            |
| <b>Remaining Estimate:</b> | Not Specified    |                  |            |
| <b>Time Spent:</b>         | Not Specified    |                  |            |

### Description

Preconditions:

- Connect your device to the Internet.
- We click on the "<https://www.ebay.com/> " link in any browser on the desktop.
- Ebay main account created
- Ad already added

| Test Step   | Test Data | Expected Result               |
|---|-----------|-------------------------------|
| 1. We open the "www.ebay.com/login" link in any browser on the desktop.   |           |                               |
| 2. Click Log in. This can be found at the bottom of the page, next to Sign up.  |           |                               |
| 3. Enter your phone, email, or username.  |           |                               |
| 4. Enter your password and click Log in   |           |                               |
| 5. In My eBay, find your item in the Unsold - opens in new window or tab section. Under actions, select Relist.                       |           |                               |
| 6. In Seller Hub, check the box beside the listing on the Manage unsold listings - opens in new window or tab page and select Relist. |           | Relisting the ad is a success |

| Version | Test Cycle   | Status  | Defects      | Executed By | Executed On       |
|---------|--------------|---------|--------------|-------------|-------------------|
| V2.0    | Relist an ad | FAIL    | 1 0 [SFT-46] | IT Factory  | 02/Jun/24 6:25 PM |
|         |              | 1. PASS |              |             | 02/Jun/24 5:51 PM |
|         |              | 2. PASS |              |             | 02/Jun/24 5:51 PM |
|         |              | 3. PASS |              |             | 02/Jun/24 5:51 PM |
|         |              | 4. PASS |              |             | 02/Jun/24 5:51 PM |
|         |              | 5. PASS |              |             | 02/Jun/24 5:51 PM |
|         |              | 6. FAIL |              |             | 02/Jun/24 5:51 PM |

| Links      |                        |                        |         |
|------------|------------------------|------------------------|---------|
| Relates    |                        |                        |         |
| relates to | <a href="#">SFT-46</a> | Relist an ad is failed | Backlog |
| relates to | <a href="#">SFT-26</a> | Manage Ads             | Backlog |
| relates to | <a href="#">SFT-46</a> | Relist an ad is failed | Backlog |



## [SFT-46] Relist an ad is failed

Created: 02/Jun/24 5:56 PM - Updated: 02/Jun/24 6:25 PM

|                           |                  |
|---------------------------|------------------|
| <b>Status:</b>            | Backlog          |
| <b>Project:</b>           | ST4_Florin Tugui |
| <b>Component/s:</b>       | None             |
| <b>Affects Version/s:</b> | V2.0             |
| <b>Fix Version/s:</b>     | None             |

|                            |               |                  |            |
|----------------------------|---------------|------------------|------------|
| <b>Type:</b>               | Bug           | <b>Priority:</b> | Medium     |
| <b>Reporter:</b>           | IT Factory    | <b>Assignee:</b> | Unassigned |
| <b>Resolution:</b>         | Unresolved    | <b>Votes:</b>    | 0          |
| <b>Labels:</b>             | None          |                  |            |
| <b>Original Estimate:</b>  | Not Specified |                  |            |
| <b>Remaining Estimate:</b> | Not Specified |                  |            |
| <b>Time Spent:</b>         | Not Specified |                  |            |

### Description

#### Preconditions:

Connect your device to the Internet.  
We click on the " " link in any browser on the desktop.  
Ebay main account created  
Ad already added

#### Reproduction steps:

We open the "www.ebay.com/login" link in any browser on the desktop.  
Click Log in. This can be found at the bottom of the page, next to Sign up.  
Enter your phone, email, or username.  
Enter your password and click Log in  
In My eBay, find your item in the Unsold - opens in new window or tab section. Under actions, select Relist.  
In Seller Hub, check the box beside the listing on the Manage unsold listings - opens in new window or tab page and select Relist.

#### Expected result:

Relisting the ad is a success

#### Actual result:

Relist an ad is failed

### Links

#### Relates

|                   |                        |                               |         |
|-------------------|------------------------|-------------------------------|---------|
| <i>relates to</i> | <a href="#">SFT-45</a> | Verify if we can Relist an ad | Backlog |
| <i>relates to</i> | <a href="#">SFT-45</a> | Verify if we can Relist an ad | Backlog |

#### Web Link

|                                  |        |   |
|----------------------------------|--------|---|
| <i>Affects test execution of</i> | SFT-45 | <a href="https://itfclasses.atlassian.net/plugins/servlet/ac/com.thed.zephyr.je/general-search-test-executions?project.id=10458&amp;issue.id=18466&amp;execution.id=06054aa6-3aef-4afa-9a84-a63245f9e23b">https://itfclasses.atlassian.net/plugins/servlet/ac/com.thed.zephyr.je/general-search-test-executions?project.id=10458&amp;issue.id=18466&amp;execution.id=06054aa6-3aef-4afa-9a84-a63245f9e23b</a> |
|----------------------------------|--------|---|



## [SFT-47] Verify if we can change personal data

Created: 02/Jun/24 6:02 PM - Updated: 02/Jun/24 6:26 PM

|                            |                  |                  |            |
|----------------------------|------------------|------------------|------------|
| <b>Status:</b>             | Backlog          | <b>Priority:</b> | Medium     |
| <b>Project:</b>            | ST4_Florin Tugui | <b>Assignee:</b> | Unassigned |
| <b>Component/s:</b>        | None             | <b>Votes:</b>    | 0          |
| <b>Fix Version/s:</b>      | None             |                  |            |
| <b>Type:</b>               | Test             |                  |            |
| <b>Reporter:</b>           | IT Factory       |                  |            |
| <b>Resolution:</b>         | Unresolved       |                  |            |
| <b>Labels:</b>             | None             |                  |            |
| <b>Original Estimate:</b>  | Not Specified    |                  |            |
| <b>Remaining Estimate:</b> | Not Specified    |                  |            |
| <b>Time Spent:</b>         | Not Specified    |                  |            |

### Description

Preconditions:

Internet connection

Click on the "<http://www.twitter.com/signup>" link in any browser on the desktop.

Twitter account created

| Test Step  | Test Data | Expected Result                             |
|--|-----------|---|
| 1. Go to <a href="https://twitter.com/">https://twitter.com/</a> and click "Log in", Click Log in. Enter your phone, email, or username and the password |           |   |
| 2. Open the Twitter menu from your profile icon in the top left corner of your homepage.   |           |   |
| 3. Tap "Settings and Support"  |           |   |
| 4. From the menu that opens, change your personal data and press "Save"  |           | Personal data has been successfully changed |

| Version | Test Cycle           | Status  | Defects | Executed By | Executed On       |
|---------|----------------------|---------|---------|-------------|-------------------|
| v1.0    | Change personal data | PASS    |         | IT Factory  | 02/Jun/24 6:27 PM |
|         |                      | 1. PASS |         |             | 02/Jun/24 6:27 PM |
|         |                      | 2. PASS |         |             | 02/Jun/24 6:27 PM |
|         |                      | 3. PASS |         |             | 02/Jun/24 6:27 PM |
|         |                      | 4. PASS |         |             | 02/Jun/24 6:27 PM |

### Links

#### Relates

relates to [SFT-2](#) Create user account Backlog



## [SFT-48] Verify if we can add a location to a post

Created: 02/Jun/24 10:00 PM - Updated: 02/Jun/24 10:18 PM

|                            |                  |                  |            |
|----------------------------|------------------|------------------|------------|
| <b>Status:</b>             | Backlog          |                  |            |
| <b>Project:</b>            | ST4_Florin Tugui |                  |            |
| <b>Component/s:</b>        | None             |                  |            |
| <b>Fix Version/s:</b>      | None             |                  |            |
| <b>Type:</b>               | Test             | <b>Priority:</b> | Medium     |
| <b>Reporter:</b>           | IT Factory       | <b>Assignee:</b> | Unassigned |
| <b>Resolution:</b>         | Unresolved       | <b>Votes:</b>    | 0          |
| <b>Labels:</b>             | None             |                  |            |
| <b>Original Estimate:</b>  | Not Specified    |                  |            |
| <b>Remaining Estimate:</b> | Not Specified    |                  |            |
| <b>Time Spent:</b>         | Not Specified    |                  |            |

### Description

#### Preconditions:

Internet connection.

We click on the "<http://www.twitter.com/signup>" link in any browser on the desktop.

**Twitter** main account created

Logged into your user account,

| Test Step   | Test Data | Expected Result  |
|---|-----------|--|
| 1. Go to [ <a href="https://twitter.com/">https://twitter.com/</a> ]( <a href="https://twitter.com/">https://twitter.com/</a> ) and log in to your account. |           |  |
| 2. Click the "Tweet" button.  |           |  |
| 3. Click the "Add location" button.   |           |  |
| 4. Enter the location in the "Search for a place" field.  |           |  |
| 5. Select the desired location from the list of results.  |           |  |
| 6. Click the "Add" button.  |           | Location to a Twitter post has been successfully added |

| Version | Test Cycle               | Status  | Defects      | Executed By | Executed On        |
|---------|--------------------------|---------|--------------|-------------|--------------------|
| v1.0    | Add a location to a post | FAIL    | 1 0 [SFT-49] | IT Factory  | 02/Jun/24 10:18 PM |
|         |                          | 1. PASS |              |             | 02/Jun/24 10:08 PM |
|         |                          | 2. PASS |              |             | 02/Jun/24 10:08 PM |
|         |                          | 3. PASS |              |             | 02/Jun/24 10:08 PM |
|         |                          | 4. PASS |              |             | 02/Jun/24 10:08 PM |
|         |                          | 5. PASS |              |             | 02/Jun/24 10:08 PM |
|         |                          | 6. FAIL |              |             | 02/Jun/24 10:08 PM |

| Links      |                        |                                    |         |
|------------|------------------------|------------------------------------|---------|
| Relates    |                        |                                    |         |
| relates to | <a href="#">SFT-49</a> | Add a location to a post is failed | Backlog |
| relates to | <a href="#">SFT-6</a>  | Upload video and photo content     | Backlog |
| relates to | <a href="#">SFT-49</a> | Add a location to a post is failed | Backlog |





## [SFT-49] Add a location to a post is failed

Created: 02/Jun/24 10:18 PM - Updated: 02/Jun/24 10:18 PM

|                           |                  |
|---------------------------|------------------|
| <b>Status:</b>            | Backlog          |
| <b>Project:</b>           | ST4_Florin Tugui |
| <b>Component/s:</b>       | None             |
| <b>Affects Version/s:</b> | v1.0             |
| <b>Fix Version/s:</b>     | None             |

|                            |               |                  |            |
|----------------------------|---------------|------------------|------------|
| <b>Type:</b>               | Bug           | <b>Priority:</b> | Medium     |
| <b>Reporter:</b>           | IT Factory    | <b>Assignee:</b> | Unassigned |
| <b>Resolution:</b>         | Unresolved    | <b>Votes:</b>    | 0          |
| <b>Labels:</b>             | None          |                  |            |
| <b>Original Estimate:</b>  | Not Specified |                  |            |
| <b>Remaining Estimate:</b> | Not Specified |                  |            |
| <b>Time Spent:</b>         | Not Specified |                  |            |

### Description

#### Preconditions:

Internet connection.

We click on the "http://www.twitter.com/signup " link in any browser on the desktop.

Twitter main account created

Logged into your user account.

#### Reproduction steps:

Go to [https://twitter.com/\(https://twitter.com/\)](https://twitter.com/(https://twitter.com/)) and log in to your account.

Click the "Tweet" button.

Click the "Add location" button.

Enter the location in the "Search for a place" field.

Select the desired location from the list of results.

Click the "Add" button.

#### Expected result:

Location to a Twitter post has been successfully added

#### Actual result:

Add a location to a post is failed, button "Add" to complete the process is missing.

### Links

#### Relates

|                   |                        |   |         |
|-------------------|------------------------|---|---------|
| <i>relates to</i> | <a href="#">SFT-48</a> | Verify if we can add a location to a post | Backlog |
| <i>relates to</i> | <a href="#">SFT-48</a> | Verify if we can add a location to a post | Backlog |

#### Web Link

|                                  |        |   |
|----------------------------------|--------|---|
| <i>Affects test execution of</i> | SFT-48 | <a href="https://itfclasses.atlassian.net/plugins/servlet/ac/com.thed.zephyr.je/general-search-test-executions?project.id=10458&amp;issue.id=18482&amp;execution.id=b679c0cf-aaa1-4894-aa8b-b8866d72eadf">https://itfclasses.atlassian.net/plugins/servlet/ac/com.thed.zephyr.je/general-search-test-executions?project.id=10458&amp;issue.id=18482&amp;execution.id=b679c0cf-aaa1-4894-aa8b-b8866d72eadf</a> |
|----------------------------------|--------|---|



## [SFT-50] Verify is we can add a comment to a Tweet

Created: 02/Jun/24 10:23 PM - Updated: 02/Jun/24 10:30 PM

|                            |                  |                  |            |
|----------------------------|------------------|------------------|------------|
| <b>Status:</b>             | Backlog          |                  |            |
| <b>Project:</b>            | ST4_Florin Tugui |                  |            |
| <b>Component/s:</b>        | None             |                  |            |
| <b>Fix Version/s:</b>      | None             |                  |            |
| <b>Type:</b>               | Test             | <b>Priority:</b> | Medium     |
| <b>Reporter:</b>           | IT Factory       | <b>Assignee:</b> | Unassigned |
| <b>Resolution:</b>         | Unresolved       | <b>Votes:</b>    | 0          |
| <b>Labels:</b>             | None             |                  |            |
| <b>Original Estimate:</b>  | Not Specified    |                  |            |
| <b>Remaining Estimate:</b> | Not Specified    |                  |            |
| <b>Time Spent:</b>         | Not Specified    |                  |            |

### Description

#### Preconditions:

Internet connection.

We click on the "<http://www.twitter.com/signup> " link in any browser on the desktop.

**Twitter** main account created

Logged into your user account,

| Test Step  | Test Data | Expected Result                                |
|--|-----------|--|
| 1. Go to <a href="https://twitter.com/">https://twitter.com/</a> and click "Log in", Click Log in. Enter your phone, email, or username and the password |           |  |
| 2. Find the tweet that you want to quote and click on the "Retweet" icon (the two arrows in a box)   |           |  |
| 3. A new window will pop up with the original tweet and a comment box.   |           |  |
| 4. You can add your own comment or thoughts to the tweet in this box.  |           |  |
| 5. Click on the "Tweet" button to post your quoted tweet.  |           | Comment on a Tweet has been successfully added |

| Version | Test Cycle               | Status  | Defects | Executed By | Executed On        |
|---------|--------------------------|---------|---------|-------------|--------------------|
| v1.0    | Add a comment to a Tweet | PASS    |         | IT Factory  | 02/Jun/24 10:29 PM |
|         |                          | 1. PASS |         |             | 02/Jun/24 10:29 PM |
|         |                          | 2. PASS |         |             | 02/Jun/24 10:29 PM |
|         |                          | 3. PASS |         |             | 02/Jun/24 10:29 PM |
|         |                          | 4. PASS |         |             | 02/Jun/24 10:29 PM |
|         |                          | 5. PASS |         |             | 02/Jun/24 10:29 PM |

| Links      |                       |                         |         |
|------------|-----------------------|-------------------------|---------|
| Relates    |                       |                         |         |
| relates to | <a href="#">SFT-3</a> | Create and manage posts | Backlog |



## [SFT-51] Verify if we can reply to a message

Created: 02/Jun/24 10:32 PM - Updated: 02/Jun/24 10:33 PM

**Status:** Backlog  
**Project:** ST4\_Florin Tugui  
**Component/s:** None  
**Fix Version/s:** None

**Type:** Test  
**Reporter:** IT Factory  
**Resolution:** Unresolved  
**Labels:** None  
**Original Estimate:** Not Specified  
**Remaining Estimate:** Not Specified  
**Time Spent:** Not Specified

**Priority:** Medium  
**Assignee:** Unassigned  
**Votes:** 0

### Description

#### Preconditions:

Internet connection.

We click on the "<https://www.ebay.com/>" link in any browser on the desktop.

Ebay main account created

| Test Step  | Test Data | Expected Result                         |
|--|-----------|---|
| 1. We click on the " " link in any browser on the desktop.   |           |   |
| 2. Enter your phone, email, or username and the password and click Login                                   |           |   |
| 3. From your feedback profile - opens in new window or tab page, find the feedback you'd like to reply to. |           |   |
| 4. Select Reply from the Action column.  |           |   |
| 5. Enter your reply, then select Leave Reply.  |           | You replied to the message successfully |

| Version | Test Cycle         | Status  | Defects | Executed By | Executed On        |
|---------|--------------------|---------|---------|-------------|--------------------|
| V2.0    | Reply to a message | PASS    |         | IT Factory  | 02/Jun/24 10:38 PM |
|         |                    | 1. PASS |         |             | 02/Jun/24 10:38 PM |
|         |                    | 2. PASS |         |             | 02/Jun/24 10:38 PM |
|         |                    | 3. PASS |         |             | 02/Jun/24 10:38 PM |
|         |                    | 4. PASS |         |             | 02/Jun/24 10:38 PM |
|         |                    | 5. PASS |         |             | 02/Jun/24 10:38 PM |

### Links

#### Relates

relates to [SFT-27](#) Manage messages Backlog



## [SFT-52] Verify if we can Login in Ebay account

Created: 02/Jun/24 10:42 PM - Updated: 02/Jun/24 10:43 PM

**Status:** Backlog  
**Project:** ST4\_Florin Tugui  
**Component/s:** None  
**Fix Version/s:** None

**Type:** Test  
**Reporter:** IT Factory  
**Resolution:** Unresolved  
**Labels:** None  
**Original Estimate:** Not Specified  
**Remaining Estimate:** Not Specified  
**Time Spent:** Not Specified

**Priority:** Medium  
**Assignee:** Unassigned  
**Votes:** 0

### Description

#### Preconditions:

Internet connection.

We click on the "<https://www.ebay.com/> " link in any browser on the desktop.

Ebay main account created

| Test Step   | Test Data | Expected Result                              |
|---|-----------|--|
| 1. Go to "https://www.ebay.com/ " link in any browser on the desktop. |           |  |
| 2. Tap the Menu icon in the top right-hand corner of the screen.      |           |  |
| 3. Tap Log In.  |           |  |
| 4. Enter your email address or username.                              |           |  |
| 5. Enter your password.   |           |  |
| 6. Tap Log in.  |           | Logging into your Ebay account was a success |

| Version | Test Cycle                | Status  | Defects | Executed By | Executed On        |
|---------|---------------------------|---------|---------|-------------|--------------------|
| V2.0    | Login in the Ebay account | PASS    |         | IT Factory  | 02/Jun/24 10:48 PM |
|         |                           | 1. PASS |         |             | 02/Jun/24 10:48 PM |
|         |                           | 2. PASS |         |             | 02/Jun/24 10:48 PM |
|         |                           | 3. PASS |         |             | 02/Jun/24 10:48 PM |
|         |                           | 4. PASS |         |             | 02/Jun/24 10:48 PM |
|         |                           | 5. PASS |         |             | 02/Jun/24 10:48 PM |
|         |                           | 6. PASS |         |             | 02/Jun/24 10:48 PM |

### Links

#### Relates

relates to [SFT-24](#) Create user account Backlog