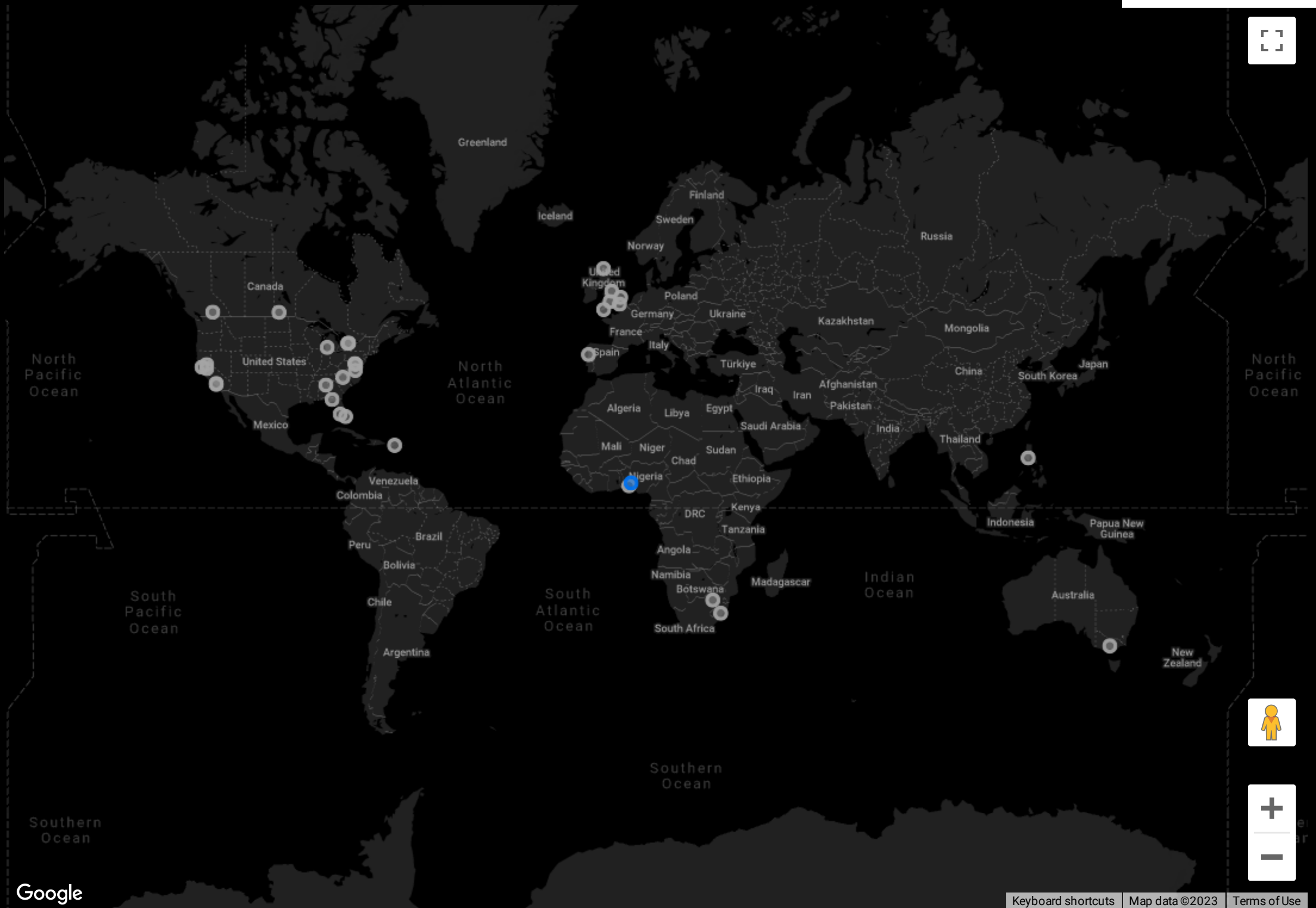
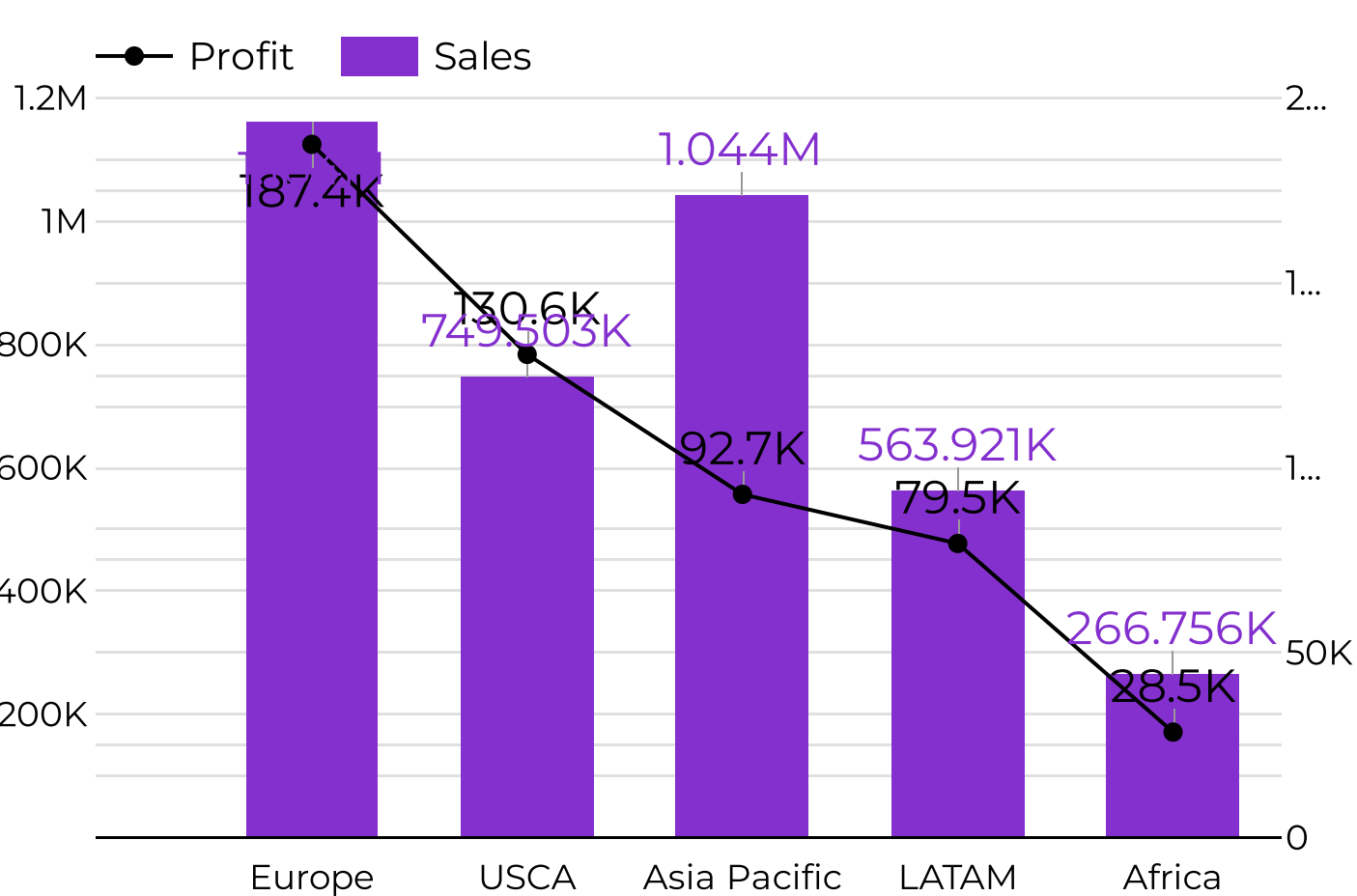


| Sub-Category | | subcat | Sales ▾ |
|-----------------|-------------|-------------|--------------|
| 1. | Phones | PHONES | 1,706,824.14 |
| 2. | Copiers | COPIERS | 1,509,436.27 |
| 3. | Chairs | CHAIRS | 1,501,681.76 |
| 4. | Bookcases | BOOKCASES | 1,466,572.24 |
| 5. | Storage | STORAGE | 1,126,812.97 |
| 6. | Appliances | APPLIANCES | 1,010,535.52 |
| 7. | Machines | MACHINES | 779,060.07 |
| 8. | Tables | TABLES | 757,041.92 |
| 9. | Accessories | ACCESSORIES | 749,237.02 |
| 1... | Binders | BINDERS | 461,869.39 |
| 11. | Furnishings | FURNISHINGS | 385,155.97 |
| 1... | Art | ART | 371,613.15 |
| 1... | Supplies | SUPPLIES | 242,811.13 |
| 1... | Paper | PAPER | 241,787.53 |
| 1... | Envelopes | ENVELOPES | 169,217.49 |
| 1... | Fasteners | FASTENERS | 89,495.05 |
| 1... | Labels | LABELS | 73,350.28 |
| 1 - 17 / 17 < > | | | |


| Segment ▾ | | Avg-sales | Mini-Sales | max-sales |
|---------------|-------------|-----------|------------|-----------|
| 1. | Home Office | 247.23 | 0.99 | 22,638.48 |
| 2. | Corporate | 247.89 | 0.56 | 17,499.95 |
| 3. | Consumer | 245.42 | 0.44 | 13,999.96 |
| 1 - 3 / 3 < > | | | | |

| Concatenate | | | Sales ▾ |
|----------------|--------------------|--------------------------|-----------|
| 1. | Sean Miller | JacksonvilleSouthern US | 23,661.23 |
| 2. | Tamara Chand | LafayetteCentral US | 18,336.74 |
| 3. | Raymond Buch | SeattleWestern US | 14,052.48 |
| 4. | Tom Ashbrook | New York CityEastern ... | 13,723.5 |
| 5. | Becky Martin | San AntonioCentral US | 10,539.9 |
| 6. | Hunter Lopez | NewarkEastern US | 10,499.97 |
| 7. | Sanjit Chand | MinneapolisCentral US | 9,900.19 |
| 8. | Adrian Barton | DetroitCentral US | 9,892.74 |
| 9. | Barry Franz | GorakhpurSouthern Asia | 9,266.58 |
| 10. | Bill Shonely | LakewoodEastern US | 9,135.19 |
| 11. | Vivek Grady | ThiruvananthapuramSou... | 9,031.89 |
| 12. | Sanjit Engle | ArlingtonSouthern US | 8,805.04 |
| 13. | Christopher Conant | PhiladelphiaEast... | 8,539.02 |
| 14. | Ken Lonsdale | San FranciscoWestern ... | 8,319.29 |
| 15. | Grant Thornton | BurlingtonSouthern ... | 8,167.42 |
| 16. | Patrick Jones | PratoSouthern Europe | 7,958.58 |
| 17. | Peter Fuller | New York CityEastern US | 7,678.23 |
| 18. | Susan Pistek | BochumWestern Europe | 7,629.11 |
| 19. | Carol Adams | FullEastern Asia | 7,507.56 |
| 1 - 25 / 24948 | | | < > |





Category: Offic... (1) ▼



JOLLY SUPERSTORE 2022 SALES/PROFIT REPORT

Sales
160.6

Profit
17.6K

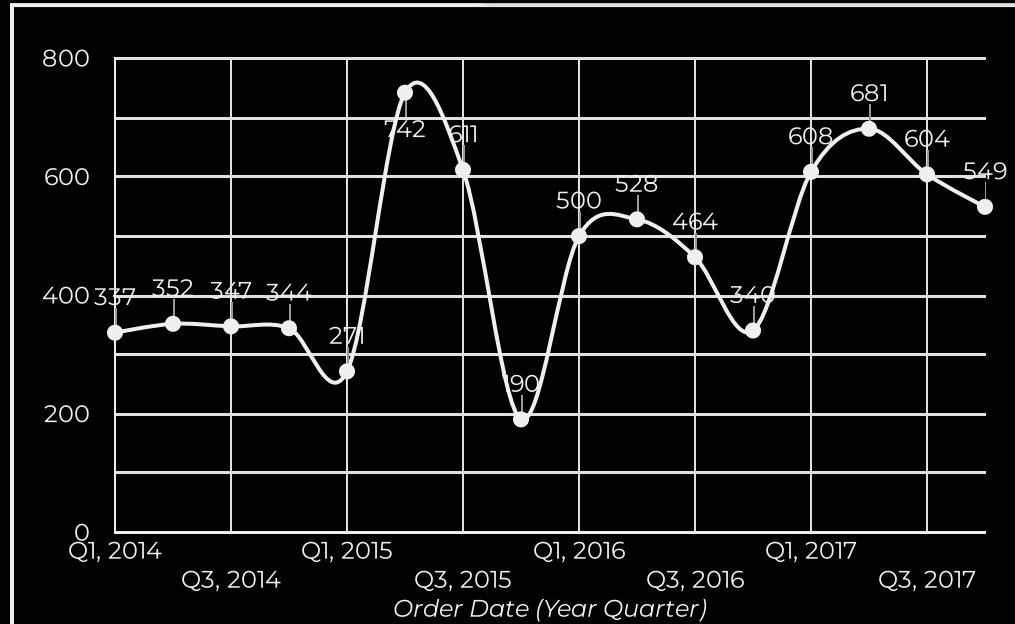
Quantity
1.2K

Discount
36.6

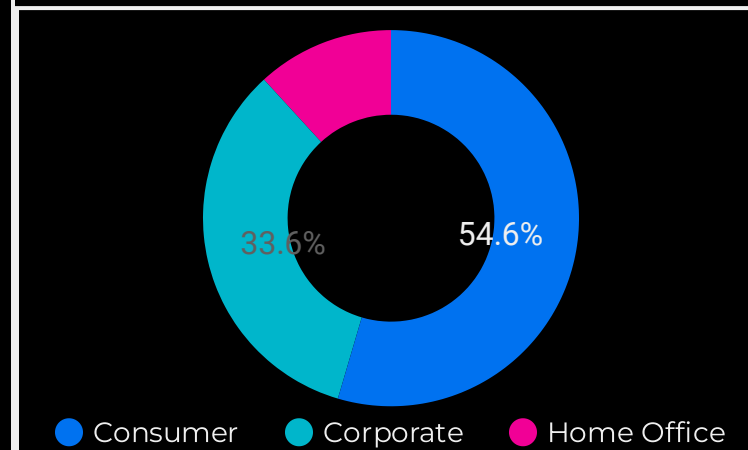
Sub-Catego... Profit

| | | | |
|----|-------------|-------|-------------|
| 1. | Bookcases | 12.5K | <div></div> |
| 2. | Chairs | 8.5K | <div></div> |
| 3. | Furnishings | 3.9K | <div></div> |
| 4. | Tables | -7.4K | <div></div> |

Country: Ger... (1) ▼



PROFIT VS SEGMENT



| Category / Sales | |
|------------------|------------|
| Segment | Furniture |
| Consum... | 78,739.05 |
| Corporate | 46,365.98 |
| Home Of... | 35,528.42 |
| Grand... | 160,633.45 |

