



Overall



Vehicle Type



Revenue



Cancellation



Ratings

### Date

Date

Select all

01  
November  
2023

02  
November  
2023

03  
November  
2023

04  
November  
2023

### Area Coverage(KM)

1.57M

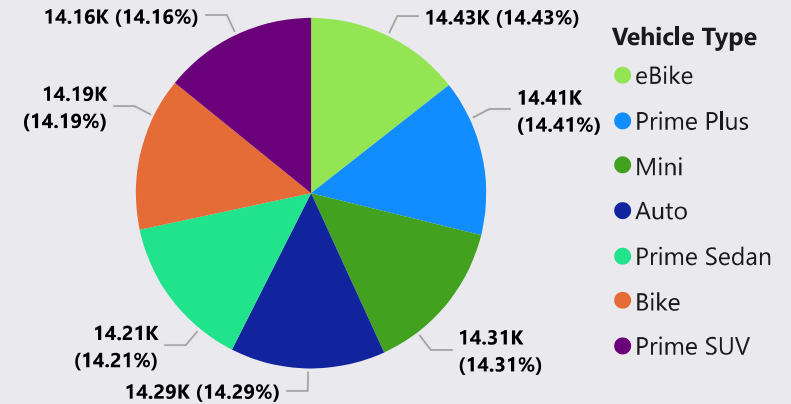
Sum of Ride Distance

### Total Booking Value

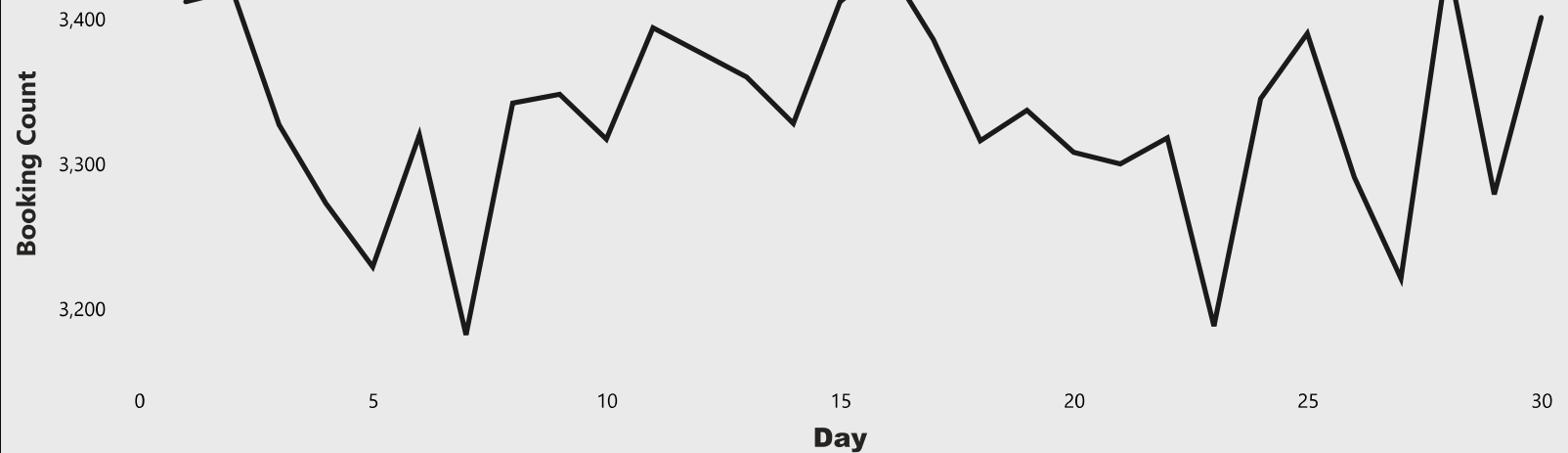
47.90M

50.00M

### Booking By Vehicle



### Ride Volume Over Time





Overall



Vehicle Type



Revenue




Cancellation



Ratings

## RIDE SUMMARY BASED ON VEHICLES

Vehicle Type	Total Booking Count	Success Booking Value	Avg. Distance Travelled(KM)	Total Distance Travelled(KM)
 Prime Sedan	14210	6.73M	25.62	221.88K
 Prime SUV	14161	6.77M	25.56	222.71K
 Prime Plus	14413	6.92M	25.55	226.80K
 Mini	14310	6.89M	25.26	224.43K
 Auto	14285	6.86M	25.55	224.02K
 Bike	14188	6.76M	25.52	223.77K
 E-Bike	14433	6.97M	25.30	227.03K



# OLA



Overall



Vehicle Type



Revenue



Cancellation



Ratings

## Total Revenue

# 47.90M

Sum of Booking Value

## Most Revenue Day

08 November 2023

# 1.65M

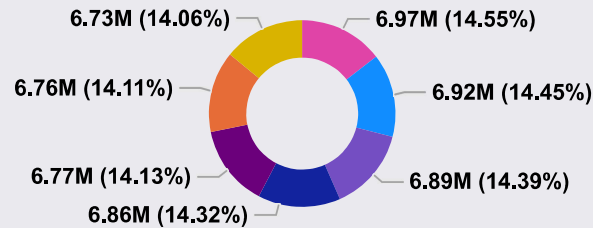
## Average Booking Amount

# 776.96

Average of Booking Value

## Revenue by Vehicle Type

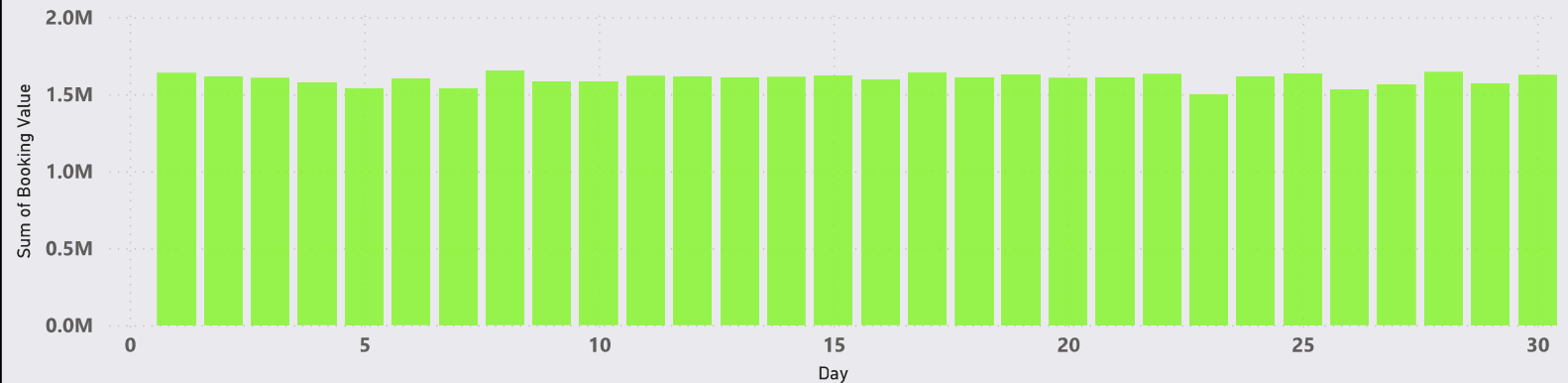
● eBike ● Prime Plus ● Mini ● Auto ● Prime SUV ● Bike ● Prime Sedan



## TOP 5 Bookings

Booking ID	Sum of Booking Value
BID9958121	2,858.12
BID3015873	2,820.54
BID2343419	2,757.94
BID1215966	2,751.24
BID3553224	2,738.95

## Booking Value by Day





Overall



Vehicle Type



Revenue

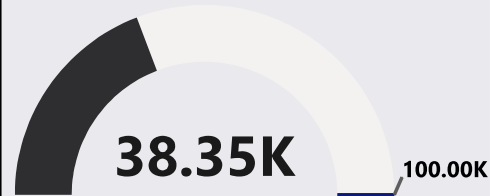


Cancellation



Ratings

### Cancelled Bookings



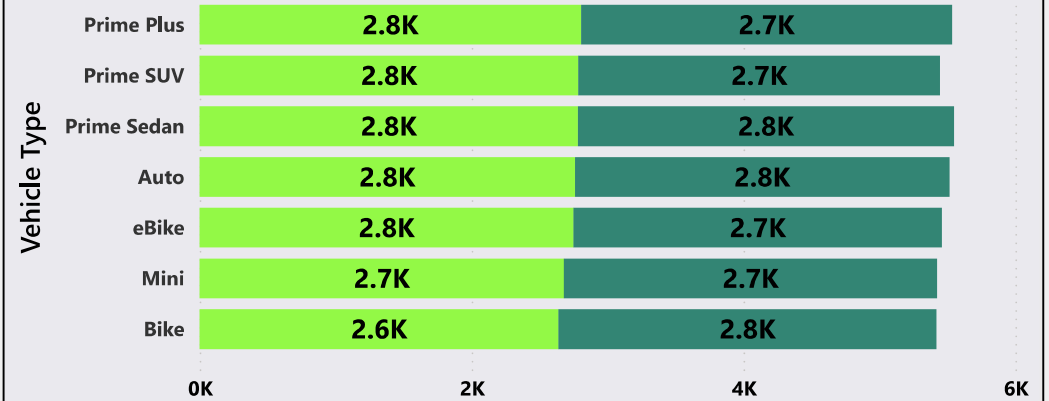
Date

01-11-2023

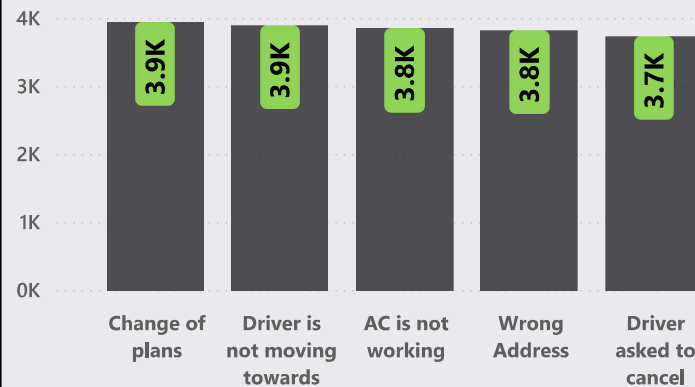
30-11-2023

### Cancellation Status

Sum of Cancelled Rides by Customer Sum of Cancelled Rides by Driver

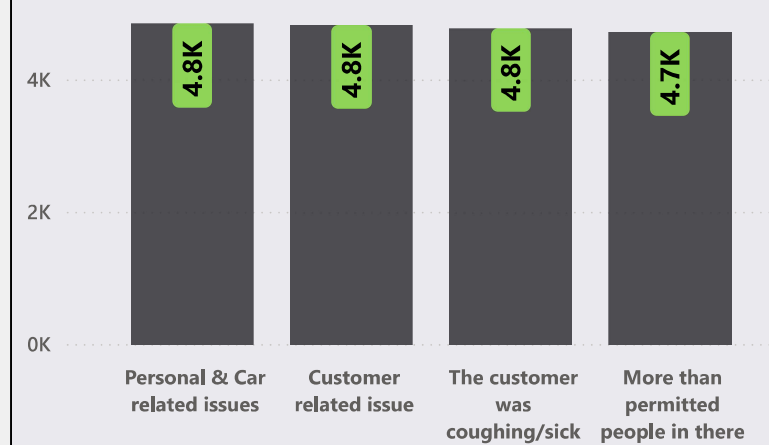


### Cancellation By Customer



Reason for cancelling by Customer

### Cancellation By Driver



Reason for cancelling by Driver



Overall



Vehicle Type



Revenue



Cancellation



Ratings

Total Ratings

61.65K

Average Customer Rating

4.00

Average Driver Rating

4.00

## Customer Experience -

Prime Sedan	Prime SUV	Prime Plus	Mini	Auto	Bike	E-Bike
4.01	4.00	4.00	3.99	4.01	4.01	4.00

## Driver Experience -

Prime Sedan	Prime SUV	Prime Plus	Mini	Auto	Bike	E-Bike
4.01	3.99	4.00	4.00	4.00	4.00	3.98

CTAT - AVG Arrival Time Taken By  
Customer(Minutes)

15.02

VTAT - AVG Arrival Time Taken By  
Vehicle(Minutes)

8.51