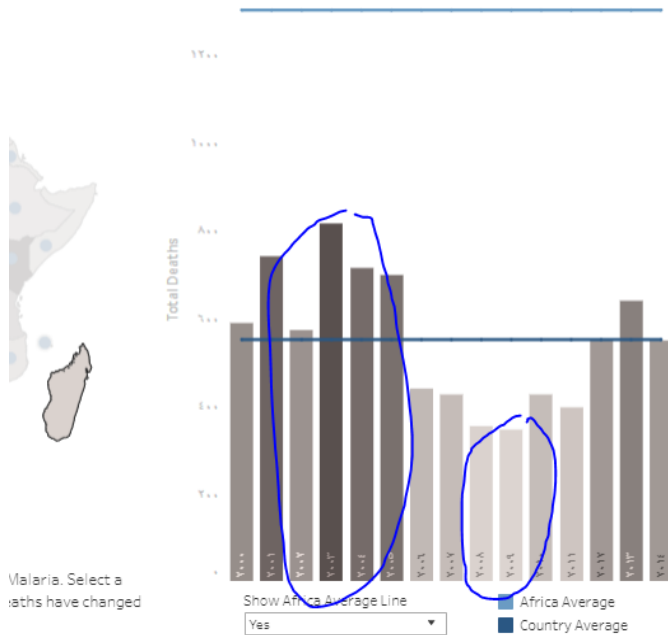


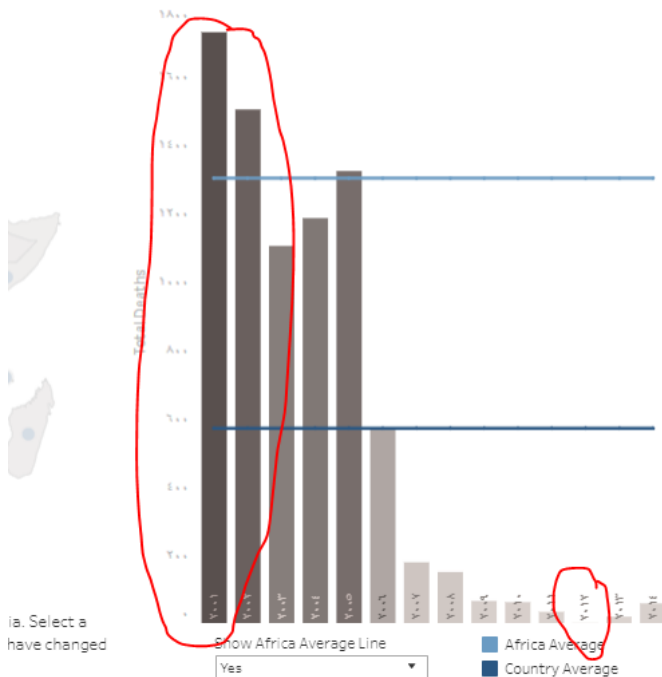
How have the number of malaria deaths changed over time in Madagascar?



From this dashboard, I clicked on Madagascar on the map and it shows from 2000-2005 deaths due to malaria more than the average of the country. In 2003 the highest number of deaths.

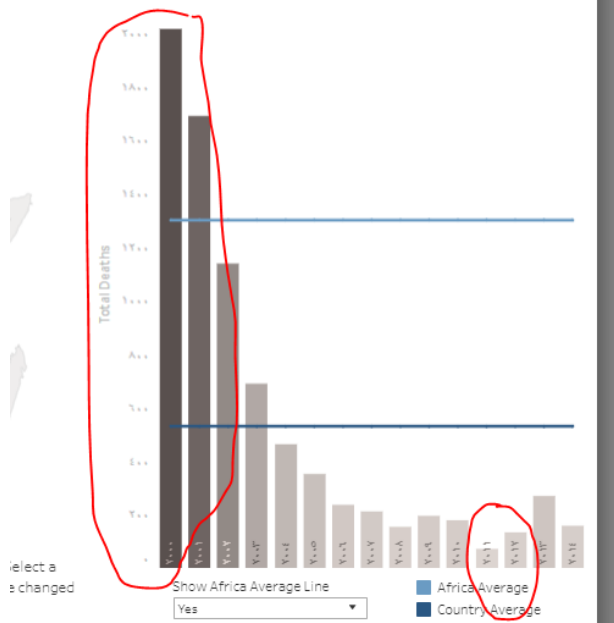
Generally deaths on Madagascar are less than the average of deaths on Africa.

How have the number of malaria deaths changed over time in Namibia?



From this dashboard, I clicked on Namibia on the map and it shows from 2001 the highest number of deaths and exceeded the average of deaths on Africa but in 2013 almost there is no death due to malaria.

How have the number of malaria deaths changed over time in Gabon?



From this dashboard, I clicked on Gabon on the map and it shows on 2000 the largest number of deaths and exceeded the average of deaths on Africa. 2004-2014 deaths were reduced. The average number of death on Gabon almost 533