

E-commerce Revenue Insights Dashboard

Total Revenue

69.5M

Total Orders

50.0K

Average Order Value

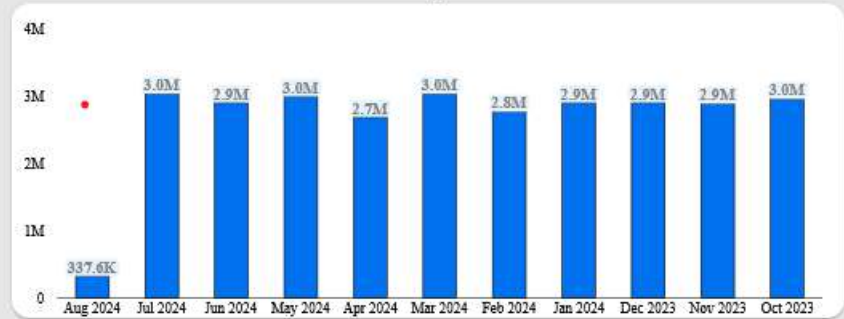
1.4K

OrderDate

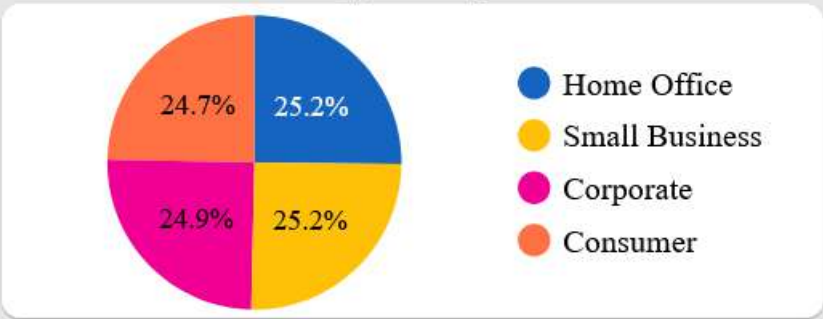
CustomerSegment

ProductCategory

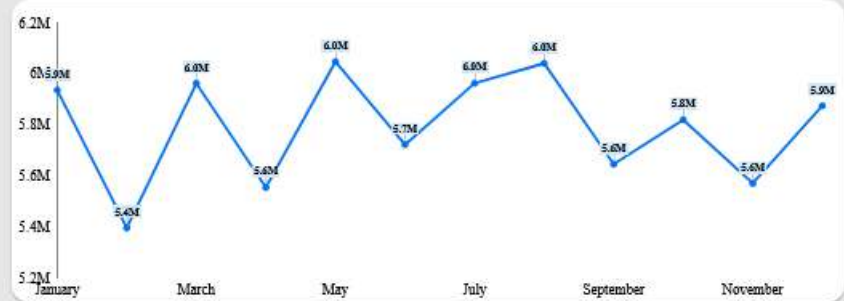
Total Sales per Month



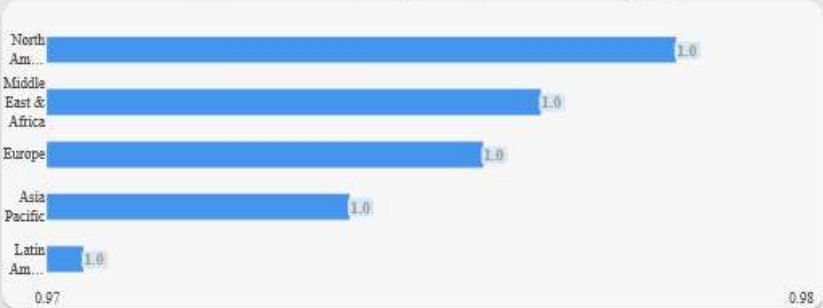
Customer Segments by Total Sales:



Monthly Sales Trend



Sales Breakdown by Product Category



Order and Customer Analysis

AVG Shipping Cost

27.5

AVG Orders per Customer

10.0

AVG Shipping Time

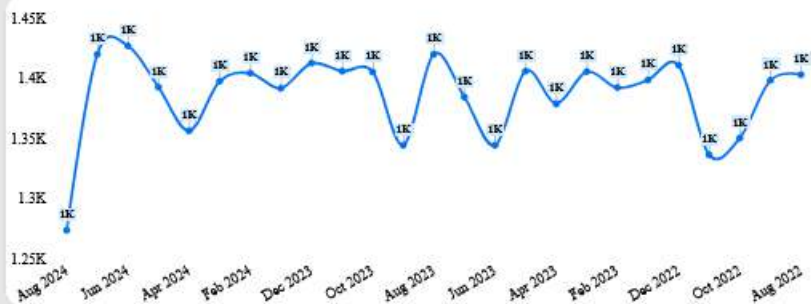
14.5

PaymentMethod ▾

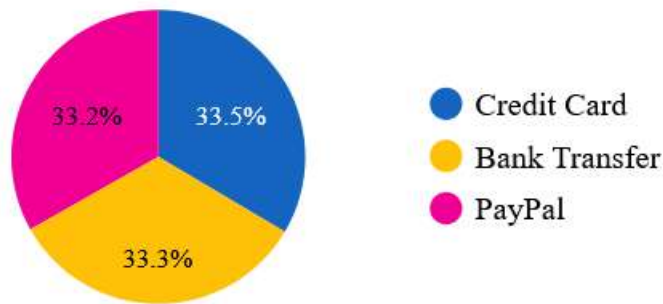
Region ▾

Discount Range ▾

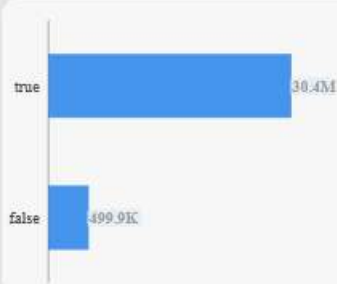
Average Order Value per Month



Order Distribution by Payment Method



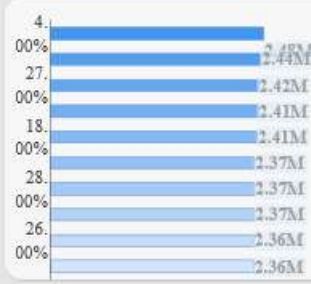
Sales Breakdown by Product Category



Average Order Value by Payment Method



Discount vs Sales Volume



Fulfillment and Logistics Performance

Order Fulfillment Rate

1.0

Average Processing Time

14.5

Average Shipping Cost

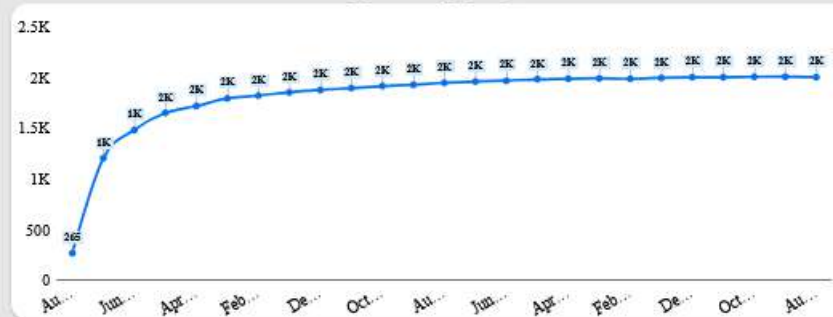
27.5

ProductCategory

Region

ShipDate

Average Shipping Time



Average Shipping Cost by Region



Sales Distribution by Region



Sales Distribution by Region



Product Insights and Inventory Management

Product Revenue

69.5M

AVG Quantity per Order

5.5

Total Quantity Sold

274.8K

ProductCategory

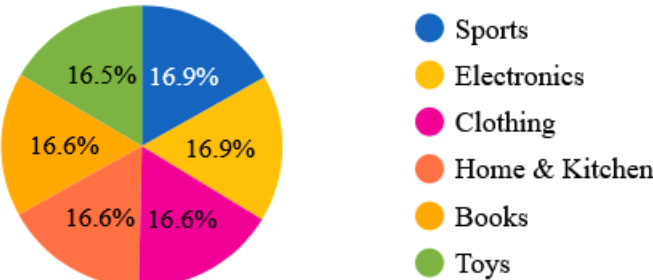
CustomerSegment

Seasonal Product Performance

	ProductID	Month Name	TotalPrice
1.	fffed9aa-b67b-4112-8504-786e370a4ab7	December	489.8
2.	fffd07c-b215-4775-8527-c7193351a200	December	462.2
3.	fffab38a-a0f4-452d-9c84-af6c21354d32	September	93
4.	ff94ce7-5bfe-4d8d-b392-105372e4ae3b	April	1.1K
5.	fffc5a3-6d06-4c9f-bfd8-c6f3991bf004	August	103
6.	ff7cb8c-3332-4433-85ab-de4558cef07c	September	351
7.	ff709cf-a747-4177-b269-428d1fe70ce	December	355.8
8.	ff66901-0dbc-497e-8fa0-bf8217833289	June	977
9.	ff5a61f-a7c6-44ad-8081-7d29179b2e73	January	2K
10.	ff503fc-72cd-4d74-b9b2-560be8c8a617	April	2K
11.	ff39de9-f3a9-43da-94c1-6c5ff47cc6da	May	365.4
12.	ff08898-6bc3-4a72-9ce9-03eab38ab8af	June	1.2K
13.	ff084d3-de63-4bd9-9aa1-6081774556ad	March	422.7
14.	ffedfd85-dbc6-4578-be70-fb09e46eb3a4	November	101.1
15.	ffed1b77-155b-4396-8418-124cc0a4ea08	October	4.4K
16.	ffec54fc-6ede-45de-9d77-a9918faceb0e	August	498.4
17.	ffeb8e88-881e-4a96-923c-834b50bb4b6a	March	745
18.	ffeb7624-6b31-4b69-819d-4f18fa5a05b1	January	995.7
19.	ffeahd2a-1e97-470a-8ff69-f1e74172793hd	February	2.6K

1 - 100 / 50000

Order Distribution by Payment Method



Products by Revenue

