



Hotel Booking and Revenue Dashboard

Filter by City

All

Filter by Room Type

All

Filter by room class

All

May 22

Jun 22

Jul 22

W
19

W
20

W
21

W
22

W
23

W
24

W
25

W
26

W
27

W
28

W
29

W
30

W
31

Revenue

1.69bn

↑ 0.00

RevPar

7,337

↑ 0.00

DSRN

2,528

→ 0.00

Occupancy %

57.79%

↑ 0.00

ADR

12,696

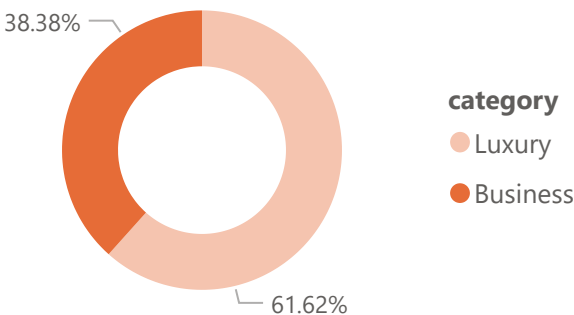
↑ 0.00

Realisation %

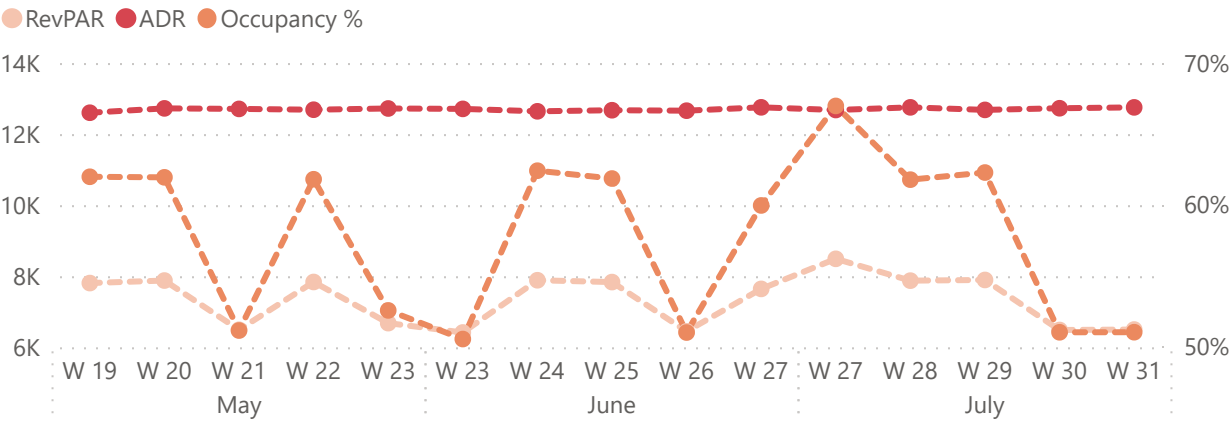
70.14%

↓ 0.00

% Revenue by category

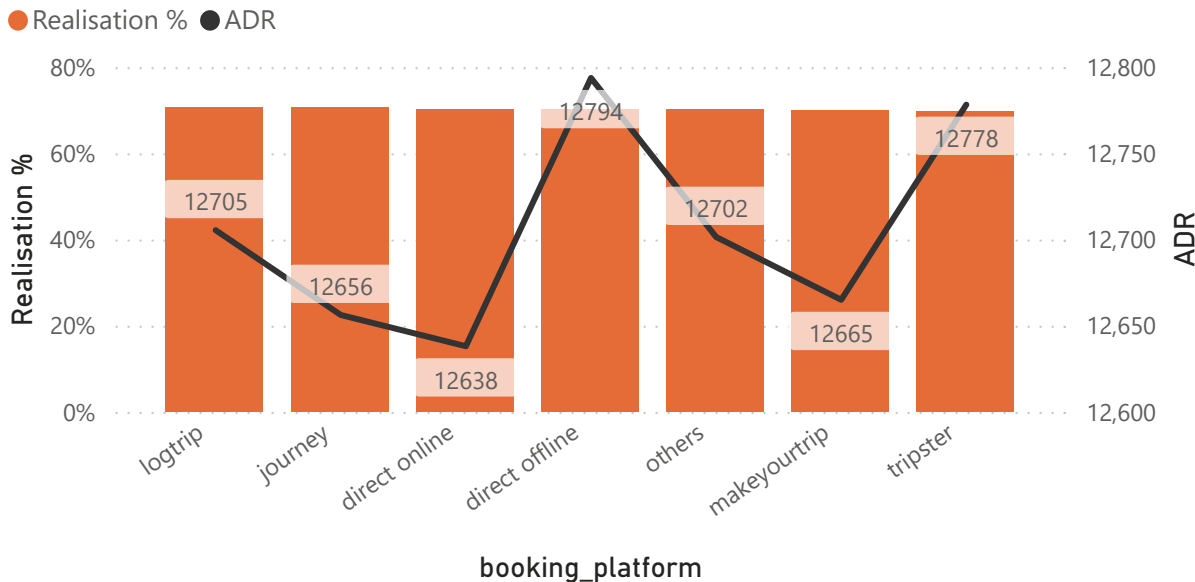


Trend by Key Matrix



	RevPAR	Occupancy %	ADR	Realisation %
Weekday	7,082.53	55.85%	12,682.41	69.94%
Weekend	7,971.63	62.64%	12,725.49	70.59%
Total	7,336.56	57.79%	12,695.75	70.14%

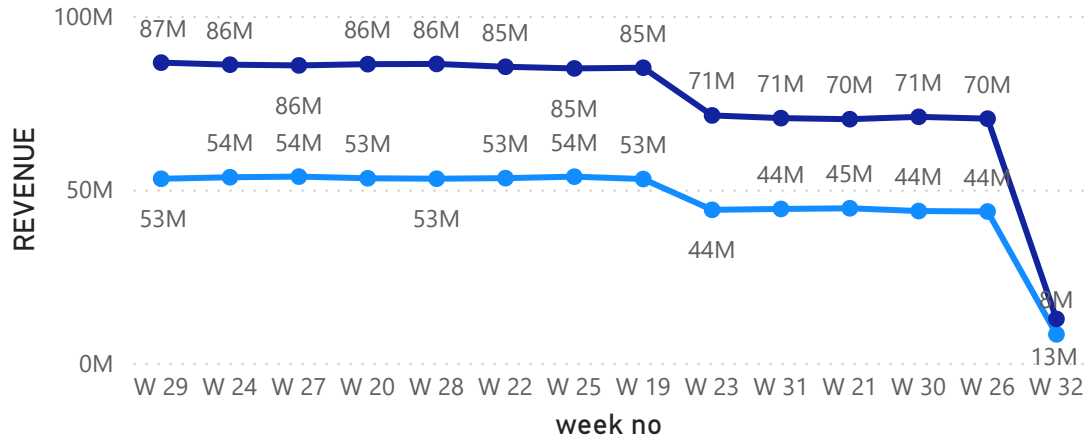
Realisation % and ADR by booking_platform



property_id	property_name	city	REVENUE	RevPAR	Occupancy %	ADR	DSRN	DURN	Realisation %	Cancellation %	Average Rating
16558	Atliq Grands	Delhi	36M	7,525	65.81%	11,436	52	24	70.01%	25.08%	4.25
16559	Atliq Exotica	Mumbai	117M	10,629	65.85%	16,141	121	56	70.39%	24.63%	4.32
16560	Atliq City	Delhi	54M	6,281	53.61%	11,714	95	36	71.20%	24.03%	3.01
16561	Atliq Blu	Delhi	57M	8,612	65.66%	13,115	73	33	69.85%	25.56%	4.28
16562	Atliq Bay	Delhi	56M	6,254	53.40%	11,712	98	36	69.34%	25.24%	3.07
16563	Atliq Palace	Delhi	88M	8,269	66.25%	12,480	117	54	70.02%	25.19%	4.27
17558	Atliq Grands	Mumbai	74M	7,953	53.60%	14,839	102	38	69.91%	25.67%	3.05
17559	Atliq Exotica	Mumbai	93M	10,107	66.09%	15,293	101	47	70.81%	24.04%	4.32
17560	Atliq City	Mumbai	87M	7,763	53.07%	14,629	123	45	69.51%	25.12%	3.04
17561	Atliq Blu	Mumbai	73M	9,447	66.19%	14,271	85	39	70.14%	24.41%	4.30
17562	Atliq Bay	Mumbai	51M	6,803	44.86%	15,167	83	26	69.60%	25.44%	2.37
17563	Atliq Palace	Mumbai	100M	10,592	66.13%	16,016	104	49	70.67%	24.38%	4.29
17564	Atliq Seasons	Mumbai	65M	7,397	44.57%	16,597	97	31	70.59%	24.81%	2.30
18558	Atliq Grands	Hyderabad	46M	5,514	53.38%	10,331	91	34	69.73%	25.07%	3.06
18559	Atliq Exotica	Hyderabad	47M	4,061	44.57%	9,111	128	40	70.57%	24.33%	2.33
18560	Atliq City	Hyderabad	60M	6,068	66.07%	9,185	109	51	70.91%	24.13%	4.26
Total			1688M	7,337	57.79%	12,696	2,528	1,025	70.14%	24.84%	3.62

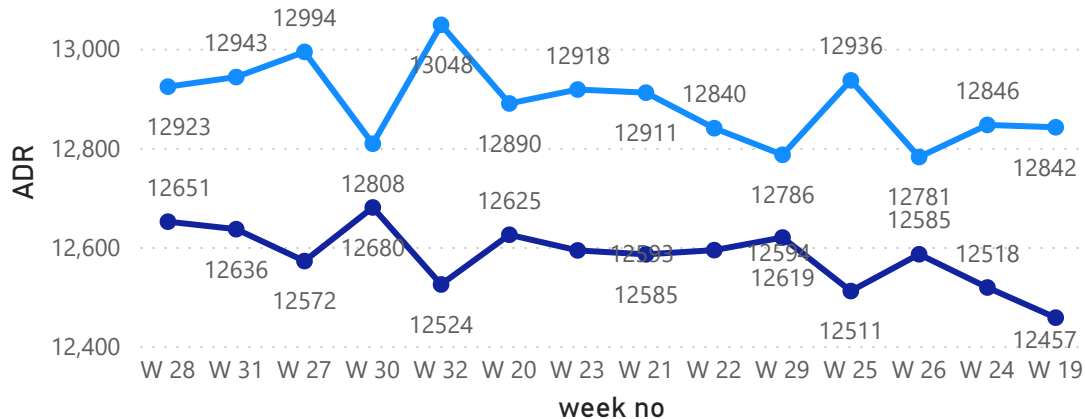
REVENUE by week no and category

category ● Business ● Luxury



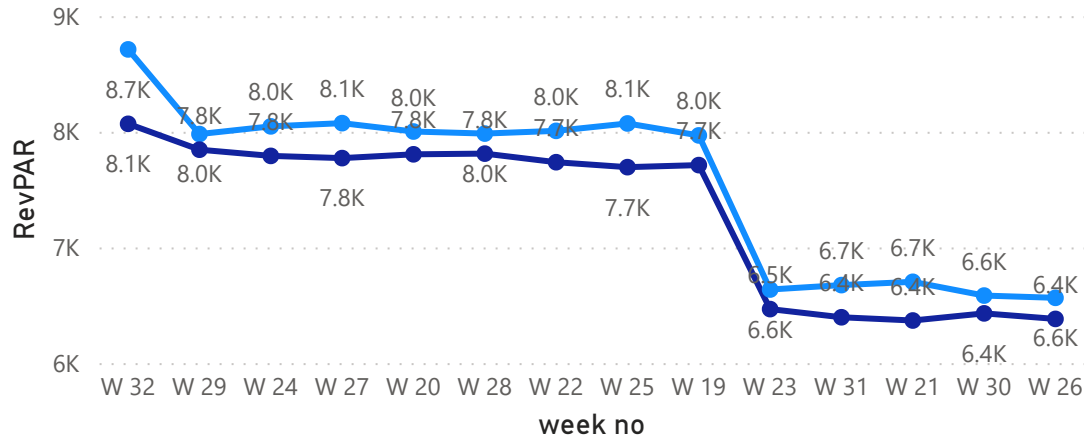
ADR by week no and category

category ● Business ● Luxury



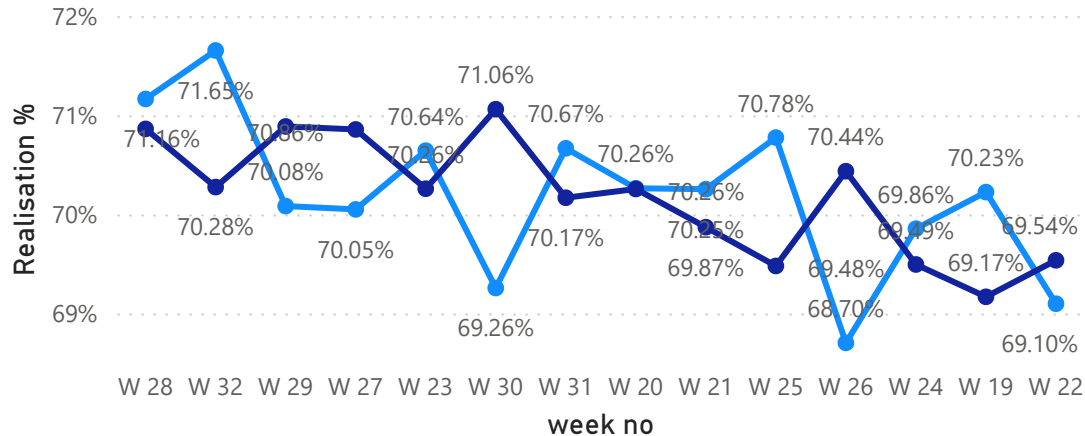
RevPAR by week no and category

category ● Business ● Luxury



Realisation % by week no and category

category ● Business ● Luxury



Occupancy % by week no and category

category ● Business ● Luxury

