



GLOBAL DEBT OVERVIEW



OVERVIEW



COUNTRY



REGIONAL



COMPOSITION

Latest update: 20-Apr-2025 | All Years

FILTERS:

All

All

All

China



BACK



HELP

TOTAL EXTERNAL DEBT

28,719.3bn

(Blank)



DEBT TO GNI RATIO

12.7



DEBT SERVICE RATIO

821.5%

% of exports



COUNTRIES AT HIGH RISK



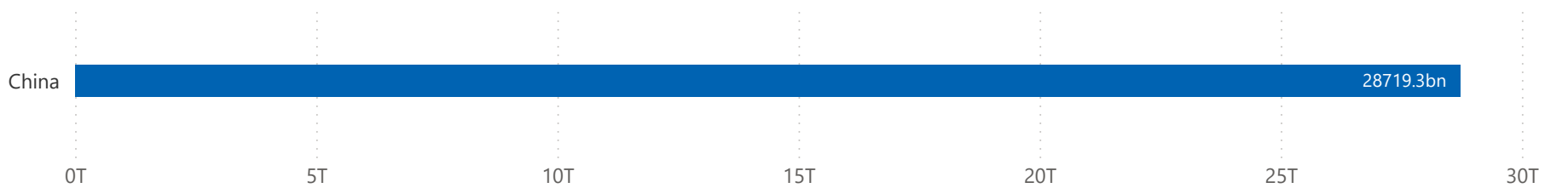
(Blank)

countries with debt-to-GNI ratio exceeding 60%

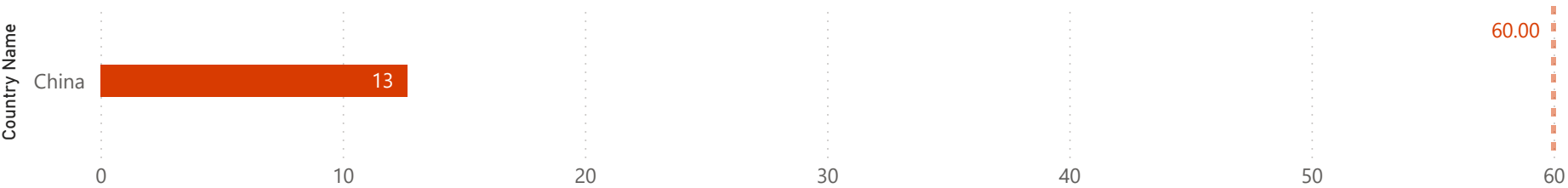
Map Visual



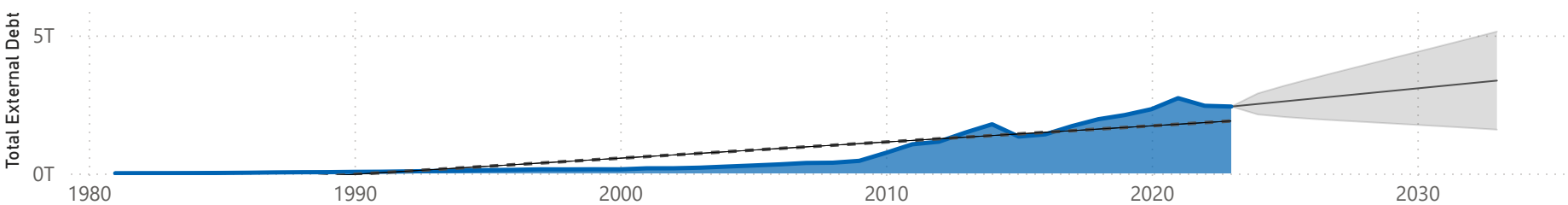
Total External Debt by Country Name



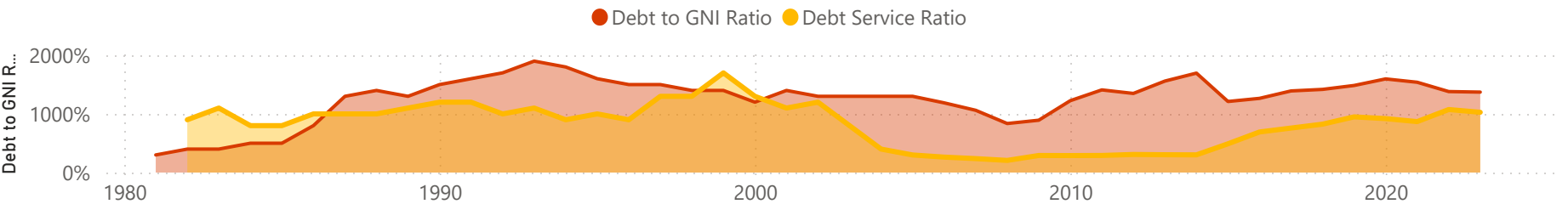
Debt to GNI Ratio by Country Name



Total External Debt by Year



Debt to GNI Ratio and Debt Service Ratio by Year





INTERNATIONAL DEBT STATISTICS DASHBOARD

Data as of April 2025

GLOBAL COUNTRY ANALYSIS

- OVERVIEW
- COUNTRY
- REGIONAL
- COMPOSITION

Latest update: 20-Apr-2025 | All Years

FILTERS:

All

All

All

China

TOTAL EXTERNAL DEBT

28,719.3bn



DEBT TO GNI RATIO

12.7



DEBT SERVICE RATIO

821.5%

% of exports



COUNTRIES AT HIGH RISK

▲ (Blank)

countries with debt-to-GNI ratio exceeding 60%

China



Region: East Asia & Pacific
Income Group: Upper middle...

KEY METRICS

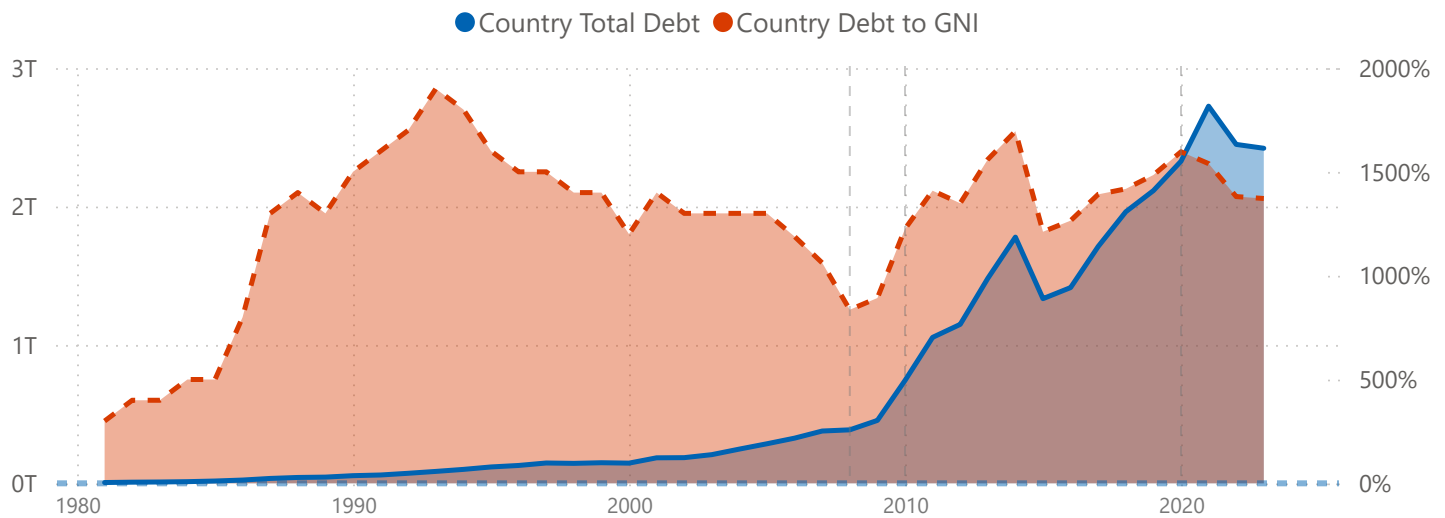
28,719.33bn 54475.76%

Total External Debt Debt to GNI

821.5% (Blank)

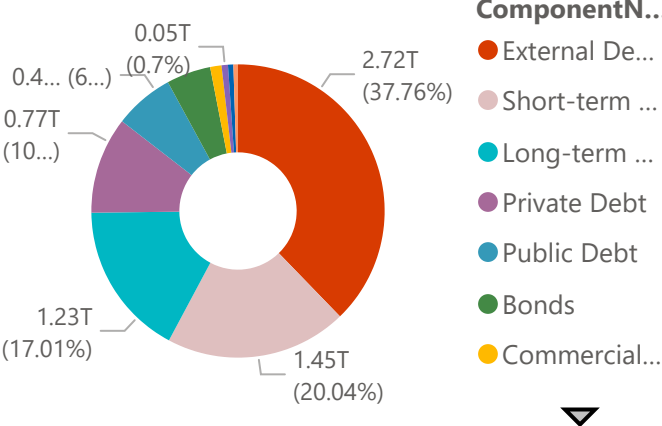
Total External Debt Country Growth in Last 5Y

DEBT TRENDS OVER TIME

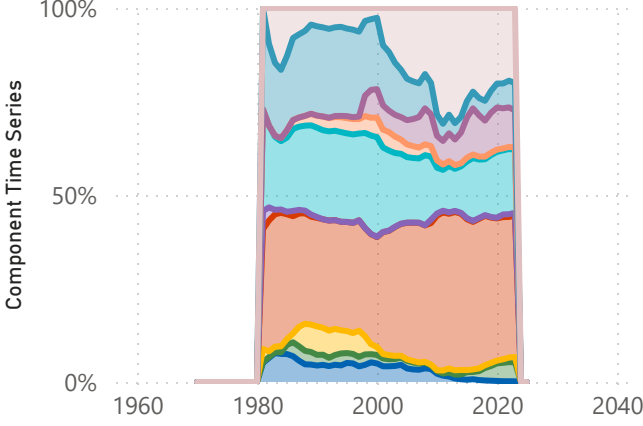


DEBT COMPOSITION

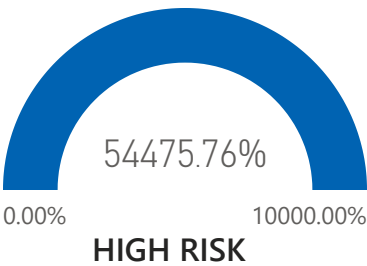
Current Composition



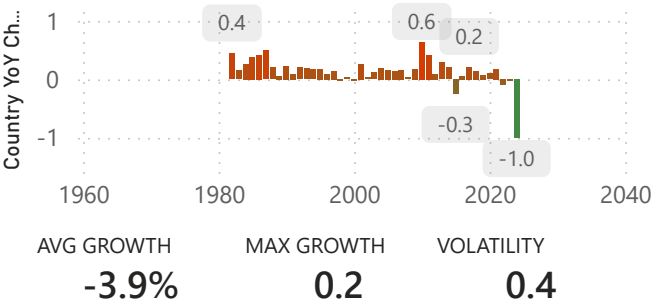
Debt Composition Over Time (%)



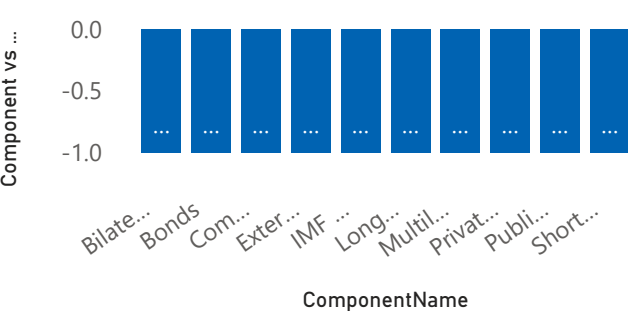
RISK ASSESSMENT



Annual Debt Growth Rate

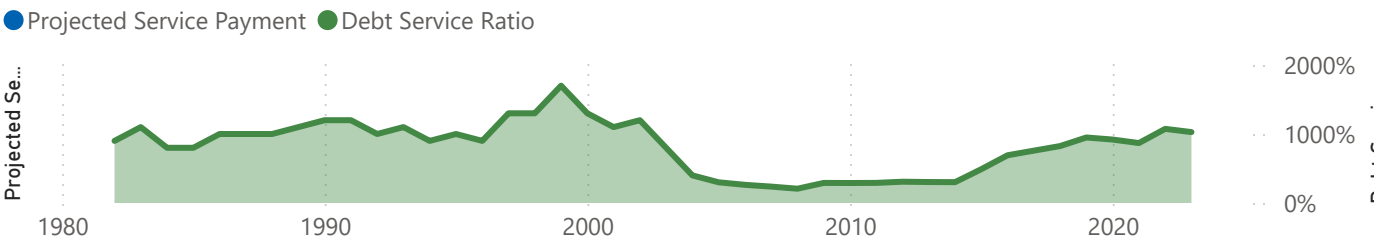


COMPARISON WITH PEERS



DEBT SERVICE TIMELINE & PROJECTION

Projected Service Payment and Debt Service Ratio by Year



VULNERABILITY ASSESMENT

Description	Risk Level Text	First RiskFactor
Composition Risk	Medium Risk	Composition
Currency Risk	Unknown	Currency
Debt to GNI Ratio	High Risk	DebtGNI
5-Year Debt Growth	Unknown	DebtGrowth
Debt Service Ratio	High Risk	DebtService

Year	Total External Debt	Debt to GNI Ratio	Debt Service Ratio	Commercial Bank Debt	Global Benchmark
1970					1,30,75,69,711.7
1971					1,59,60,80,740.4
1972					1,86,47,50,092.6
1973					2,31,00,30,156.3
1974					2,92,13,48,985.6
Total	2,87,19,33,43,30,368.00	12.67	821.45%	90,53,78,20,160.00	

RECOMMENDATIONS

DEBT SUSTAINABILITY

Implement debt reduction strategy to bring debt-to-GNI ratio below sustainable threshold of 60%. Focus on fiscal consolidation and re...

COMPOSITION STRATEGY

Monitor private sector exposure carefully, as private creditors represent 89.9% of total debt and could be less stable during market v...

STRUCTURAL MEASURES

Address structural factors causing debt ratio to exceed regional average by -100.0%. Focus on export competitiveness.