

# IIIT Ranchi Event Management site

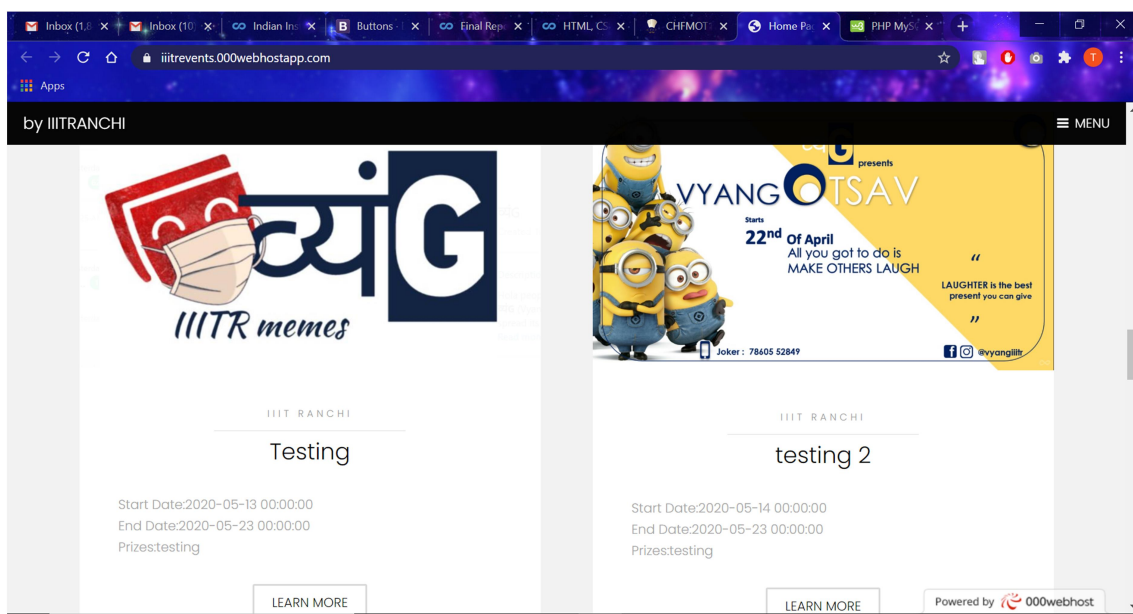
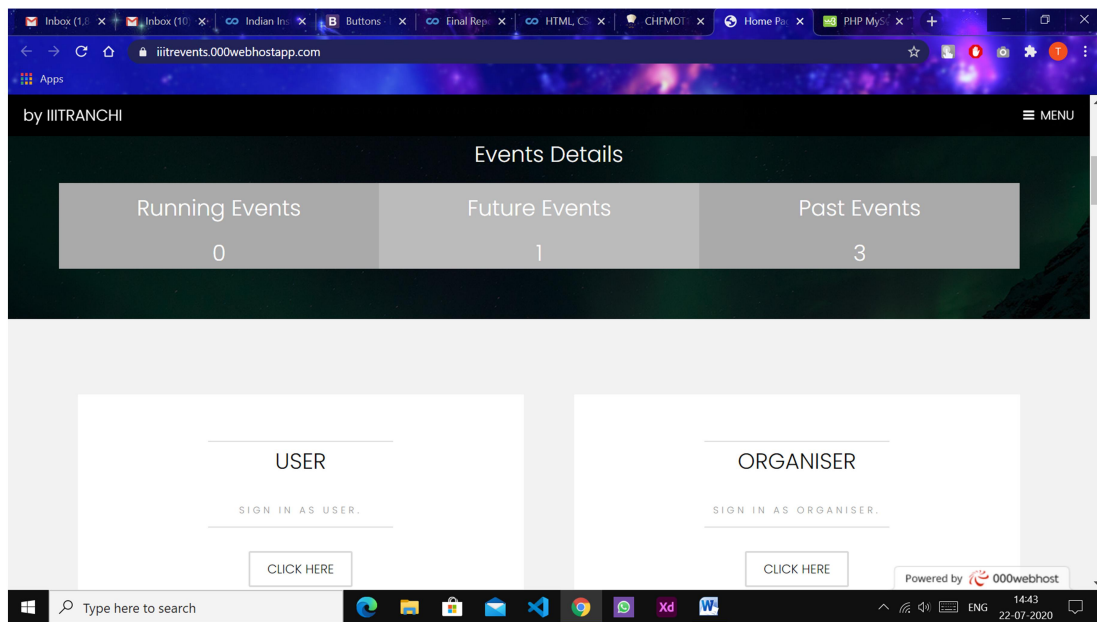
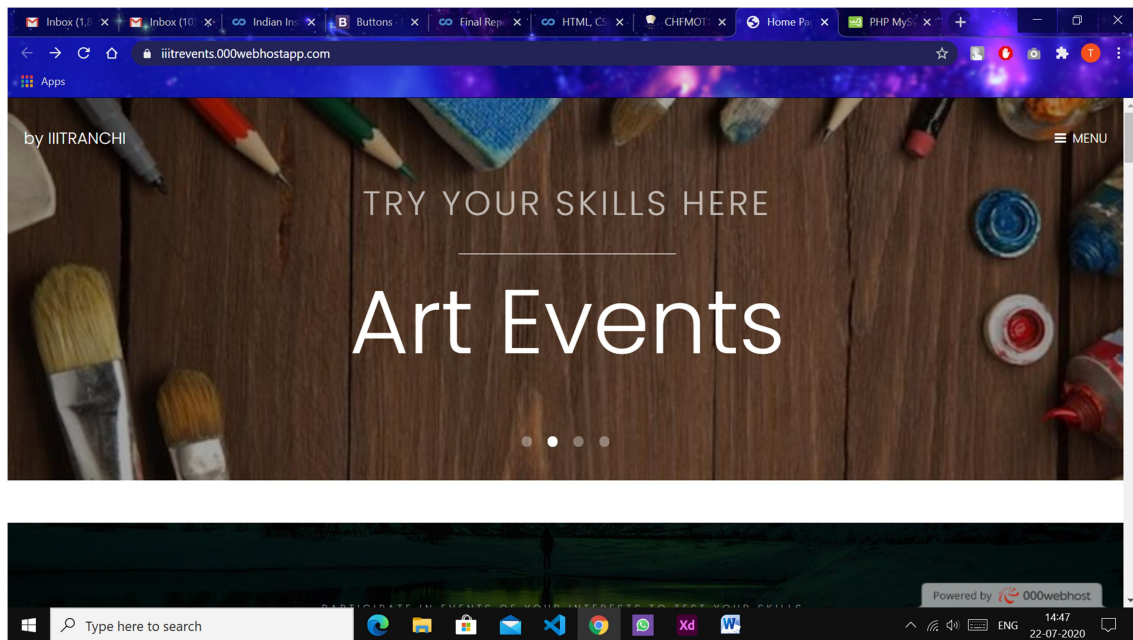
---

## 1. Introduction

- *ORGANISER PORTAL* : Through this site organisers can promote their events/contests.
- *USER PORTAL* : Users can view events ( sorted by running-upcoming-past ) and can register for them and can view stats though dashboard.
- *ADMIN PORTAL* : Through admin portal admin can mark or delete any event . Admin have also access to details of all the organisers and users registered in the database.
- *GUEST PORTAL* : users can also see details of events without signup/signin.

## 2. Design and Implementation.

- This site is built using bootstrap4 using bootstrap css and js classes along with JQuery 3.5.1 plugin.
- Backend is implemented through php.
- Database : Mysql
- Hosting platform : “ 000webhostapp.com”
- Unique visitor count is also added at the bottom of the index.html.
- A comment section is also added for each event so that users can easily communicate with organisers and can solve their queries with organisers/admin/other users.



### 3. Conclusions

- Bootstrap made it very easy to keep the front-end mobile or small screen ready without bothering about it much.
- Short coming of the project : exception handling testing work is pending in the project as of now.
- I've planned to make a chat feature between organisers and admin just like comment section but it will be private . And a feature to allow admin to terminate anyone's account.

### 4. References

- **Project link :** <https://iiitrevents.000webhostapp.com/>
- <https://getbootstrap.com/>
- <https://www.w3schools.com/php/default.asp>
- <https://in.000webhost.com/>