



PIZZA SALES REPORT

Pizza category

All

01-01-2015

31-12-2015



Home



best/worst sellers

BUSIEST DAYS & TIMES

DAYS

Orders are **highest** on
Weekends, **FRIDAYS/SATURDAY**
Evenings

MONTHLY

There are **maximum** orders
from month of
JULY & JANUARY

SALES PERFORMANCE

CATEGORY

Classic Category Contributes to
maximum sales

SIZE

Large Size Pizza Contributes to
maximum Sales



817.86K

Total_revenue



38.31

Average_order_value



21K

Total_orders



50K

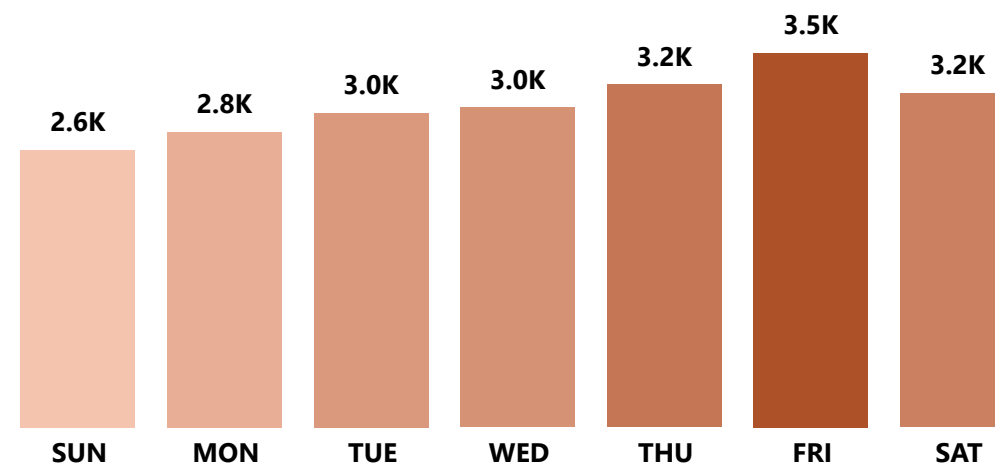
Total_pizza_sold



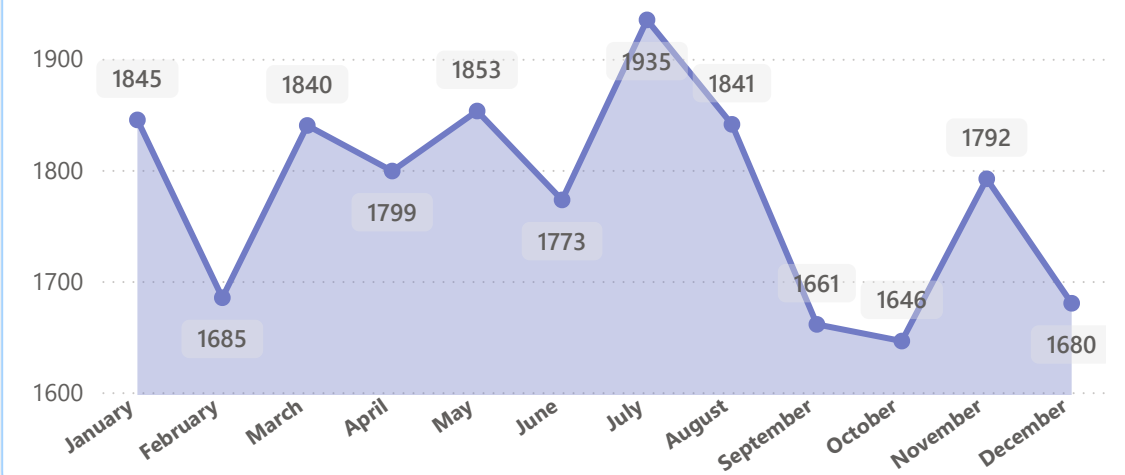
2.32

Avg_pizzas_per_order

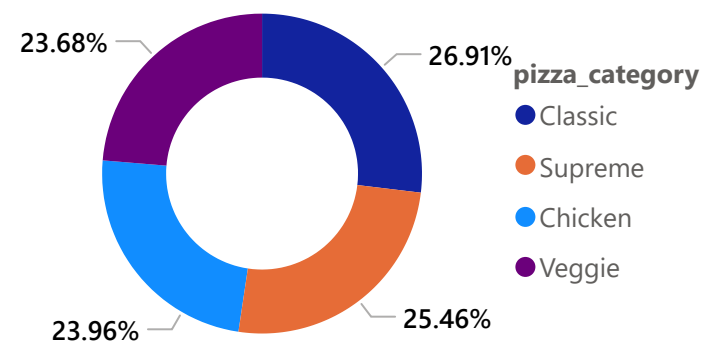
Daily Trends for Total orders



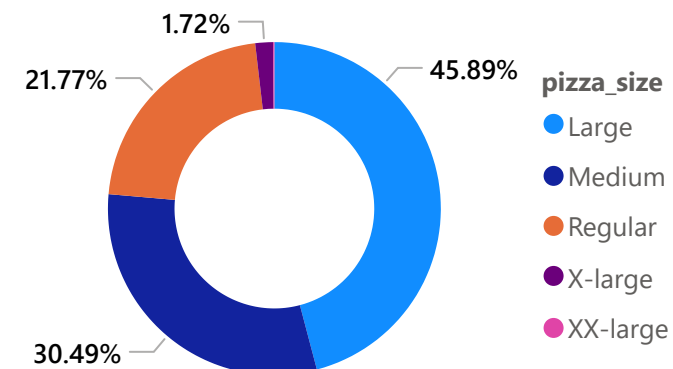
Monthly Trends for a Total orders



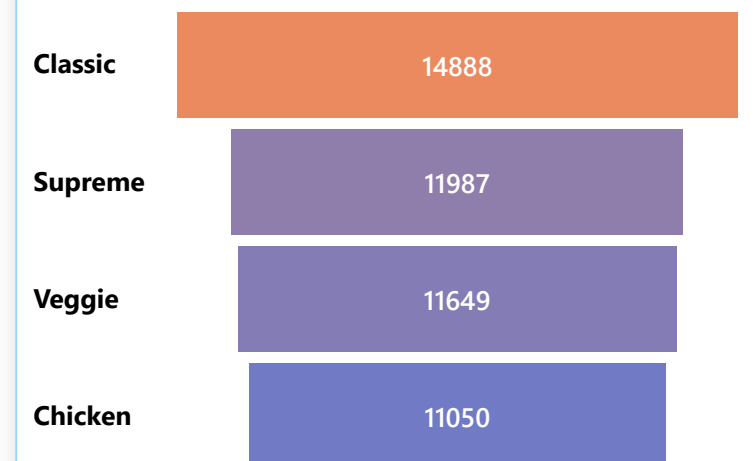
Percentage of sales by pizza_category



Percentage of sales by pizza_Size



Total pizza sold by pizza category





PIZZA SALES REPORT

Pizza category

All

01-01-2015

31-12-2015



Home



best/worst sellers



BEST SELLER

REVENUE

The **THAI CHICKEN PIZZA** Contribute to **maximum** revenue

Quantity

The **Classic Deluxe PIZZA** Contribute to **maximum** Total Quantity

Total Orders

The **Classic Deluxe PIZZA** Contribute to **maximum** Total Orders

WORST SELLER

REVENUE

The **BRIE CARRE PIZZA** Contribute to **minimum** revenue

Quantity

The **BRIE CARRE PIZZA** Contribute to **minimum** Total Quantity

Total Orders

The **BRIE CARRE PIZZA** Contribute to **minimum** Total Orders



817.86K

Total_revenue



38.31

Average_order_value



21K

Total_orders



50K

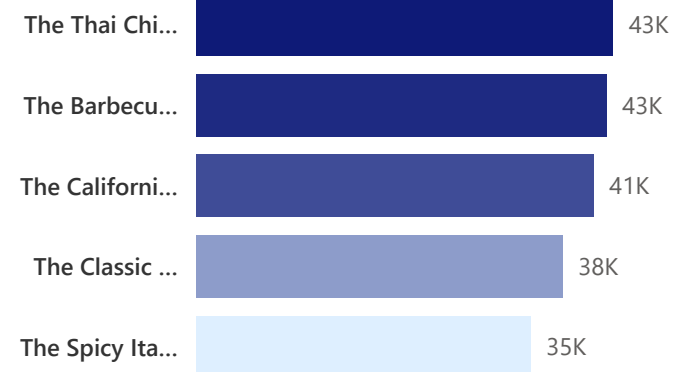
Total_pizza_sold



2.32

Avg_pizzas_per_order

Top 5 Pizza By Revenue




Top 5 Pizza By Quantity



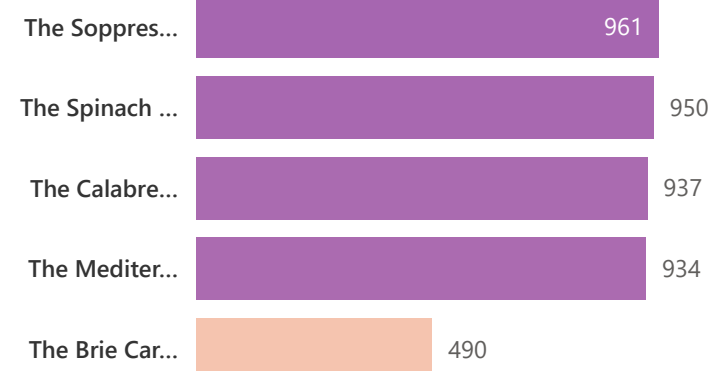
Top 5 Pizza By Total orders



Bottum 5 Pizza By Revenue



Bottum 5 Pizza By Quantity



Bottum 5 Pizza By Total orders

