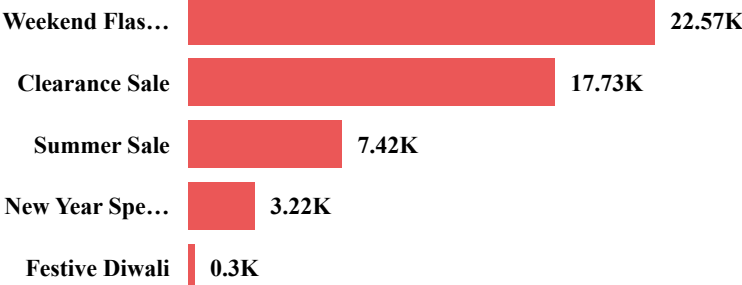


ElectroHub
Sales Analytics
Dashboard

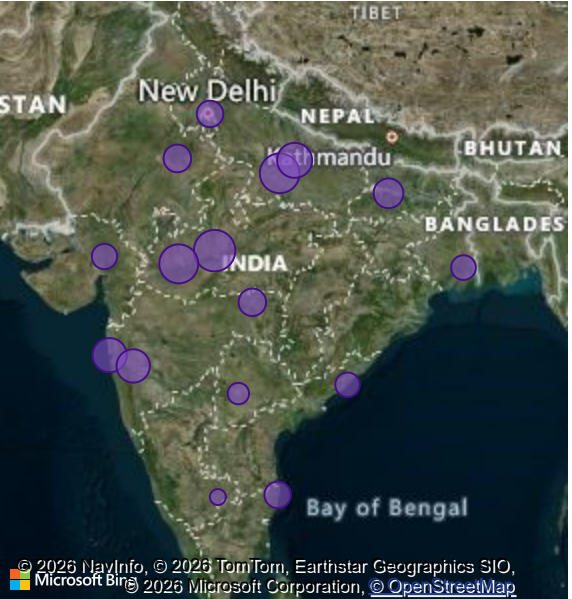
3510
Number of Orders

Average of Discount by Promotion Categories

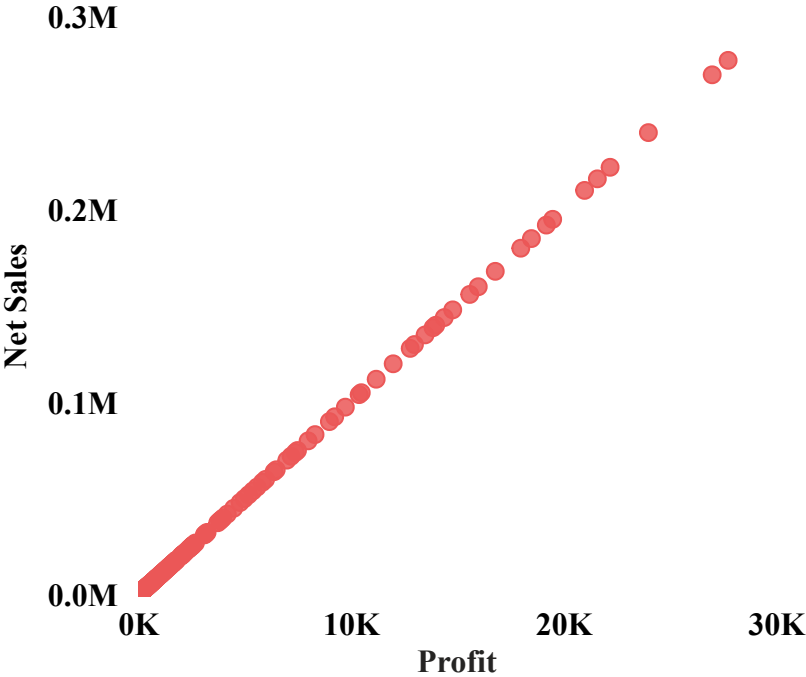


This visual type is being retired soon....

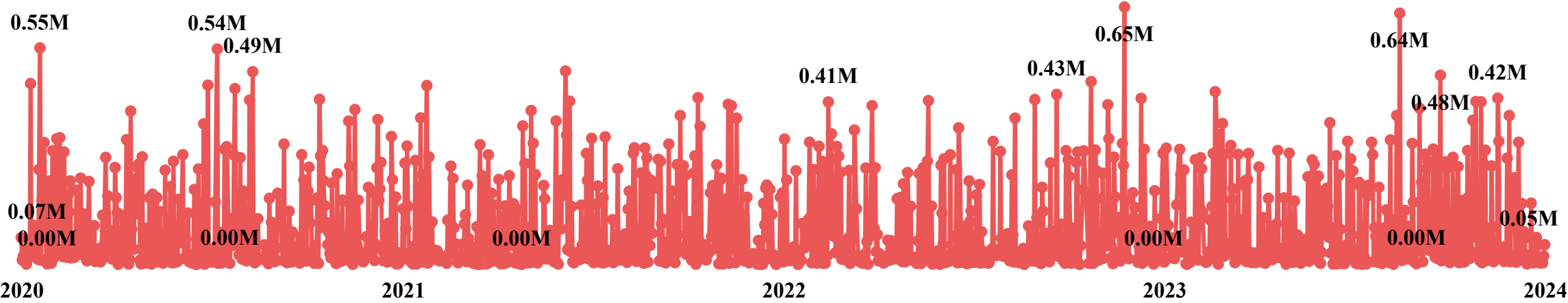
Sales by City



Profit vs Net Sales



Sales Trend By Period

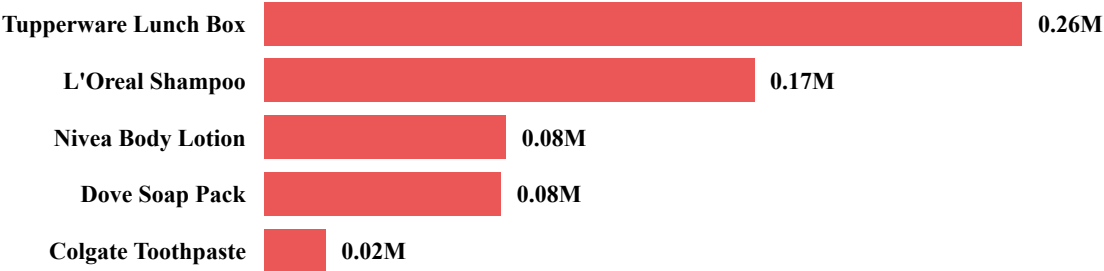




Top 5 Products by Sales



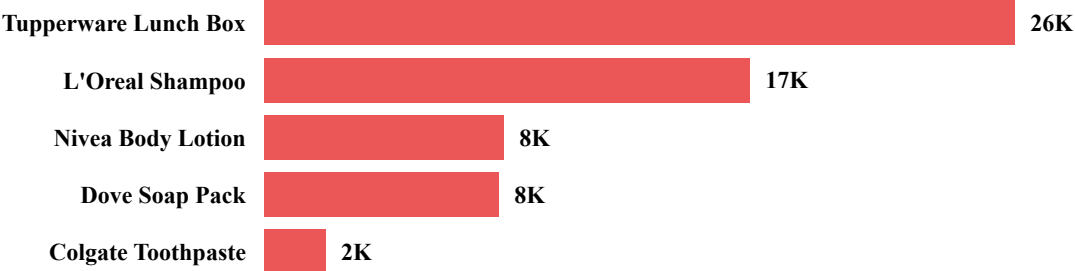
Bottom 5 Products by Sales



Top 5 Products by Profit



Bottom 5 Products by Profit



Top 5 Products by Quantity



Bottom 5 Products by Quantity



Date Filter 1

1/1/2020



12/31/2024



Date Filter 2

1/1/2020




12/31/2024



Total Sales


122M 122M



● SALES 1 ● SALES 2

Total Profit

12.2M 12.2M



● PROFIT 1 ● PROFIT 2

Total Quantity Sold

7.1K 7.1K



● QUANTITY SOLD 1 ● QUANTITY SOLD 2



Customer ID

All

Customer Name

All

Product Name

All

Promotion Name

All



CustomerID	Orders	Product ID	PromotionID	Date (dd/mm/yyyy)	Units Sold	Price Per Unit	Discount Percentage	Net Sales	Discount Value	Profit	Total Sales
1	29	P018	0	Thursday, January 30, 2020	1	2299	0	2,299.00	0.00	229.90	2299
1	59	P011	0	Tuesday, February 11, 2020	3	1499	0	4,497.00	0.00	449.70	4497
1	87	P010	0	Friday, February 28, 2020	2	2199	0	4,398.00	0.00	439.80	4398
1	160	P017	0	Saturday, March 07, 2020	2	10499	0	20,998.00	0.00	2,099.80	20998
1	207	P012	0	Tuesday, March 17, 2020	2	2999	0	5,998.00	0.00	599.80	5998
1	435	P003	0	Monday, June 01, 2020	1	89999	0	89,999.00	0.00	8,999.90	89999
1	496	P013	0	Tuesday, June 02, 2020	3	15999	0	47,997.00	0.00	4,799.70	47997
1	506	P011	0	Monday, June 15, 2020	3	1499	0	4,497.00	0.00	449.70	4497
1	553	P011	0	Wednesday, June 24, 2020	3	1499	0	4,497.00	0.00	449.70	4497
1	561	P009	0	Sunday, June 28, 2020	3	3499	0	10,497.00	0.00	1,049.70	10497
1	788	P008	0	Thursday, July 30, 2020	2	5499	0	10,998.00	0.00	1,099.80	10998
1	811	P020	0	Tuesday, September 01, 2020	1	12999	0	12,999.00	0.00	1,299.90	12999
1	820	P001	0	Thursday, October 22, 2020	1	79999	0	79,999.00	0.00	7,999.90	79999
1	882	P016	0	Saturday, November 07, 2020	1	24999	0	24,999.00	0.00	2,499.90	24999
1	894	P003	0	Tuesday, December 08, 2020	1	89999	0	89,999.00	0.00	8,999.90	89999
1	925	P022	0	Wednesday, December 16, 2020	3	1999	0	5,997.00	0.00	599.70	5997
1	956	P001	0	Saturday, December 19, 2020	1	79999	0	79,999.00	0.00	7,999.90	79999
1	963	P006	0	Monday, December 21, 2020	3	7499	0	22,497.00	0.00	2,249.70	22497
1	996	P011	0	Saturday, January 02, 2021	2	1499	0	2,998.00	0.00	299.80	2998
1	1000	P029	0	Monday, January 11, 2021	2	99	0	198.00	0.00	19.80	198
1	1084	P014	0	Saturday, January 16, 2021	2	4999	0	9,998.00	0.00	999.80	9998