

REVENUE

| \$17,909,232

ORDER

| 52,560

ATP

| 340.74

Year

2019

2021

Analyse Report

SALES DASHBOARD



REVENUE

\$17,909,232



ORDER

52,560



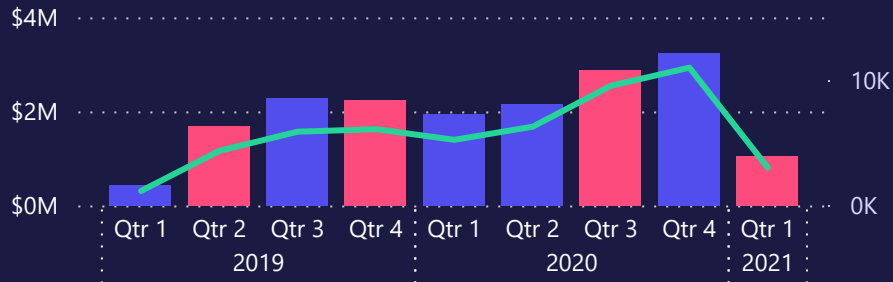
ATP

340.74

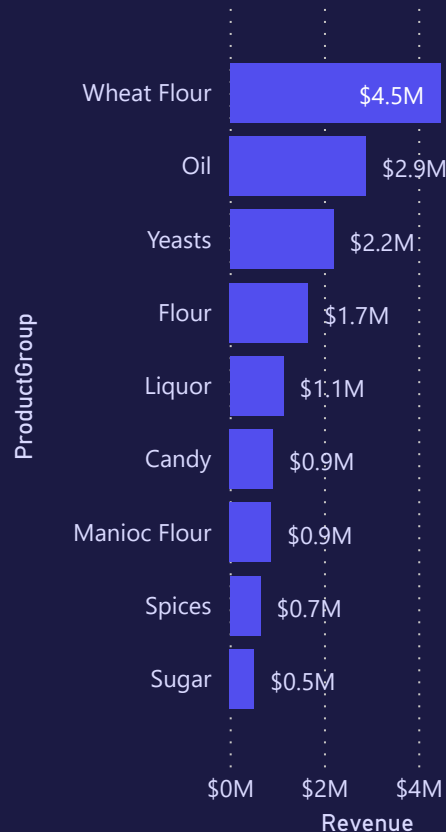


Revenue Overtime

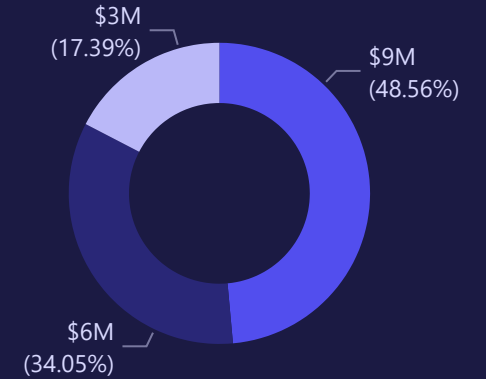
● Revenue ● Order



Revenue by ProductGroup

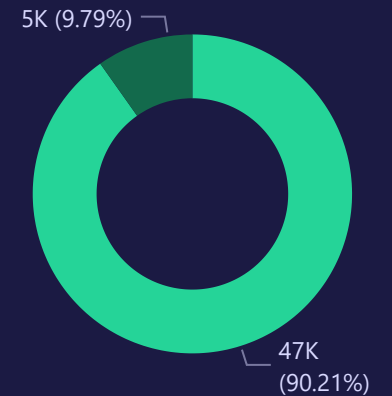


Revenue by Channel



Channel ● Retail ● Distributor ● Online

Order by ProductCategory



Produ... ● Food ● Drink

Salesperson	Revenue	Order	ATP
Carla Ferreira	\$4,707,403	9,570	491.89
Diego Araujo	\$4,707,403	9,570	491.89
Isabella Sousa	\$870,302	1,772	491.14
Emily Rocha	\$870,302	1,772	491.14
Gustavo Gomes	\$2,447,136	6,790	360.40
Diogo Carvalho	\$2,447,136	6,790	360.40
Kaua Araujo	\$821,425	2,429	338.17
Total	\$17,909,232	52,560	340.74

SALES DASHBOARD



REVENUE

\$17,909,232



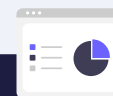
ORDER

52,560



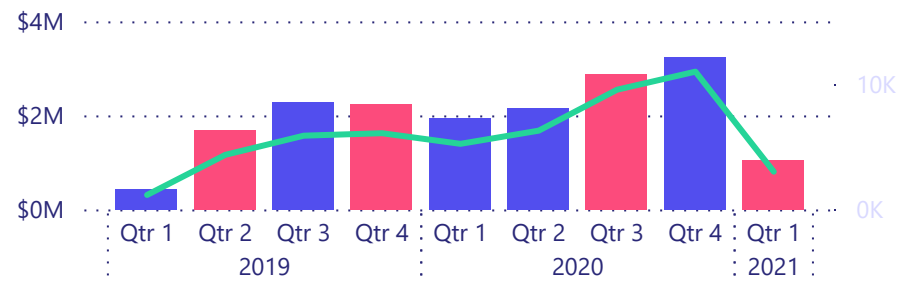
ATP

340.74



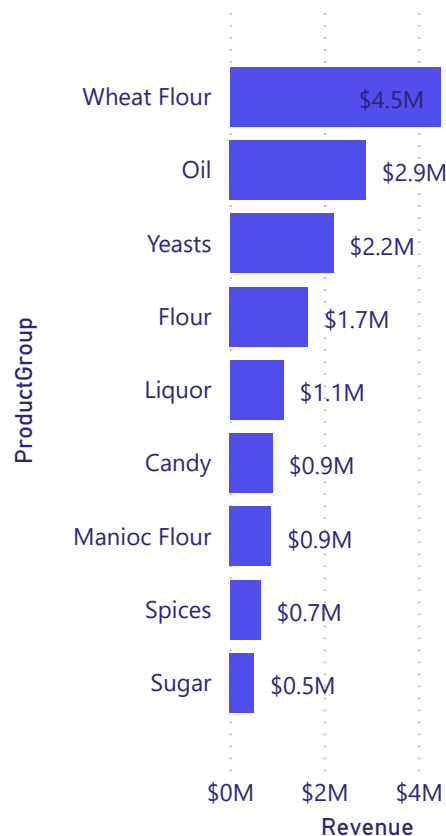
Revenue Overtime

● Revenue ● Order

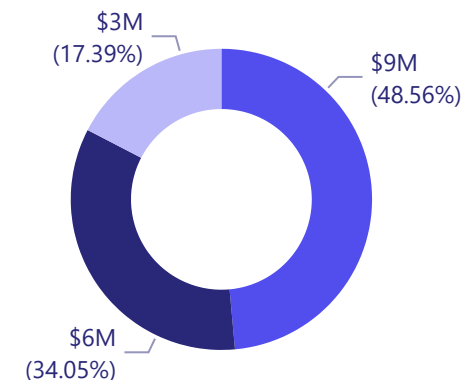


Salesperson	Revenue	Order	ATP
Carla Ferreira	\$4,707,403	9,570	491.89
Estevan Souza	\$349,897	1,455	240.48
Felipe Goncalves	\$1,676,337	6,285	266.72
Gustavo Barros	\$664,172	2,497	265.99
Gustavo Gomes	\$2,447,136	6,790	360.40
Isabella Sousa	\$870,302	1,772	491.14
Julia Silva	\$652,073	2,973	219.33
Total	\$17,909,232	52,560	340.74

Revenue by ProductGroup

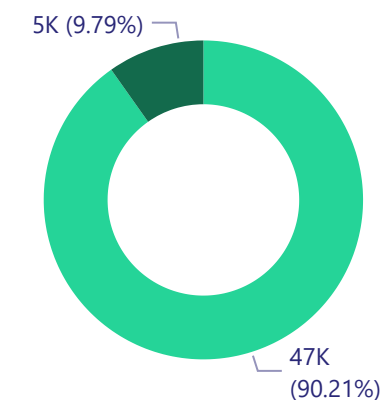


Revenue by Channel



Channel ● Retail ● Distributor ● Online

Order by ProductCategory



Produ... ● Food ● Drink