

Credit Card Transaction Report

Average Client by Gender

F	M
739.1M	738.9M

Week\_Start\_Days

All

Average of Client by Cat

Silver	Blue	Gold	Platinum
740.4M	739.0M	738.4M	729.9M

Revenue

55M

Interest  
Earned

8M

Transaction  
Amount

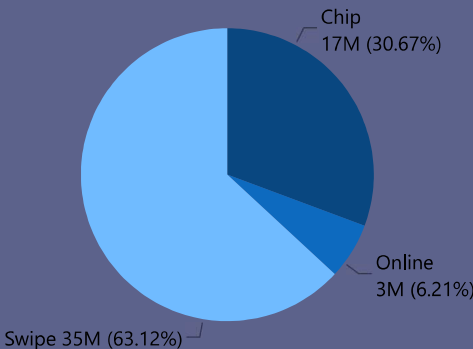
45M

Total  
Transactions

656K

Card_Category	Sum of Revenue	Sum of Total_Trans_Amt	Sum of Interest_Earned
Blue	46139398	36957875	6495888
Gold	2454072	2024078	373784
Platinum	1135608	953314	161629
Silver	5586332	4586746	812081
Total	55315410	44522013	7843382

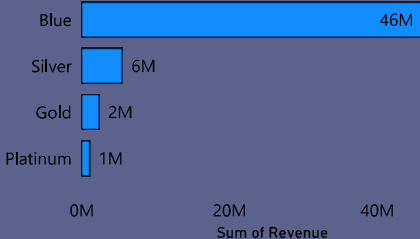
Revenue by Use Chip



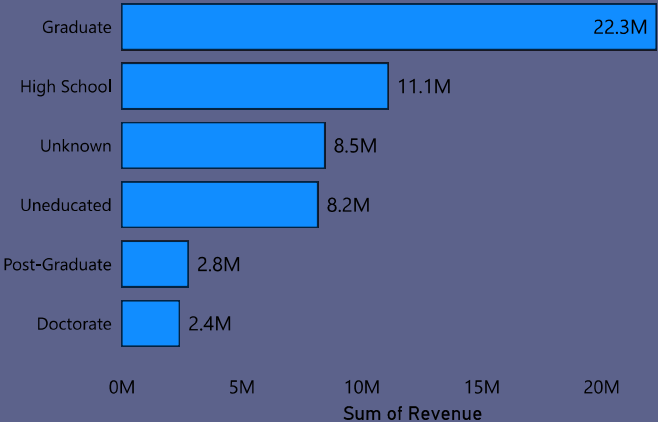
Average of Client\_Num by Qtr

Q4	Q3	Q2	Q1
796.7M	734.0M	715.4M	710.6M

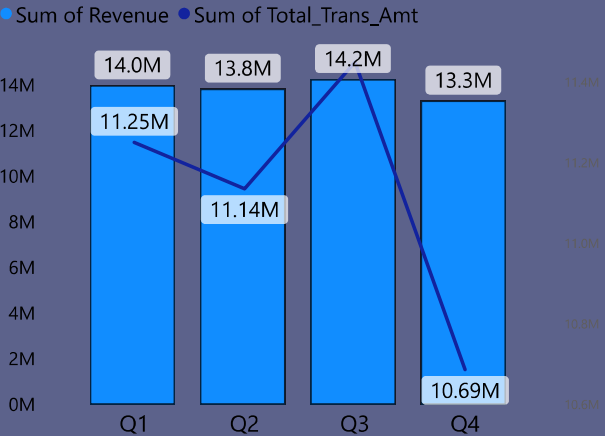
Sum of Revenue by Card\_Category



Revenue by Education\_Level



Revenue and Total\_Trans\_Amt by Qtr



Sum of Revenue by Exp Type

