







# THOMAS VROYLANDT




## POSITIONS

- 2020  
|  
2019  
● **Data analyst/scientist – freelance**  
Tillac  Paris, remote
- 2020  
|  
2017  
● **Data analyst on employment and workforce**  
Pôle emploi  Paris
- 2017  
|  
2015  
● **Data analyst on social policy**  
Ministry of Social Affairs  Paris
- 2015  
● **Research Assistant**  
Strasbourg University  Paris, Strasbourg

## TEACHING

- 2020  
● **R workshops on cartography, vizualisation and data wrangling**  
Pôle emploi  Paris, remote
- 2019  
|  
2018  
● **Quantitatives methods for Social Sciences**  
Catholic University of Paris  Paris

## EDUCATION

- 2019  
● **Cartography and maps with R**  
ThinkR
- 2019  
● **Shiny apps**  
Cepe
- 2017  
● **Machine Learning**  
Cepe
- 2015  
|  
2013  
● **Master degree – Quantitative Sociology**  
ENS-EHESS-ENSAE  Paris
- 2013  
● **Bachelor – Sociology**  
Burgundy University  Dijon
- 2013  
● **Bachelor - History**  
Burgundy University  Dijon

## MISC

- 2019  
|  
2013  
● **Scout**  
Scouts et Guides de France

## INFOS

 Born : 1993-04-22  
 9-11 quai de la  
Canardière  
60500 Chantilly  
FRANCE  
 (+33)6.47.53.39.11  
 [thomas@tillac-data.com](mailto:thomas@tillac-data.com)  
 [www.tillac-data.com/](http://www.tillac-data.com/)  
 [twitter.com/tvroylandt](https://twitter.com/tvroylandt)  
 [github.com/tvroylandt](https://github.com/tvroylandt)

## SKILLS

R  
SAS  
SQL  
Office  
Shiny  
Git

## LANGUAGES

French  
English  
German