

<u>Gender Ratio</u>		
Gender	Count of Gender	
Female		501
Male		499
Grand Total		1000

<u>Average Ouput by Time</u>			<u>Total Sales by Time</u>	
Time	Average of Total		Row Labels	Sum of Total
10 AM		\$311.10	10 AM	\$31,421.48
11 AM		\$337.53	11 AM	\$30,377.33
12 PM		\$292.88	12 PM	\$26,065.88
1 PM		\$337.12	1 PM	\$34,723.23
2 PM		\$371.43	2 PM	\$30,828.40
3 PM		\$305.68	3 PM	\$31,179.51
4 PM		\$327.61	4 PM	\$25,226.32
5 PM		\$330.34	5 PM	\$24,445.22
6 PM		\$279.90	6 PM	\$26,030.34
7 PM		\$351.32	7 PM	\$39,699.51
8 PM		\$306.26	8 PM	\$22,969.53
Overall Average		\$322.97	Grand Total	\$322,966.75

<u>Average Output per Product Line</u>			<u>Total Output per Product Line</u>	
Product Line	Average of Total		Row Labels	Sum of Total
Electronic accessorie		\$319.63	Health and beauty	\$49,193.74
Fashion accessories		\$305.09	Home and lifestyle	\$53,861.91
Food and beverages		\$322.67	Fashion accessories	\$54,305.90
Health and beauty		\$323.64	Electronic accessorie	\$54,337.53
Home and lifestyle		\$336.64	Sports and travel	\$55,122.83
Sports and travel		\$332.07	Food and beverages	\$56,144.84
Overall Average		\$322.97	Grand Total	\$322,966.75

<u>Methods of Payment for Each Branch</u>				
Count of Payment	Column Labels			
Method of Payment	Cash	Credit card	Ewallet	Grand Total
Mandalay	110	109	113	332
Naypyitaw	124	98	106	328
Yangon	110	104	126	340
Grand Total	344	311	345	1000

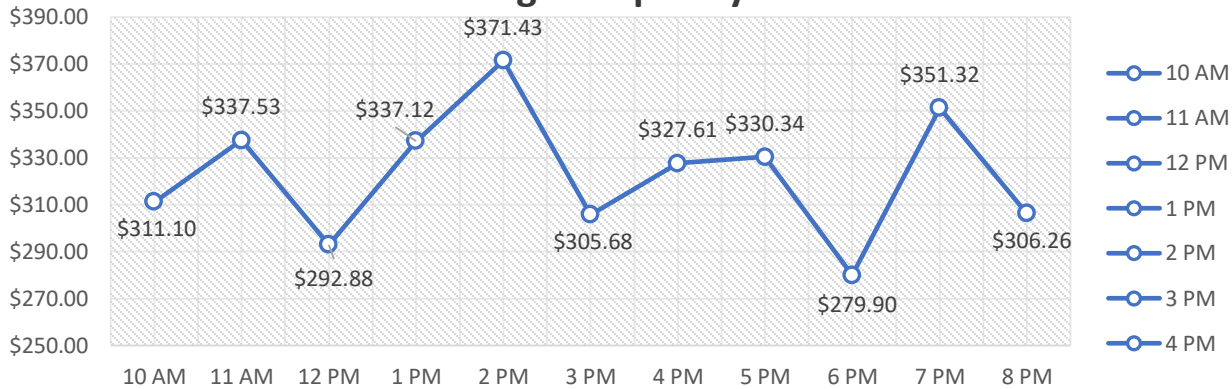
**Types of Customers for Each Branch**

Members per Branch Count of Customer type	
<b>Mandalay</b>	<b>332</b>
Member	165
Normal	167
<b>Naypyitaw</b>	<b>328</b>
Member	169
Normal	159
<b>Yangon</b>	<b>340</b>
Member	167
Normal	173
<b>Grand Total</b>	<b>1000</b>

i  
i

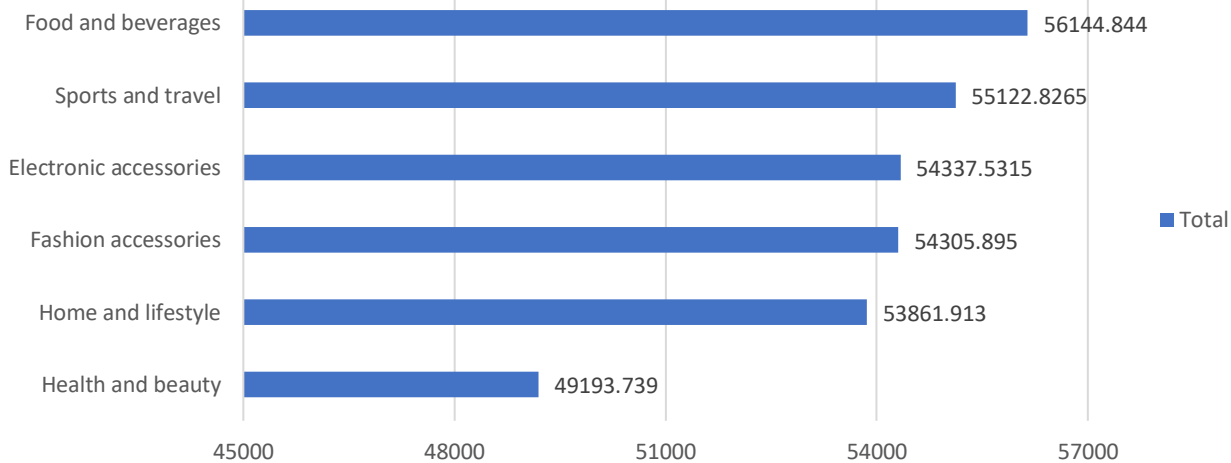
Average of Total

### Average Output by Time



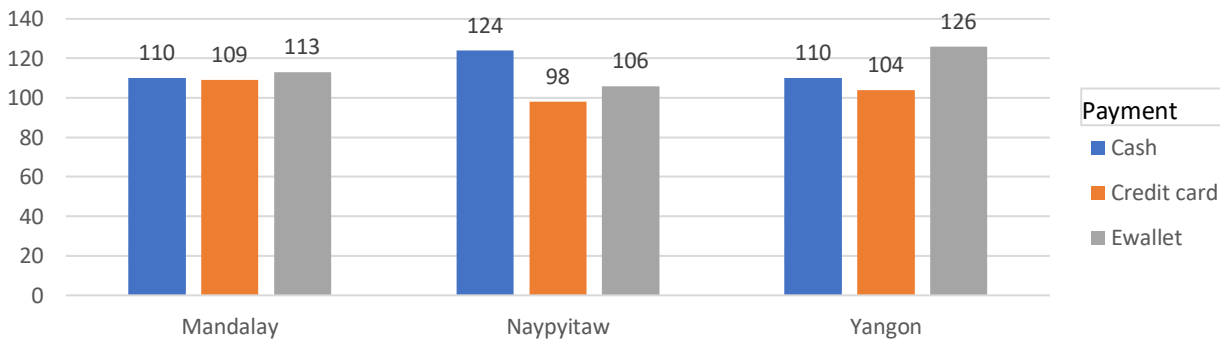
Hours Time

### Total Output per Product Line



Count of Payment

### Methods of Payment for Each Branch



City