

LAPORAN TUGAS AKHIR
PEMROGRAMAN WEB BERORIENTASI SERVICE



Disusun oleh

Kembar Khusaini 19312128

Muhammad Ali Mahfud 19312205

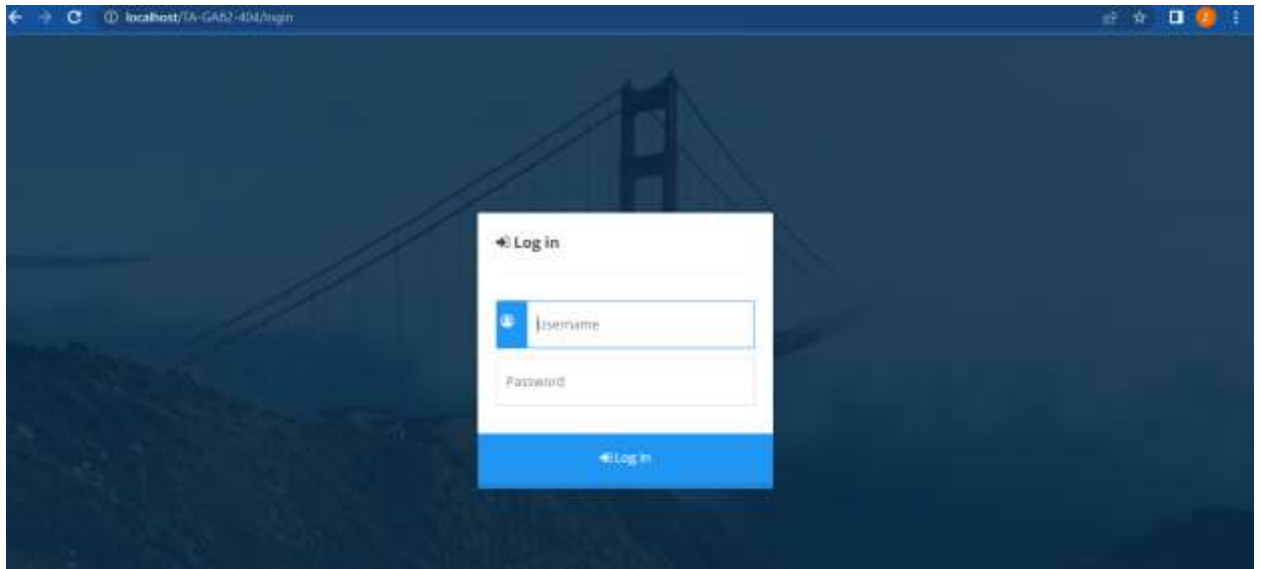
Zulfahmi Rahmat 19312215

PROGRAM STUDI INFORMATIKA
FAKULTAS TEKNIK DAN ILMU KOMPUTER
UNIVERSITAS TEKNOKRAT INDONESIA
BANDAR LAMPUNG
2023

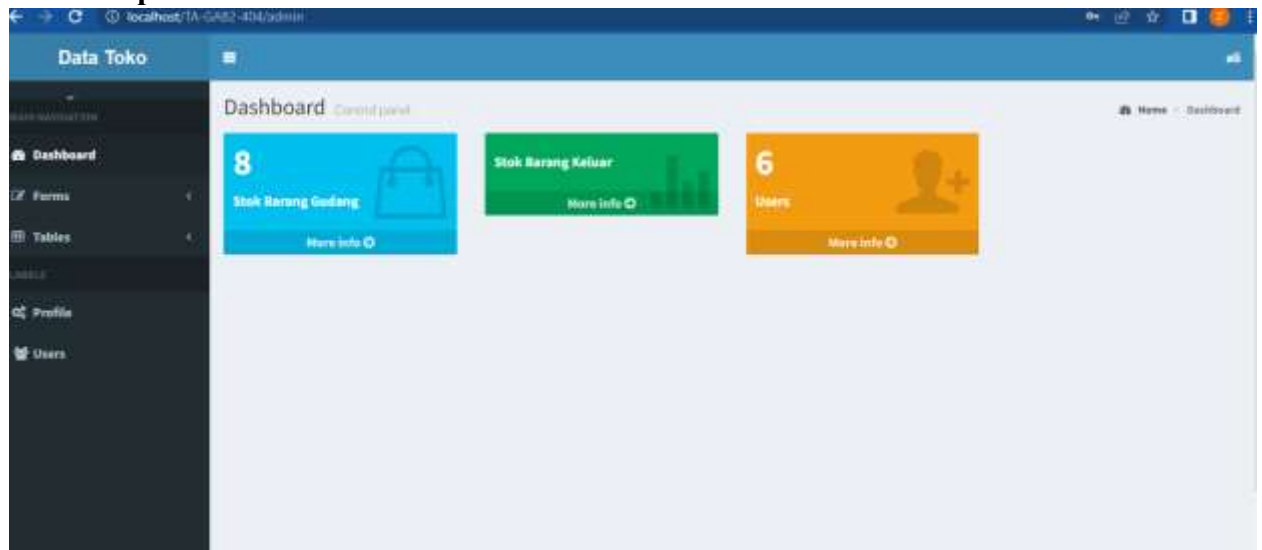
Web Data Barang Toko Kembar

Tampilan Web :

1. Tampilan Login



2. Tampilan Dashboard



3. Tampilan Form Input Barang Masuk

The screenshot shows a web application interface for 'Data Toko'. The left sidebar contains a menu with 'Dashboard', 'Forms', 'Tambah Data Barang Masuk', 'Tambah Satuan Barang', 'Tables', 'Profile', and 'Users'. The main content area is titled 'Input Data Barang Masuk' and contains a form titled 'Tambah Data Barang Masuk'. The form has the following fields: 'ID Transaksi' (text input with value 'WS-202210788524'), 'Tanggal' (text input with value 'Add Unit'), 'Lokasi' (dropdown menu with value '- Pilih -'), 'Kode Barang / Barcode' (text input with value 'Kode Barang'), 'Nama Barang' (text input with value 'Nama Barang'), 'Satuan' (dropdown menu with value '- Pilih -'), and 'Jumlah' (text input). There are also buttons for 'Reset', 'Kembali', 'Lihat List Barang', and 'Submit'.

4. Tampilan Form Input Satuan Barang

The screenshot shows a web application interface for 'Data Toko'. The left sidebar contains a menu with 'Dashboard', 'Forms', 'Tambah Data Barang Masuk', 'Tambah Satuan Barang', 'Tables', 'Profile', and 'Users'. The main content area is titled 'Input Satuan Barang' and contains a form titled 'Tambah Satuan Barang'. The form has the following fields: 'Kode Satuan' (text input with value 'Kode Satuan') and 'Nama Satuan' (text input with value 'Nama Satuan'). There are also buttons for 'Reset', 'Kembali', 'Lihat Satuan', and 'Submit'.

5. Tampilan Tabel Barang Masuk

Tabel Barang Masuk

Stok Barang Masuk

[Tambah Data Masuk](#)

Show 10 entries

Search:

No	ID_Transaksi	Tanggal	Lokasi	Kode Barang	Nama Barang	Satuan	Jumlah	Update	Delete	Keluarkan
1	WG-202332108496	27/01/2023	Aceh	12	bambu			Update	Delete	Keluarkan
No	ID_transaksi	Tanggal	Lokasi	Kode Barang	Nama Barang	Satuan	Jumlah			

Showing 1 to 1 of 1 entries

Previous 1 Next

6. Tampilan User Profile

Profile

User Profile

ali
Software Engineer

Change Password

Change Picture

Username: ali

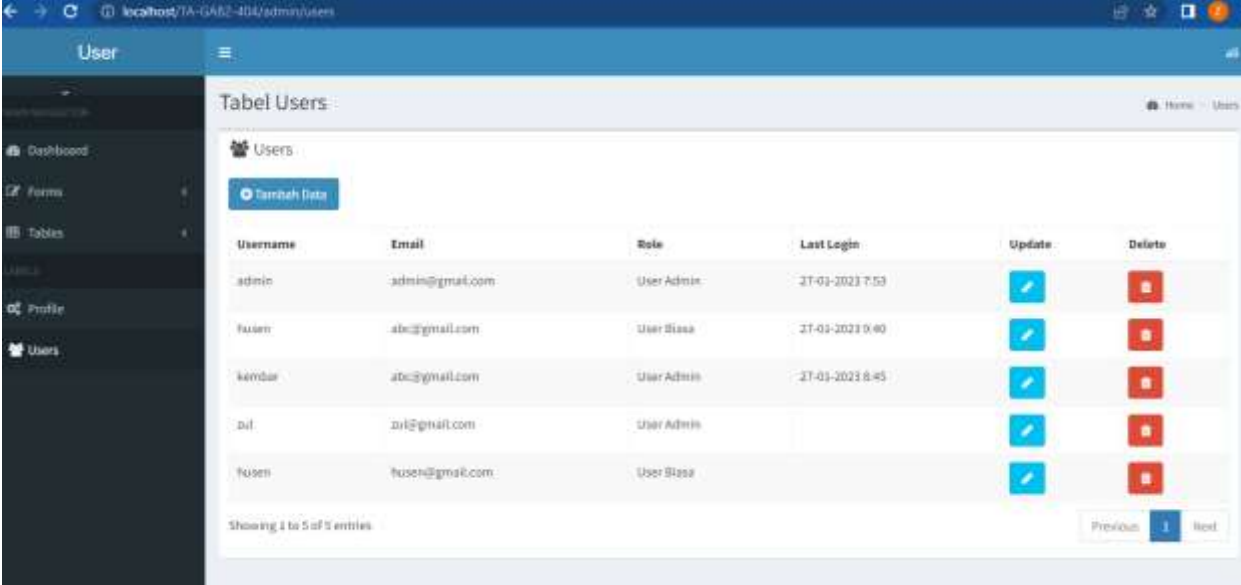
Email: ali@gmail.com

New Password: New Password

Confirm New Password: Confirm New Password

[Submit](#)

7. Tampilan Tabel User



localhost/TA-GA62-404/admin/users

User

Tabel Users

Users

Tambah Data

Username	Email	Role	Last Login	Update	Delete
admin	admin@gmail.com	User Admin	27-03-2023 7:53		
fusen	abc@gmail.com	User Biasa	27-03-2023 9:40		
kendur	abc@gmail.com	User Admin	27-03-2023 8:45		
dil	zri@gmail.com	User Admin			
fusen	fusen@gmail.com	User Biasa			

Showing 1 to 5 of 5 entries

Previous 1 Next

Membuat form barang masuk di dalem folder views

```

1 <!DOCTYPE html>
2 <html lang="en">
3
4 <head>
5   <meta charset="utf-8">
6   <meta http-equiv="X-UA-Compatible" content="IE=edge">
7   <title>Data Toko</title>
8   <!-- Tell the browser to be responsive to screen width -->
9   <meta content="width=device-width, initial-scale=1, maximum-scale=1, user-scalable=no" name="viewport">
10   <!-- Bootstrap 3.3.7 -->
11   <link rel="stylesheet" href="{php echo base_url()} /assets/web_admin/bower_components/bootstrap/dist/css/bootstrap.min.css">
12   <!-- Font Awesome -->
13   <link rel="stylesheet" href="{php echo base_url()} /assets/web_admin/bower_components/font-awesome/css/font-awesome.min.css">
14   <!-- Ionicons -->
15   <link rel="stylesheet" href="{php echo base_url()} /assets/web_admin/bower_components/ionicons/css/ionicons.min.css">
16   <!-- Theme style -->
17   <link rel="stylesheet" href="{php echo base_url()} /assets/web_admin/dist/css/AdminLTE.min.css">
18   <!-- AdminLTE skin. Choose a skin from the css/skins
19   folder instead of downloading all of them to reduce the load. -->
20   <link rel="stylesheet" href="{php echo base_url()} /assets/web_admin/dist/css/skins/_all-skins.min.css">
21   <link rel="stylesheet" href="{php echo base_url()} /assets/datatables/plugins/bootstrap/dataTables.bootstrap.css">
22   <!-- HTML5 Shim and Respond.js IE8 support of HTML5 elements and media queries -->
23   <!-- WARNING: Respond.js doesn't work if you view the page via file:// -->
24   <!--[if lt IE 9]>
25   <script src="https://oss.maxcdn.com/html5shiv/1.7.3/html5shiv.min.js"></script>
26   <script src="https://oss.maxcdn.com/respond/1.4.2/respond.min.js"></script>
27   <[/if]>
28
29   <!-- Google Font -->
30   <link rel="stylesheet" href="https://fonts.googleapis.com/css?family=Source+Sans+Pro:300,400,600,700,800italic,900italic,900italic">
31 </head>
32
33 <body class="hold-transition skin-blue sidebar-mini">
34   <div class="wrapper">
35
36     <header class="main-header">

```

Membuat form satuan di didalam folder views

[illegible]

Membuat form update di dalam folder views

```
form_update.php X
Client > views > admin > form_update > form_update.php
1 <!DOCTYPE html>
2 <html lang="en">
3 <head>
4     <meta charset="utf-8">
5     <meta http-equiv="X-UA-Compatible" content="IE=edge">
6     <title>Edit Satuan</title>
7     <!-- Tell the browser to be responsive to screen width -->
8     <meta content="width=device-width, initial-scale=1, maximum-scale=1, user-scalable=no" name="viewport">
9     <!-- Bootstrap 3.3.7 -->
10    <link rel="stylesheet" href="/php/echo base_url()/assets/web_admin/bower_components/bootstrap/dist/css/bootstrap.min.css">
11    <!-- Font Awesome -->
12    <link rel="stylesheet" href="/php/echo base_url()/assets/web_admin/bower_components/font-awesome/css/font-awesome.min.css">
13    <!-- Ionicons -->
14    <link rel="stylesheet" href="/php/echo base_url()/assets/web_admin/bower_components/ionicons/css/ionicons.min.css">
15    <!-- Theme style -->
16    <link rel="stylesheet" href="/php/echo base_url()/assets/web_admin/dist/css/AdminLTE.min.css">
17    <!-- AdminLTE skins. Choose a skin from the css/skins
18         folder instead of downloading all of them to reduce the load. -->
19    <link rel="stylesheet" href="/php/echo base_url()/assets/web_admin/dist/css/skins/_all-skins.min.css">
20
21    <!-- HTML5 Shim and Respond.js IE8 support of HTML5 elements and media queries -->
22    <!-- WARNING: Respond.js doesn't work if you view the page via file:// -->
23    <!--[if lt IE 9]>
24    <script src="https://oss.maxcdn.com/html5shiv/3.7.3/html5shiv.min.js"></script>
25    <script src="https://oss.maxcdn.com/respond/1.4.2/respond.min.js"></script>
26    <[/endif]>
27
28    <!-- Google Font -->
29    <link rel="stylesheet" href="https://fonts.googleapis.com/css?family=Source+Sans+Pro:300,400,600,700,300italic,400italic,600italic">
30 </head>
31 <body class="hold-transition skin-blue sidebar-mini">
32 <div class="wrapper">
33
34     <header class="main-header">
35         <!-- Logo -->
36         <a href="/php/echo base_url('admin')/"> <img alt="Logo" class="logo">
37         <!-- mini logo for sidebar mini 50x50 pixels -->
```

Membuat form user di dalam folder views

```
form_insert.php X
Client > views > admin > form_insert > form_insert.php
1 <!DOCTYPE html>
2 <html lang="en">
3 <head>
4     <meta charset="utf-8">
5     <meta http-equiv="X-UA-Compatible" content="IE=edge">
6     <title>Satuan Barang</title>
7     <!-- Tell the browser to be responsive to screen width -->
8     <meta content="width=device-width, initial-scale=1, maximum-scale=1, user-scalable=no" name="viewport">
9     <!-- Bootstrap 3.3.7 -->
10    <link rel="stylesheet" href="/php/echo base_url()/assets/web_admin/bower_components/bootstrap/dist/css/bootstrap.min.css">
11    <!-- Font Awesome -->
12    <link rel="stylesheet" href="/php/echo base_url()/assets/web_admin/bower_components/font-awesome/css/font-awesome.min.css">
13    <!-- Ionicons -->
14    <link rel="stylesheet" href="/php/echo base_url()/assets/web_admin/bower_components/ionicons/css/ionicons.min.css">
15    <!-- Theme style -->
16    <link rel="stylesheet" href="/php/echo base_url()/assets/web_admin/dist/css/AdminLTE.min.css">
17    <!-- AdminLTE skins. Choose a skin from the css/skins
18         folder instead of downloading all of them to reduce the load. -->
19    <link rel="stylesheet" href="/php/echo base_url()/assets/web_admin/dist/css/skins/_all-skins.min.css">
20
21    <!-- HTML5 Shim and Respond.js IE8 support of HTML5 elements and media queries -->
22    <!-- WARNING: Respond.js doesn't work if you view the page via file:// -->
23    <!--[if lt IE 9]>
24    <script src="https://oss.maxcdn.com/html5shiv/3.7.3/html5shiv.min.js"></script>
25    <script src="https://oss.maxcdn.com/respond/1.4.2/respond.min.js"></script>
26    <[/endif]>
27
28    <!-- Google Font -->
29    <link rel="stylesheet" href="https://fonts.googleapis.com/css?family=Source+Sans+Pro:300,400,600,700,300italic,400italic,600italic">
30 </head>
31 <body class="hold-transition skin-blue sidebar-mini">
32 <div class="wrapper">
33
34     <header class="main-header">
35         <!-- Logo -->
36         <a href="/php/echo base_url('admin')/"> <img alt="Logo" class="logo">
37         <!-- mini logo for sidebar mini 50x50 pixels -->
```


Membuat table_barangkeluar

```
tabel_barangkeluar.php X
Client > view > admin > tabel > tabel_barangkeluar.php
1 <!DOCTYPE html>
2 <html>
3 <head>
4 <meta charset="utf-8">
5 <meta http-equiv="X-UA-Compatible" content="IE=edge">
6 <title>Data Toko</title>
7 <!-- Tell the browser to be responsive to screen width -->
8 <meta content="width=device-width, initial-scale=1, maximum-scale=1, user-scalable=no" name="viewport">
9 <!-- Bootstrap 3.3.7 -->
10 <link rel="stylesheet" href="/php_echo_base_url()/assets/web_admin/bower_components/bootstrap/dist/css/bootstrap.min.css">
11 <!-- Font Awesome -->
12 <link rel="stylesheet" href="/php_echo_base_url()/assets/web_admin/bower_components/font-awesome/css/font-awesome.min.css">
13 <!-- Ionicons -->
14 <link rel="stylesheet" href="/php_echo_base_url()/assets/web_admin/bower_components/ionicons/css/ionicons.min.css">
15 <!-- DataTables -->
16 <link rel="stylesheet" href="/php_echo_base_url()/assets/web_admin/bower_components/datatables.net-bs/css/dataTables.bootstrap.min.css">
17 <!-- Theme style -->
18 <link rel="stylesheet" href="/php_echo_base_url()/assets/web_admin/dist/css/AdminLTE.min.css">
19
20 <link rel="stylesheet" href="/php_echo_base_url()/assets/sweetalert/dist/sweetalert.css">
21 <!-- AdminLTE Skins. Choose a skin from the css/skins
22 | folder instead of downloading all of them to reduce the load. -->
23 <link rel="stylesheet" href="/php_echo_base_url()/assets/web_admin/dist/css/skins/_all-skins.min.css">
24
25 <!-- HTML5 Shim and Respond.js IE8 support of HTML5 elements and media queries -->
26 <!-- WARNING: Respond.js doesn't work if you view the page via file:// -->
27 <!--[if lt IE 9]>
28 <script src="https://oss.maxcdn.com/html5shiv/3.7.3/html5shiv.min.js"></script>
29 <script src="https://oss.maxcdn.com/respond/1.4.2/respond.min.js"></script>
30 <[/if]>
31
32 <!-- Google Font -->
33 <link rel="stylesheet"
34 | href="https://fonts.googleapis.com/css?family=Source+Sans+Pro:300,400,600,700,300italic,400italic,600italic">
35 </head>
36 <body class="hold-transition skin-blue sidebar-mini">
37 <div class="wrapper">
```

Membuat table_barangmasuk

```
tabel_barangmasuk.php X
Client > view > admin > tabel > tabel_barangmasuk.php
1 <!DOCTYPE html>
2 <html>
3 <head>
4 <meta charset="utf-8">
5 <meta http-equiv="X-UA-Compatible" content="IE=edge">
6 <title>Data Toko</title>
7 <!-- Tell the browser to be responsive to screen width -->
8 <meta content="width=device-width, initial-scale=1, maximum-scale=1, user-scalable=no" name="viewport">
9 <!-- Bootstrap 3.3.7 -->
10 <link rel="stylesheet" href="/php_echo_base_url()/assets/web_admin/bower_components/bootstrap/dist/css/bootstrap.min.css">
11 <!-- Font Awesome -->
12 <link rel="stylesheet" href="/php_echo_base_url()/assets/web_admin/bower_components/font-awesome/css/font-awesome.min.css">
13 <!-- Ionicons -->
14 <link rel="stylesheet" href="/php_echo_base_url()/assets/web_admin/bower_components/ionicons/css/ionicons.min.css">
15 <!-- DataTables -->
16 <link rel="stylesheet" href="/php_echo_base_url()/assets/web_admin/bower_components/datatables.net-bs/css/dataTables.bootstrap.min.css">
17 <!-- Theme style -->
18 <link rel="stylesheet" href="/php_echo_base_url()/assets/web_admin/dist/css/AdminLTE.min.css">
19
20 <link rel="stylesheet" href="/php_echo_base_url()/assets/sweetalert/dist/sweetalert.css">
21 <!-- AdminLTE Skins. Choose a skin from the css/skins
22 | folder instead of downloading all of them to reduce the load. -->
23 <link rel="stylesheet" href="/php_echo_base_url()/assets/web_admin/dist/css/skins/_all-skins.min.css">
24
25 <!-- HTML5 Shim and Respond.js IE8 support of HTML5 elements and media queries -->
26 <!-- WARNING: Respond.js doesn't work if you view the page via file:// -->
27 <!--[if lt IE 9]>
28 <script src="https://oss.maxcdn.com/html5shiv/3.7.3/html5shiv.min.js"></script>
29 <script src="https://oss.maxcdn.com/respond/1.4.2/respond.min.js"></script>
30 <[/if]>
31
32 <!-- Google Font -->
33 <link rel="stylesheet"
34 | href="https://fonts.googleapis.com/css?family=Source+Sans+Pro:300,400,600,700,300italic,400italic,600italic">
35 </head>
36 <body class="hold-transition skin-blue sidebar-mini">
37 <div class="wrapper">
```


Membuat table_satuan

```
index_satuan.php X
Client > views > admin > tabel > index_satuan.php
1 <!DOCTYPE html>
2 <html>
3 <head>
4 <meta charset="utf-8">
5 <meta http-equiv="X-UA-Compatible" content="IE=edge">
6 <title>Data Toko</title>
7 <!-- Tell the browser to be responsive to screen width -->
8 <meta content="width=device-width, initial-scale=1, maximum-scale=1, user-scalable=no" name="viewport">
9 <!-- Bootstrap 3.3.7 -->
10 <link rel="stylesheet" href="/php echo base_url() />assets/web_admin/bower_components/bootstrap/dist/css/bootstrap.min.css">
11 <!-- Font Awesome -->
12 <link rel="stylesheet" href="/php echo base_url() />assets/web_admin/bower_components/font-awesome/css/font-awesome.min.css">
13 <!-- Ionicons -->
14 <link rel="stylesheet" href="/php echo base_url() />assets/web_admin/bower_components/ionicons/css/ionicons.min.css">
15 <!-- DataTables -->
16 <link rel="stylesheet" href="/php echo base_url() />assets/web_admin/bower_components/datatables.net-bs/css/dataTables.bootstrap.min.css">
17 <!-- Theme style -->
18 <link rel="stylesheet" href="/php echo base_url() />assets/web_admin/dist/css/AdminLTE.min.css">
19
20 <link rel="stylesheet" href="/php echo base_url() />assets/sweetalert/dist/sweetalert.css">
21 <!-- AdminLTE skins. Choose a skin from the css/skins
22 | folder instead of downloading all of them to reduce the load. -->
23 <link rel="stylesheet" href="/php echo base_url() />assets/web_admin/dist/css/skins/_all-skins.min.css">
24
25 <!-- HTML5 shim and Respond.js IE8 support of HTML5 elements and media queries -->
26 <!-- WARNING: Respond.js doesn't work if you view the page via file:// -->
27 <!--[if lt IE 8]>
28 <script src="https://oss.maxcdn.com/html5shiv/3.7.3/html5shiv.min.js"></script>
29 <script src="https://oss.maxcdn.com/respond/1.4.2/respond.min.js"></script>
30 <[/if]>
31
32 <!-- Google Font -->
33 <link rel="stylesheet"
34 href="https://fonts.googleapis.com/css?family=Source+Sans+Pro:300,400,600,700,300italic,400italic,600italic">
35 </head>
36 <body class="hold-transition skin-blue sidebar-mini">
37 <div class="wrapper">
```

Membuat tampilan dashboard

```
index.php X
Client > views > admin > index.php
1 <!DOCTYPE html>
2 <html>
3 <head>
4 <meta charset="utf-8">
5 <meta http-equiv="X-UA-Compatible" content="IE=edge">
6 <title>Data Toko</title>
7 <!-- Tell the browser to be responsive to screen width -->
8 <meta content="width=device-width, initial-scale=1, maximum-scale=1, user-scalable=no" name="viewport">
9 <!-- Bootstrap 3.3.7 -->
10 <link rel="stylesheet" href="/php echo base_url() />assets/web_admin/bower_components/bootstrap/dist/css/bootstrap.min.css">
11 <!-- Font Awesome -->
12 <link rel="stylesheet" href="/php echo base_url() />assets/web_admin/bower_components/font-awesome/css/font-awesome.min.css">
13 <!-- Ionicons -->
14 <link rel="stylesheet" href="/php echo base_url() />assets/web_admin/bower_components/ionicons/css/ionicons.min.css">
15 <!-- Theme style -->
16 <link rel="stylesheet" href="/php echo base_url() />assets/web_admin/dist/css/AdminLTE.min.css">
17 <!-- AdminLTE skins. Choose a skin from the css/skins
18 | folder instead of downloading all of them to reduce the load. -->
19 <link rel="stylesheet" href="/php echo base_url() />assets/web_admin/dist/css/skins/_all-skins.min.css">
20 <!-- Morris chart -->
21 <link rel="stylesheet" href="/php echo base_url() />assets/web_admin/bower_components/morris.js/morris.css">
22 <!-- jvectormap -->
23 <link rel="stylesheet" href="/php echo base_url() />assets/web_admin/bower_components/jvectormap/jquery-jvectormap.css">
24 <!-- Date Picker -->
25 <link rel="stylesheet" href="/php echo base_url() />assets/web_admin/bower_components/bootstrap-datepicker/dist/css/bootstrap-datepicker.min.css">
26 <link rel="stylesheet" href="/php echo base_url() />assets/web_admin/bower_components/bootstrap-daterangepicker/daterangepicker.css">
27 <!-- bootstrap wysihtml5 - text editor -->
28 <link rel="stylesheet" href="/php echo base_url() />assets/web_admin/plugins/bootstrap-wysihtml5/bootstrap-wysihtml5.min.css">
29
30 <!-- HTML5 shim and Respond.js IE8 support of HTML5 elements and media queries -->
31 <!-- WARNING: Respond.js doesn't work if you view the page via file:// -->
32 <!--[if lt IE 8]>
33 <script src="https://oss.maxcdn.com/html5shiv/3.7.3/html5shiv.min.js"></script>
34 <script src="https://oss.maxcdn.com/respond/1.4.2/respond.min.js"></script>
35 <[/if]>
```

Membuat tampilan profile

```
profile.php
Client > views > admin > profile.php
1 <!DOCTYPE html>
2 <html>
3 <head>
4 <meta charset="utf-8">
5 <meta http-equiv="X-UA-Compatible" content="IE=edge">
6 <title>User Profiles</title>
7 <!-- Tell the browser to be responsive to screen width -->
8 <meta content="width=device-width, initial-scale=1, maximum-scale=1, user-scalable=no" name="viewport">
9 <!-- Bootstrap 4.3.2 -->
10 <link rel="stylesheet" href="{php echo base_url()}/assets/web_admin/bower_components/bootstrap/dist/css/bootstrap.min.css">
11 <!-- Font Awesome -->
12 <link rel="stylesheet" href="{php echo base_url()}/assets/web_admin/bower_components/font-awesome/css/font-awesome.min.css">
13 <!-- Ionicons -->
14 <link rel="stylesheet" href="{php echo base_url()}/assets/web_admin/bower_components/ionicons/css/ionicons.min.css">
15 <!-- Theme style -->
16 <link rel="stylesheet" href="{php echo base_url()}/assets/web_admin/dist/css/adminlte.min.css">
17 <!-- AdminLTE skin: Choose a skin from the css/skins
18 | folder instead of downloading all of them to reduce the load. -->
19 <link rel="stylesheet" href="{php echo base_url()}/assets/web_admin/dist/css/skins/_all-skins.min.css">
20
21 <!-- HTML5 Shim and Respond.js IE8 support of HTML5 elements and media queries -->
22 <!-- [if lt IE 9] respond.js doesn't work if you view the page via file:// -->
23 <!-- [if lt IE 9]
24 <script src="https://oss.maxcdn.com/html5shiv/3.7.3/html5shiv.min.js"></script>
25 <script src="https://oss.maxcdn.com/respond/1.4.2/respond.min.js"></script>
26 <[/if]-->
27
28 <!-- Google font -->
29 <link rel="stylesheet" href="https://fonts.googleapis.com/css?family=Source+Sans+Pro:100,400,700,900&it&subset=latin,latin-ext">
30 </head>
31 <body class="hold-transition skin-blue sidebar-mini">
32 <div class="wrapper">
33
34 <header class="main-header">
35 <!-- Logo -->
36 <a href="{php echo base_url('admin')}"></a> class="logo">
37 <!-- mini logo for sidebar mini 30px pixels -->
```

Membuat tampilan login

```
login.php
Client > views > login > login.php
1 <!DOCTYPE html>
2 <html>
3 <head>
4 <meta charset="utf-8">
5 <title>VTR flash</title>
6 <link href="https://fonts.googleapis.com/css?family=Open+Sans:100,700" rel="stylesheet" type="text/css">
7 <link rel="stylesheet" href="https://maxcdn.bootstrapcdn.com/font-awesome/4.3.0/css/font-awesome.min.css">
8 <link rel="stylesheet" href="{php echo base_url()}/assets/font-awesome/css/font-awesome.min.css">
9 <link rel="stylesheet" href="https://cdnjs.cloudflare.com/ajax/libs/normalize/5.0.0/normalize.min.css">
10 <link rel="stylesheet" href="https://maxcdn.bootstrapcdn.com/bootstrap/3.3.7/css/bootstrap.min.css">
11 <script src="https://ajax.googleapis.com/ajax/libs/jquery/3.3.1/jquery.min.js"></script>
12 <script src="https://maxcdn.bootstrapcdn.com/bootstrap/3.3.7/js/bootstrap.min.js"></script>
13
14
15 <style>
16 /* HTML: the styles were added inline because prefixfree needs access to your styles and they must be loaded if they are on local
17 body {
18 font-family: 'Open Sans', sans-serif;
19 height: 100vh;
20 background: url("https://i.imgur.com/ue110f.jpg") 50% fixed;
21 background-size: cover;
22 }
23
24 @keyframes spinner {
25 0% {
26 transform: rotate(0deg);
27 }
28 100% {
29 transform: rotate(359deg);
30 }
31 }
32 * {
33 box-sizing: border-box;
34 }
35
36 .wrapper {
37 display: flex;
```

Membuat tampilan user

```
index.php X
Client > views > user > index.php
1 <br><br><br>
2 <div class="container text-center" style="margin: 2em auto;">
3   <div class="jumbotron">
4     <h1 class="display-3">Welcome</h1>
5   </div>
6 </div>
7
```

Menyambungkan ke database data barang gudang

```
File Edit Selection View Go Run Terminal Help database.php - TA-GAB2-404 - Visual Studio Code
config.php database.php X
Client > config > database.php
69 |
70 | The $query_builder variables lets you determine whether or not to load
71 | the query builder class.
72 */
73 $active_group = 'default';
74 $query_builder = TRUE;
75
76 $db['default'] = array(
77     'dsn' => '',
78     'hostname' => 'localhost',
79     'username' => 'root',
80     'password' => '',
81     'database' => 'barang-gudang',
82     'dbdriver' => 'mysql',
83     'dbprefix' => '',
84     'pconnect' => FALSE,
85     'db_debug' => (ENVIRONMENT !== 'production'),
86     'cache_on' => FALSE,
87     'cachedir' => '',
88     'char_set' => 'utf8',
89     'dbcollat' => 'utf8_general_ci',
90     'swap_pre' => '',
91     'encrypt' => FALSE,
92     'compress' => FALSE,
93     'stricton' => FALSE,
94     'failover' => array(),
95     'save_queries' => TRUE
96 );
97
```

