

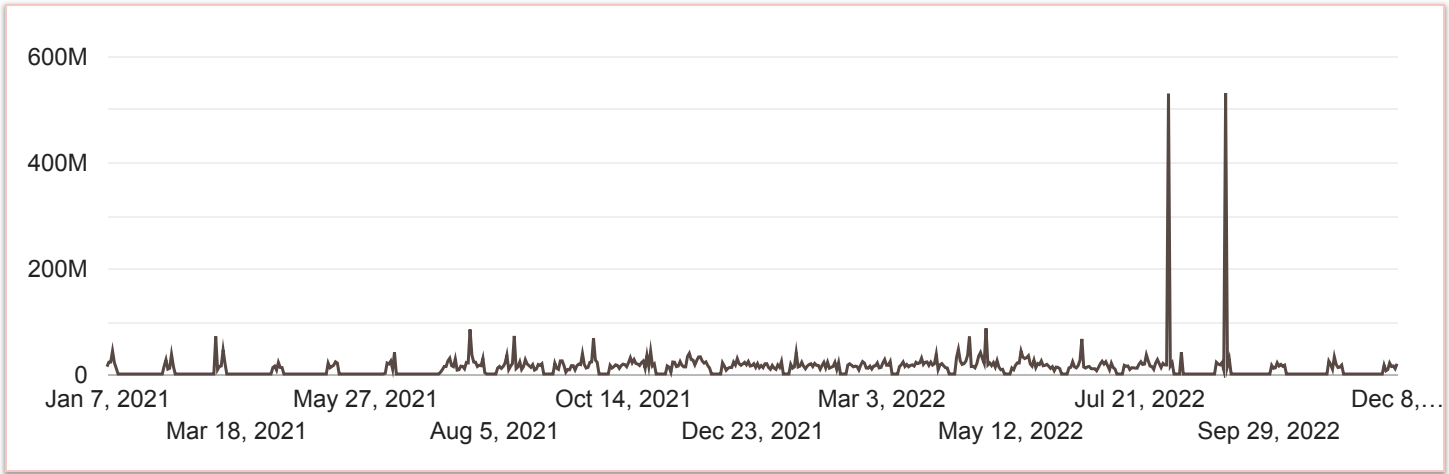
# Retail Transaction Dashboard

by Tya Dwi Rahayu

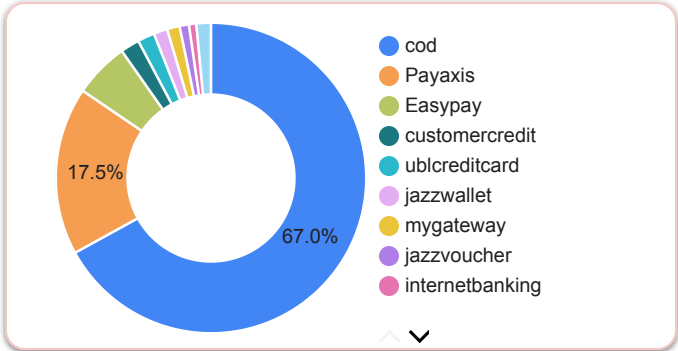
Category      Payment Method      Select date range

Revenue **\$8.69B**      Customer **3,998**      Price **6.3B**      Discount **33.8M**      Quantity **13,559**

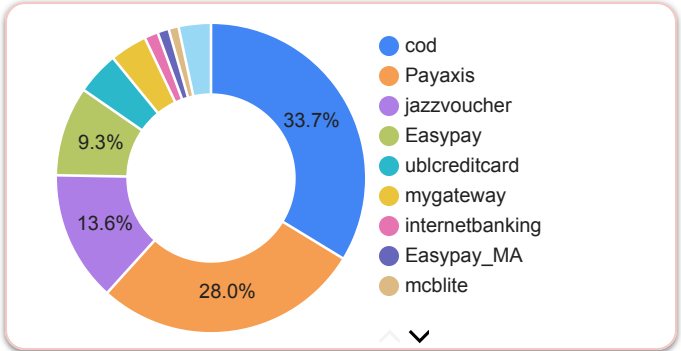
## Sales Trend



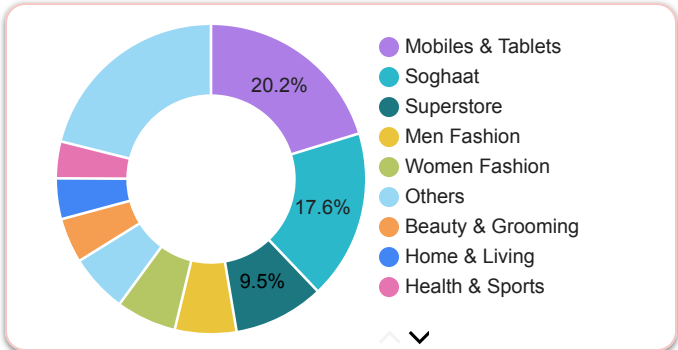
### Transaction per Payment Method



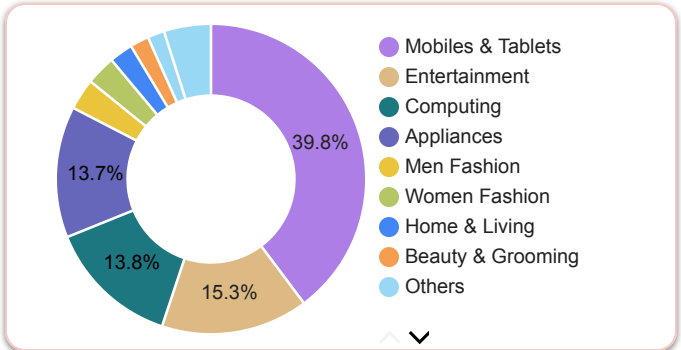
### Value per Payment



### Transaction per Category



### Value per Category



### Discount Amount per Category and Product

[illegible]

## Product Summary

	SKU Name	Revenue ▾	Quantity Ordered	Discount	Profit
1.	IDROID_BALRX7-Gold	1,037,504,000	2,000	0	132,240,000
2.	samsungGALAXY S-...	188,106,238	41	440,800	21,687,360
3.	MACBOOK PRO 15-I...	177,190,000	13	0	63,788,400
4.	iphone_7-128GB-wof-...	130,456,732	23	58,000	16,720,356
5.	Apple iPhone 6S Plus...	129,997,720	26	0	24,619,608
6.	iphone_7-128GB-wof-...	118,927,086	21	0	20,374,704
				1 - 100 / 3202	< >

## Customer Summary

	Customer ID	Revenue ▾	Quantity Ordered	Discount	Profit
1.	C206125L	520,122,250	1,010	0	66,519,620
2.	C460487L	518,752,000	1,000	0	66,120,000
3.	C378684L	122,152,408	33	0	31,572,474
4.	C492850L	114,752,710	47	440,800	29,353,162
5.	C374672L	109,412,998	71	0	26,888,858
6.	C200115L	102,398,478	33	0	24,867,442
				1 - 100 / 3998	< >