

EXT: Page Tree Wizard

Extension Key: **pagewizard**

Copyright 2010-2011, Michiel Roos <extenstions@maxserv.nl>

Original by: Reinhard Führicht,
Dev-Team Typoheads

This document is published under the Open Content License
available from <http://www.opencontent.org/opl.shtml>

The content of this document is related to TYPO3
- a GNU/GPL CMS/Framework available from www.typo3.com

Table of Contents

- Introduction.....3
 - What does it do?.....3
- Users manual.....4
- Administration.....6
 - Installation.....6
 - Configuration.....6
- Credits.....7
- Sponsoring.....8
- Known problems.....9
- TODO.....10
- Changelog.....11

Introduction

What does it do?

This extension adds a new entry to the context sensitive menu to create a new page tree from a set of predefined page trees.

As an admin of a site you can create pages with sample content and/or configuration for plugins (tt_news, a discussion board, whatever). When an editor wants to create a new page, he can choose one out of these and has nothing has to be further configured.

Users manual

Click on a **page icon** in the page tree and select “New Page Tree” in the context menu in the section named 'Branch Actions'.

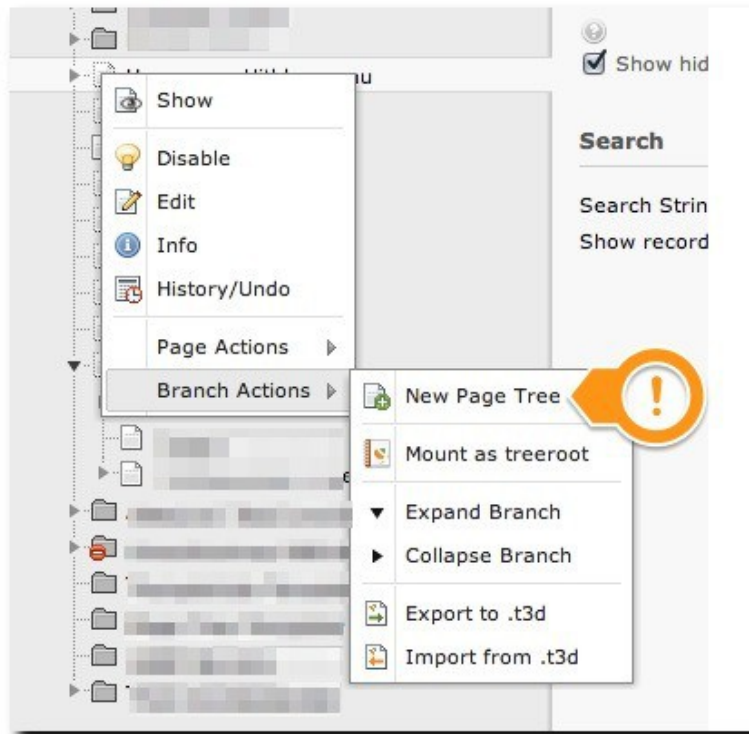


Illustration 1: Click on a page icon in the page tree

Choose the position of the new page tree.

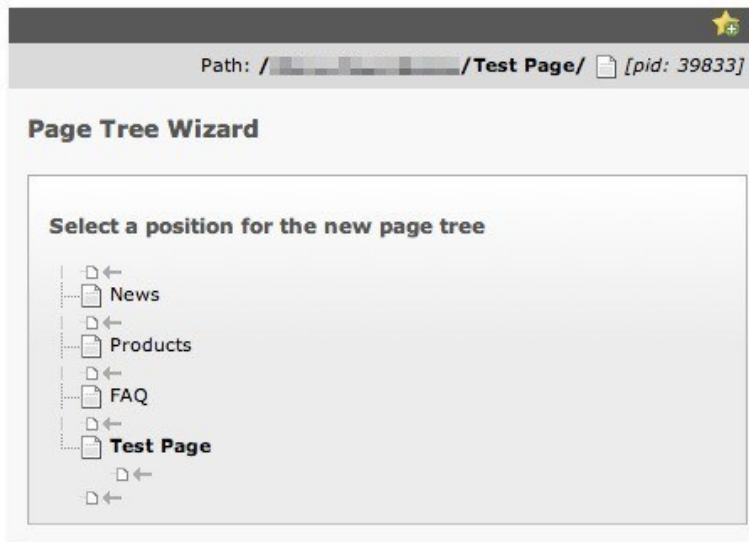
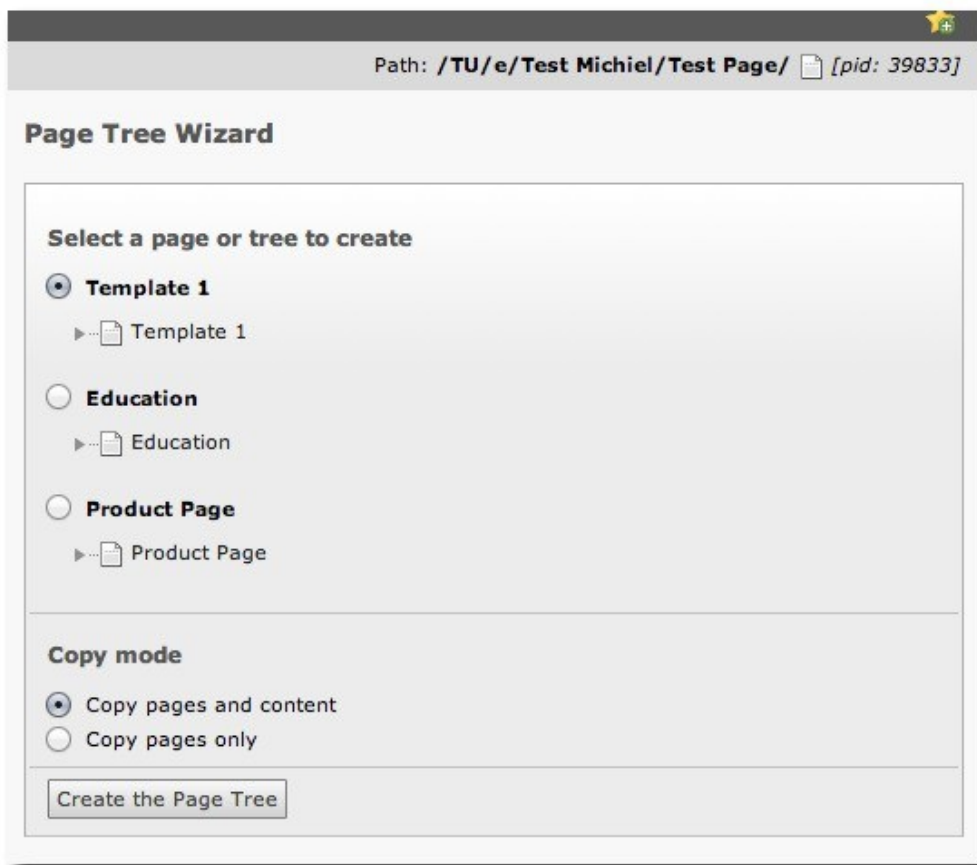


Illustration 2: Select a position for the new page tree

Choose one of the predefined page trees.



The screenshot shows a web browser window with the address bar displaying the path: `/TU/e/Test Michiel/Test Page/` and a document icon with the text `[pid: 39833]`. The main content area is titled **Page Tree Wizard**. It contains two sections. The first section, **Select a page or tree to create**, has three radio button options: **Template 1** (selected), **Education**, and **Product Page**. Each option has a small document icon and a label below it: `Template 1`, `Education`, and `Product Page`. The second section, **Copy mode**, has two radio button options: **Copy pages and content** (selected) and **Copy pages only**. At the bottom of the wizard is a button labeled **Create the Page Tree**.

Illustration 3: Choose one of the template trees and create the tree

After clicking Create the Page Tree, you will be redirected to the page properties of the newly created page.

Administration

Installation

Install the extension using the extension manager.

Configuration

The extension can be configured using TypeScript. You define a storage page. This is the uid of the page that you store your predefined page trees in.

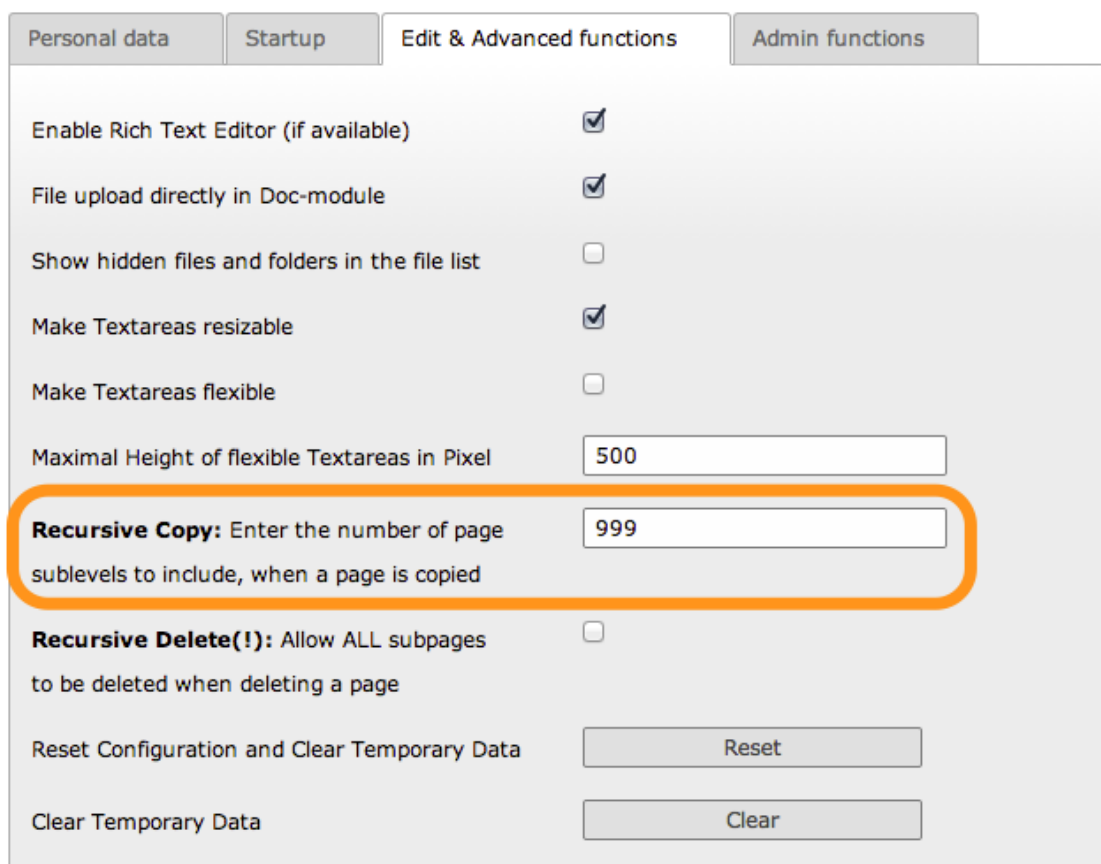
TypoScript Setup:

```
module.tx_pagewizard {
    persistence {
        storagePid = 123
    }
}
```

Any pages and page trees that exist in the folder / page with uid 123, will now show up in the Page Tree Wizard.

Make sure you can copy recursively.

- Go to user settings
- Edit & Advanced Functions
- Recursive Copy
- Enter the number of levels you wish to be able to copy



Personal data	Startup	Edit & Advanced functions	Admin functions
Enable Rich Text Editor (if available) <input checked="" type="checkbox"/>			
File upload directly in Doc-module <input checked="" type="checkbox"/>			
Show hidden files and folders in the file list <input type="checkbox"/>			
Make Textareas resizable <input checked="" type="checkbox"/>			
Make Textareas flexible <input type="checkbox"/>			
Maximal Height of flexible Textareas in Pixel <input type="text" value="500"/>			
Recursive Copy: Enter the number of page sublevels to include, when a page is copied <input type="text" value="999"/>			
Recursive Delete(!): Allow ALL subpages to be deleted when deleting a page <input type="checkbox"/>			
Reset Configuration and Clear Temporary Data <input type="button" value="Reset"/>			
Clear Temporary Data <input type="button" value="Clear"/>			

Illustration 4: Enable recursive copying

Credits

- Reinhard Führicht: Initial development
- Dev-Team Typoheads

Sponsoring

If you also would like to sponsor the further development and bug fixing of this extension then contact me at: michiel_at_maxserv.nl

Known problems

If you find any problems, please report them over at forge:

<http://forge.typo3.org/projects/extension-pagewizard/issues>

Please take some time and make a proper report stating at least:

- version of the extension
- reproducibility
- steps to reproduce
- observed behavior
- expected behavior

Writing a good bug report will help us to fix the bugs faster and better.

TODO

Currently we have no TODO. If you have great innovative ideas, please let us know by posting a feature request:

<http://forge.typo3.org/projects/extension-pagewizard/issues>

Changelog

Version	Date	Changes
2.0.0	8 November 2013	Complete rewrite in ExtBase/FLUID
1.0.5	2007-12-30 CET	Allow/Disallow fields for the user to change according to each pagetype via TS, added feature to call script in a frontend mode to use this extension along with fe-editing. Checking user rights to present only allowed pagetypes. Some minor bugfixes and performance tuning. Removed TS setting allowePageTypeChange.
1.0.4	2007-08-16 CET	Added feature to change page type of the new page and subpages
1.0.3	2007-08-14 CET	Bugfix for usage with templavoila Copy subtrees too Added link to “Open page in Frontend” after creation
1.0.2	2007-08-10 CET	Show “Open in Frontend” link after page creation. New option to copy page without any attached records.
1.0.1	2007-08-09 CET	Manual fixed
1.0.0	2007-08-09 CET	Initial release