



BITCOIN HISTORICAL PRICE DATA



YEAR

SUMMARY for Bitcoin (BTC) - All

(All)

13,198.38
Average Price (\$)

67,566.83
Highest Price (\$)

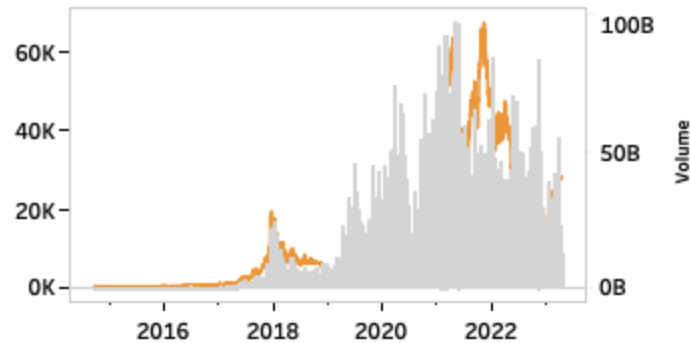
16,279,879,298
Average Volume Sold

50,760,663,652,654
Total Volume Sold

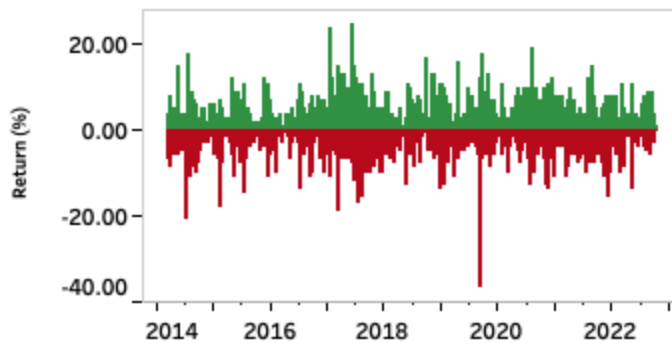
3,126
Trading Days

0.54
Annual volatility

Price (\$) / Volume



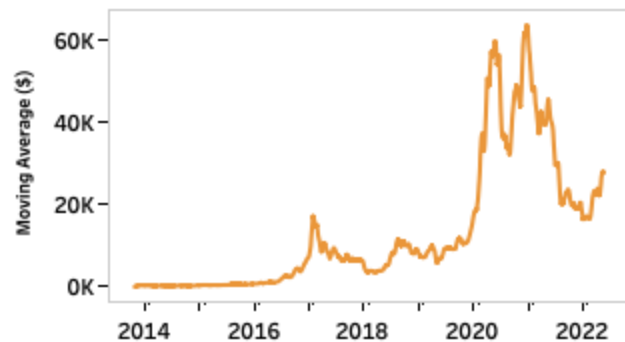
Daily Return (%)



Most volatile days in All

2020-04-01	1.93
2020-03-31	1.93
2020-03-30	1.93
2020-03-25	1.92
2020-03-24	1.92
2020-03-28	1.91
2020-03-27	1.91
2020-03-26	1.91
2020-03-23	1.91
2020-03-29	1.9

Moving Average (\$)



Price Movement (\$) / RSI

