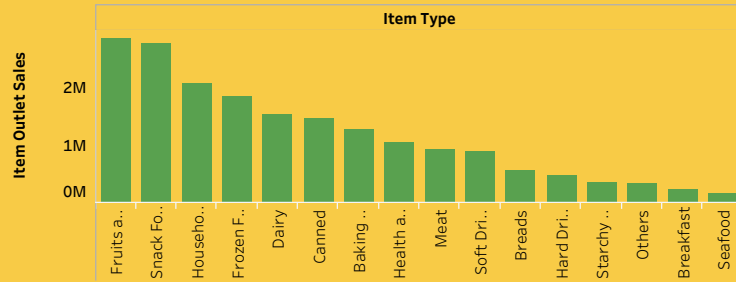


Top Selling Item

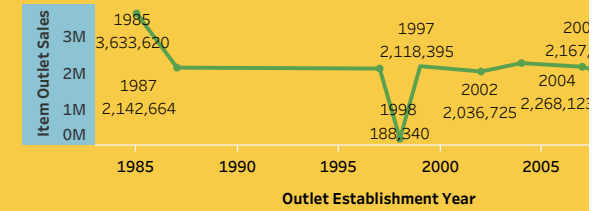


Avg MRP & Item Type

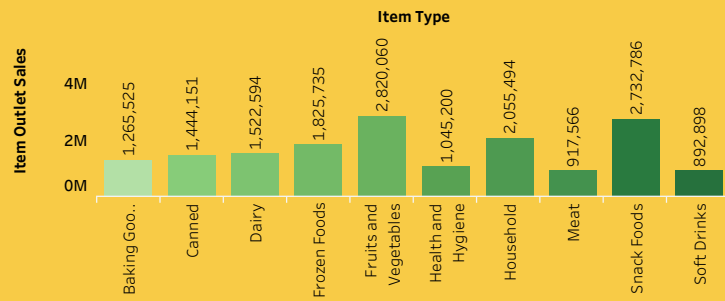


Item Type	
Household	149.42
Dairy	148.50
Starchy Foods	147.84
Snack Foods	146.19
Fruits and Vegetables	144.58
Seafood	141.84
Breakfast	141.79
Breads	140.95
Meat	139.88
Canned	139.76
Frozen Foods	138.50

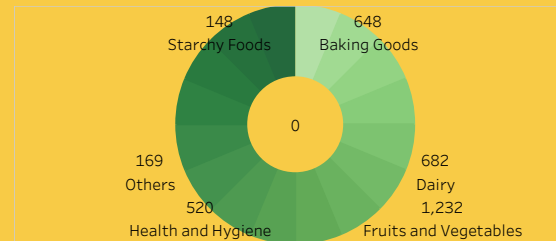
Outlet Est. year and sales performance



Top 10 Item Type vs Sales



Fat Content



Average Outlet type sales

