

Results

Descriptives

Descriptives

	sex	research
N	96	96
Missing	0	0
Standard deviation	0.503	0.502
Minimum	1	1
Maximum	2	2

Frequencies

Frequencies of sex

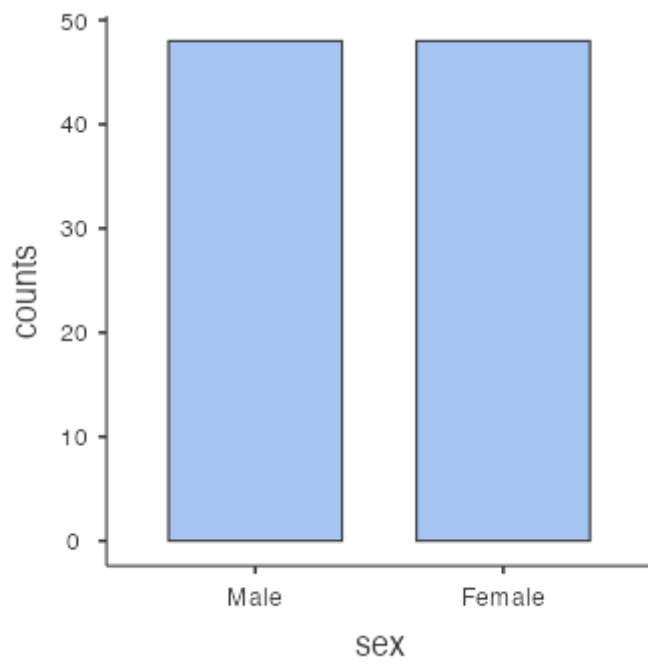
sex	Counts	% of Total	Cumulative %
Male	48	50.0%	50.0%
Female	48	50.0%	100.0%

Frequencies of research

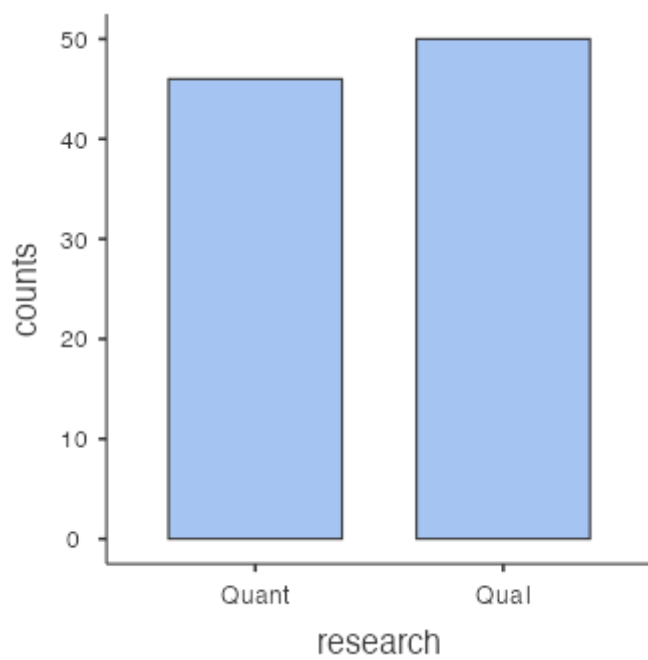
research	Counts	% of Total	Cumulative %
Quant	46	47.9%	47.9%
Qual	50	52.1%	100.0%

Plots

sex



research



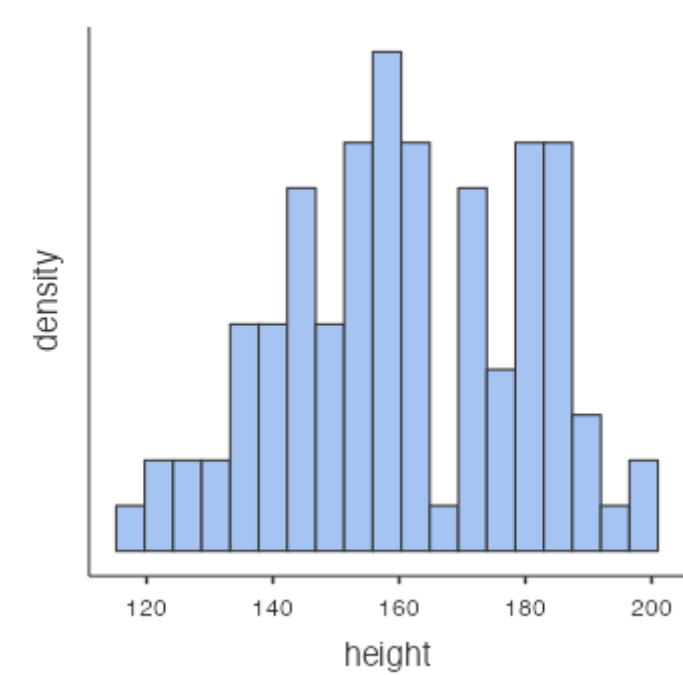
Descriptives

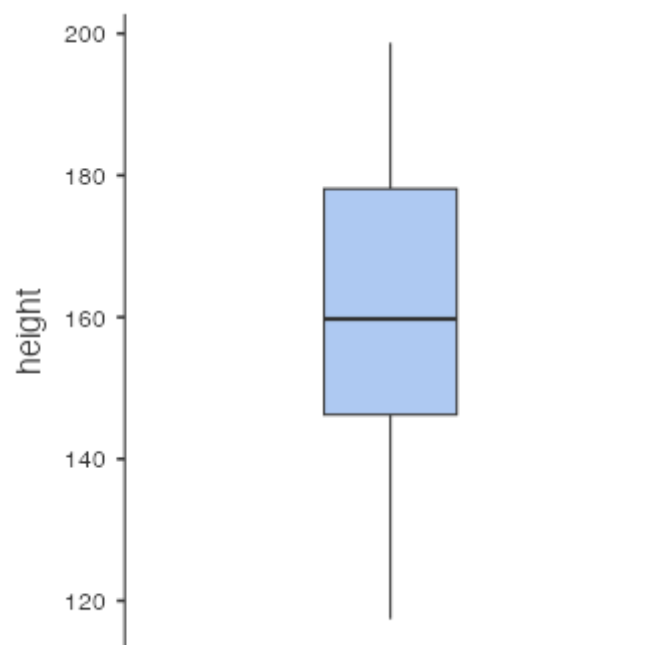
Descriptives

	height	weight
N	96	96
Missing	0	0
Mean	161	67.6
Median	160	65.5
Standard deviation	19.3	17.9
Range	81.3	94.6
Minimum	117	9.20
Maximum	199	104

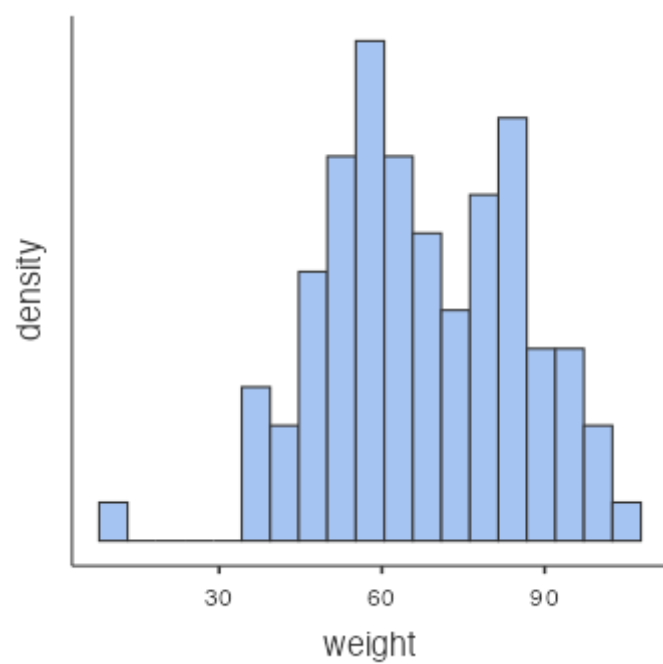
Plots

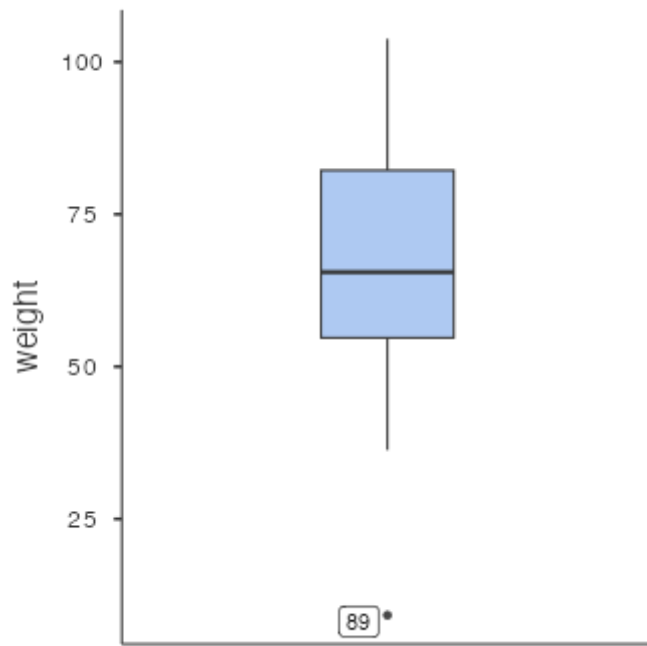
height





weight





References

[1] The jamovi project (2024). *jamovi*. (Version 2.6) [Computer Software]. Retrieved from <https://www.jamovi.org>.

[2] R Core Team (2024). *R: A Language and environment for statistical computing*. (Version 4.4) [Computer software]. Retrieved from <https://cran.r-project.org>. (R packages retrieved from CRAN snapshot 2024-08-07).