

Active

7299

No of Policies

39,096.58M

Total Premium Amount

2,161.60M

Total Annual Premium

10,686.35M

Total Premium Paid

28,410.24M

Total Premium Payable

38.66M

Underwriting Expense

Policy Type

All

Policy Name

All

Sales Agent

All

Year

All


State

All

Occupation

All

Customer ID	Policy Holder Name	Tenure (Years)	Premium Duration	Payment Frequency	Premium Amount	Total Annual Premium	Total Premium Amount	Total Premium Paid	Total Premium Payable	Subtotal
CUST-100128	Anika Ranganathan	20	4	Monthly	96,625.15	11,59,501.80	2,31,90,036.00	46,38,007.20	1,85,52,028.80	
CUST-100371	Prerak Chaudhari	10	5	Monthly	9,178.36	1,10,140.32	11,01,403.20	5,50,701.60	5,50,701.60	
CUST-100422	Charvi Iyengar	10	2	Quarterly	74,057.15	2,96,228.60	29,62,286.00	5,92,457.20	23,69,828.80	
CUST-100613	Mehul Grover	10	3	Quarterly	63,604.34	2,54,417.36	25,44,173.60	7,63,252.08	17,80,921.52	
CUST-101321	Tara Kannan	20	10	Monthly	46,992.27	5,63,907.24	1,12,78,144.80	56,39,072.40	56,39,072.40	
CUST-101432	Myra Guha	10	5	Quarterly	28,986.81	1,15,947.24	11,59,472.40	5,79,736.20	5,79,736.20	
CUST-101520	Ivana Tailor	12	2	Monthly	16,293.49	1,95,521.88	23,46,262.56	3,91,043.76	19,55,218.80	
CUST-101521	Hunar Iyer	20	3	Monthly	79,475.89	9,53,710.68	1,90,74,213.60	28,61,132.04	1,62,13,081.56	
CUST-101582	Suhana Char	10	6	Annually	93,058.45	93,058.45	9,30,584.50	5,58,350.70	3,72,233.80	
CUST-101607	Aaryahi Chaudhary	20	1	Quarterly	5,096.90	20,387.60	4,07,752.00	20,387.60	3,87,364.40	
CUST-101730	Tara Konda	20	4	Monthly	29,951.85	3,59,422.20	71,88,444.00	14,37,688.80	57,50,755.20	
CUST-101848	Kaira Mand	10	7	Annually	17,766.82	17,766.82	1,77,668.20	1,24,367.74	53,300.46	
CUST-102138	Raunak Bahri	20	6	Monthly	13,444.23	1,61,330.76	32,26,615.20	9,67,984.56	22,58,630.64	
CUST-102257	Amani Swamy	20	2	Quarterly	30,540.66	1,22,162.64	24,43,252.80	2,44,325.28	21,98,927.52	
CUST-102412	Adah Chatterjee	20	9	Quarterly	5,360.40	21,441.60	4,28,832.00	1,92,974.40	2,35,857.60	
CUST-102469	Vanya Trivedi	25	2	Annually	44,146.80	44,146.80	11,03,670.00	88,293.60	10,15,376.40	
CUST-102502	Sara Lalla	10	4	Annually	99,582.56	99,582.56	9,95,825.60	3,98,330.24	5,97,495.36	
CUST-102502	Sara Lalla	12	8	Monthly	68,188.29	8,18,259.48	98,19,113.76	65,46,075.84	32,73,037.92	
CUST-102639	Vivaan Sood	25	9	Annually	67,106.58	67,106.58	16,77,664.50	6,03,959.22	10,73,705.28	
CUST-102716	Jayant Wali	25	4	Quarterly	43,343.59	1,73,374.36	43,34,359.00	6,93,497.44	36,40,861.56	
CUST-102796	Jivin Garde	20	3	Quarterly	42,472.75	1,69,891.00	33,97,820.00	5,09,673.00	28,88,147.00	
Total					38,30,23,302.71	2,16,16,03,005.28	39,09,65,83,752.39	10,68,63,48,042.97	28,41,02,35,709.42	



Active

7299

No of Policies

39,096.58M

Total Premium Amount

2,161.60M

Total Annual Premium

10,686.35M

Total Premium Paid

28,410.24M

Total Premium Payable

38.66M

Underwriting Expense

Policy Type

All

Policy Name

All

Sales Agent

All

Year

All

State

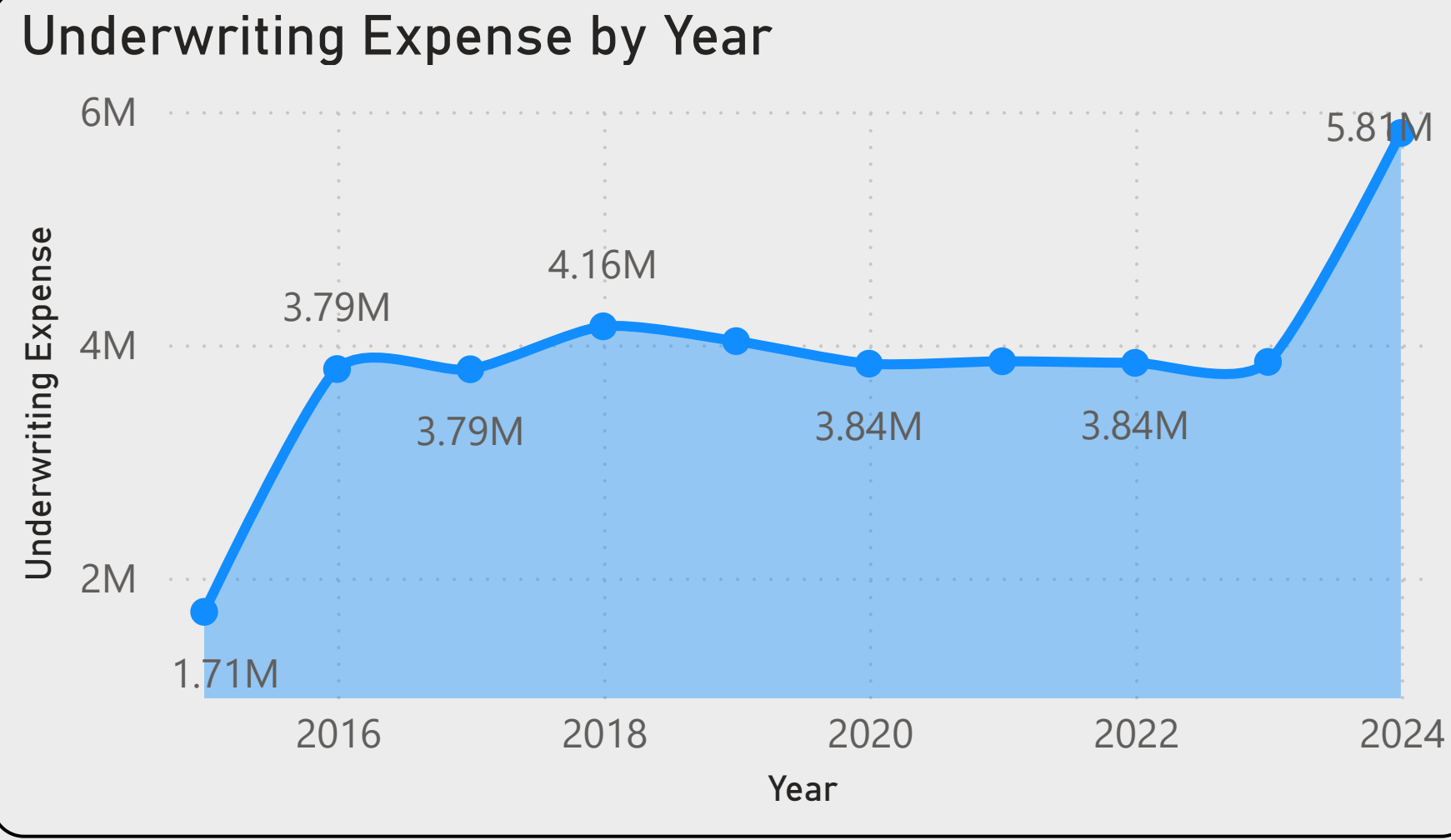
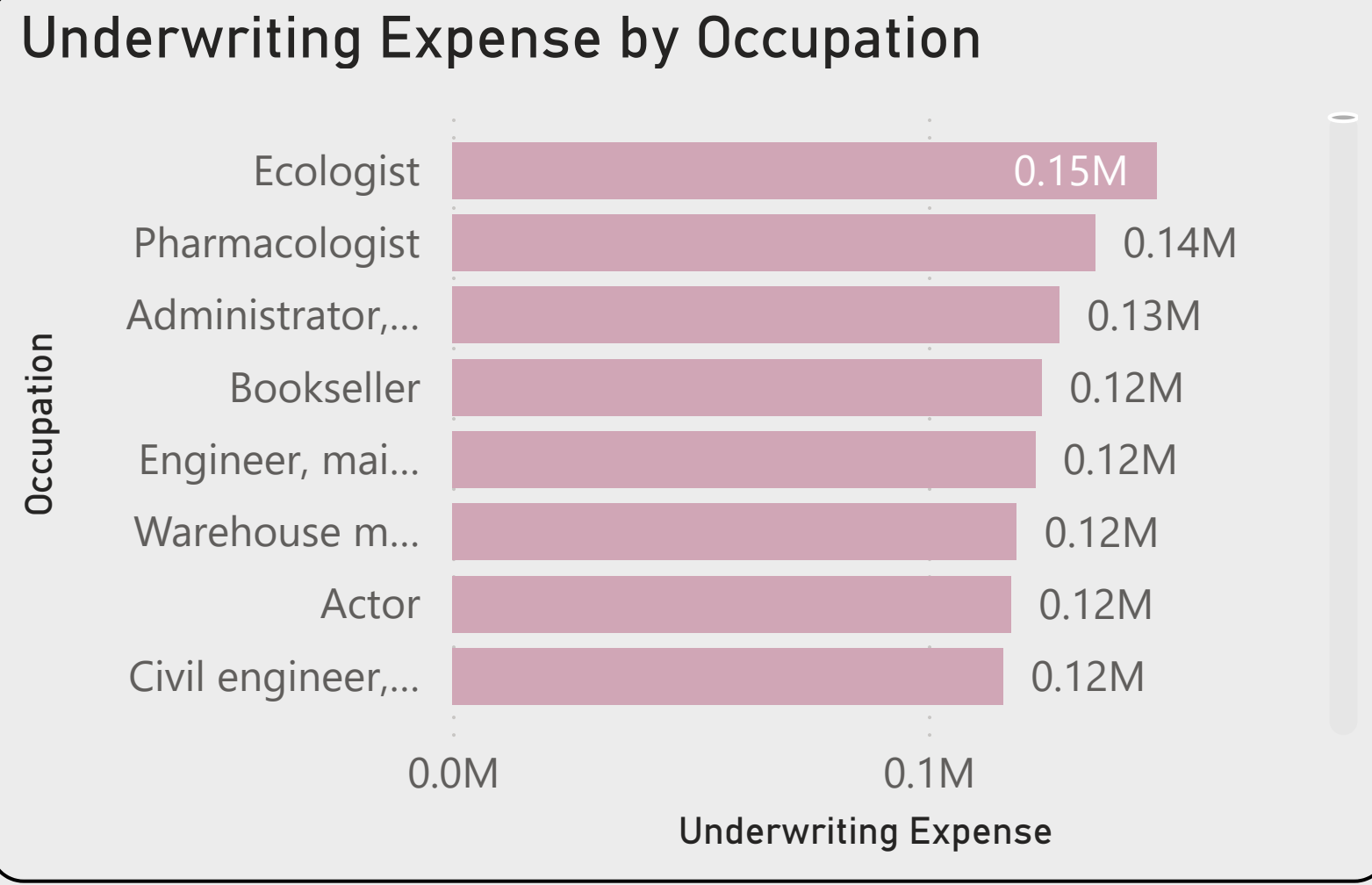
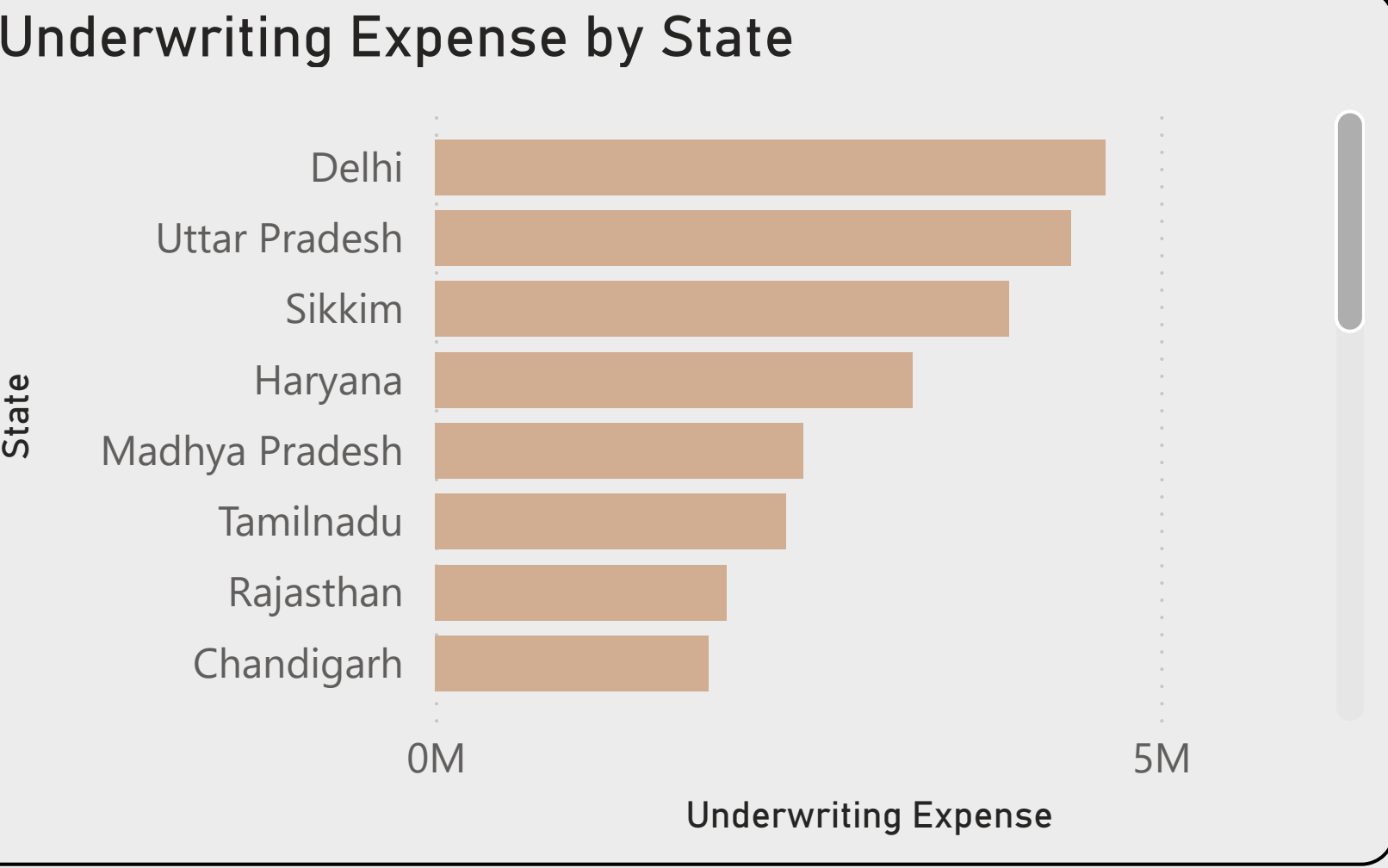
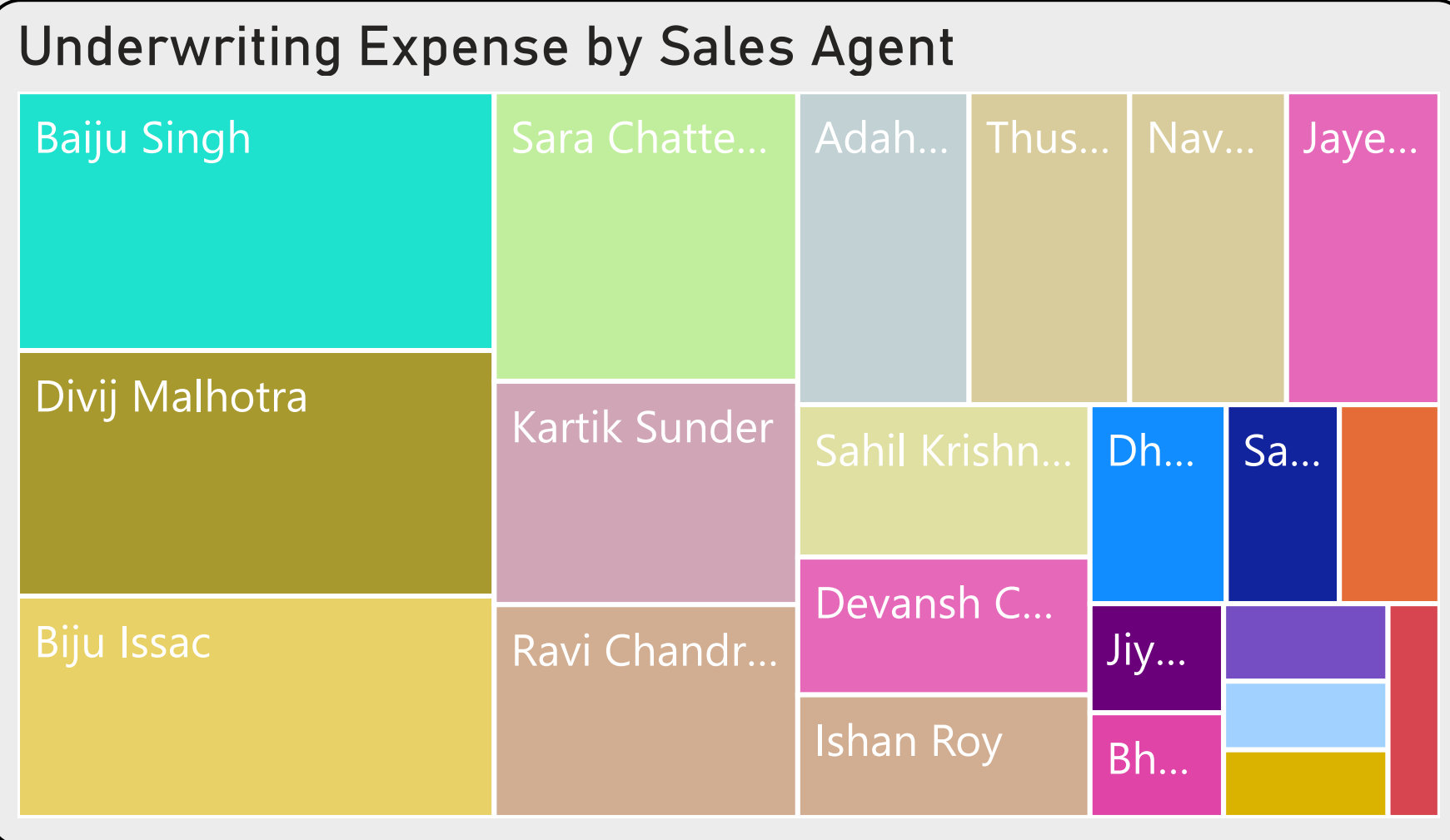
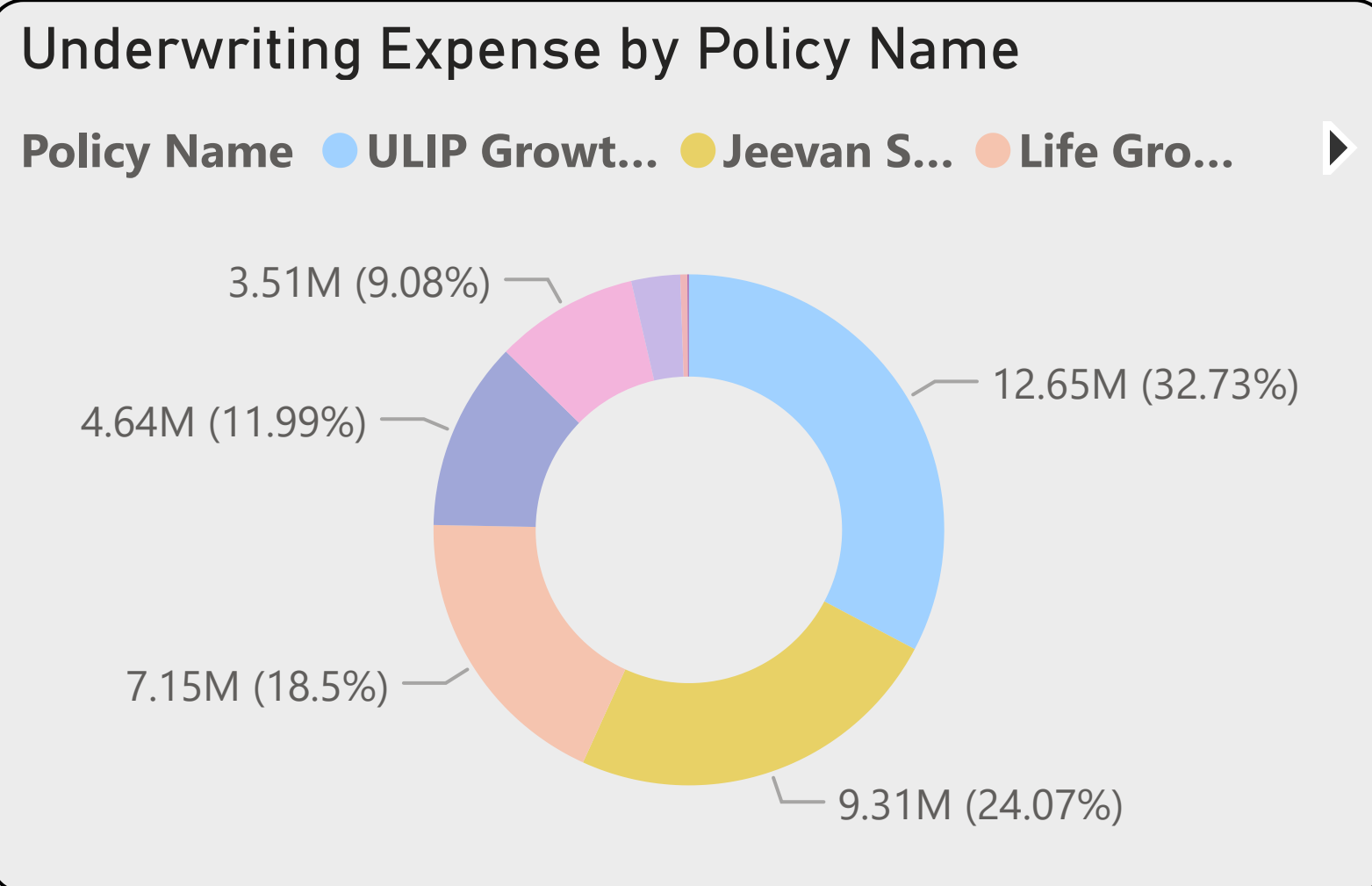
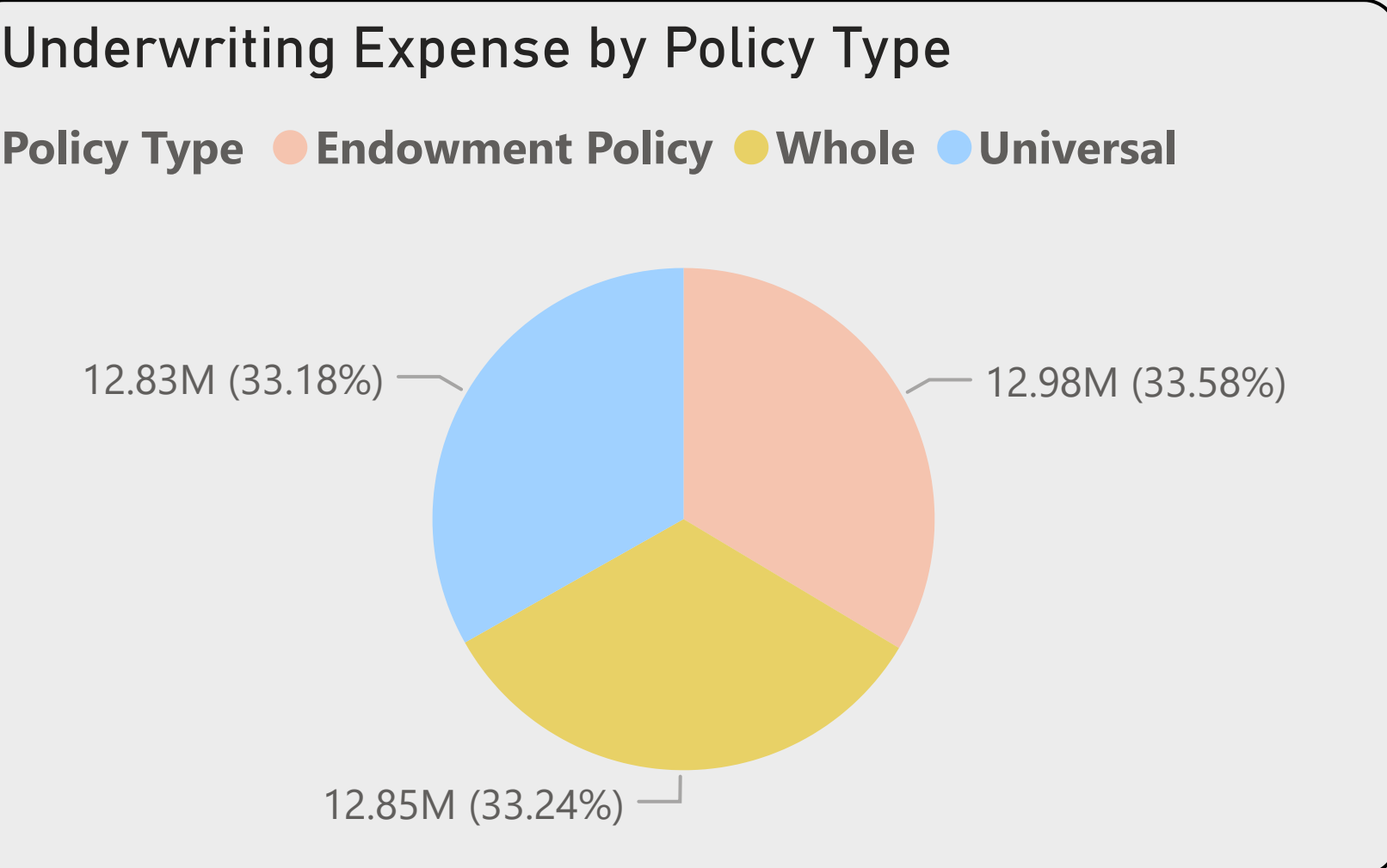
All


Occupation

All

Visual Parameter

Underwriting Expe...





Active

Policy Type

All

Policy Name

All

Sales Agent

All

Year

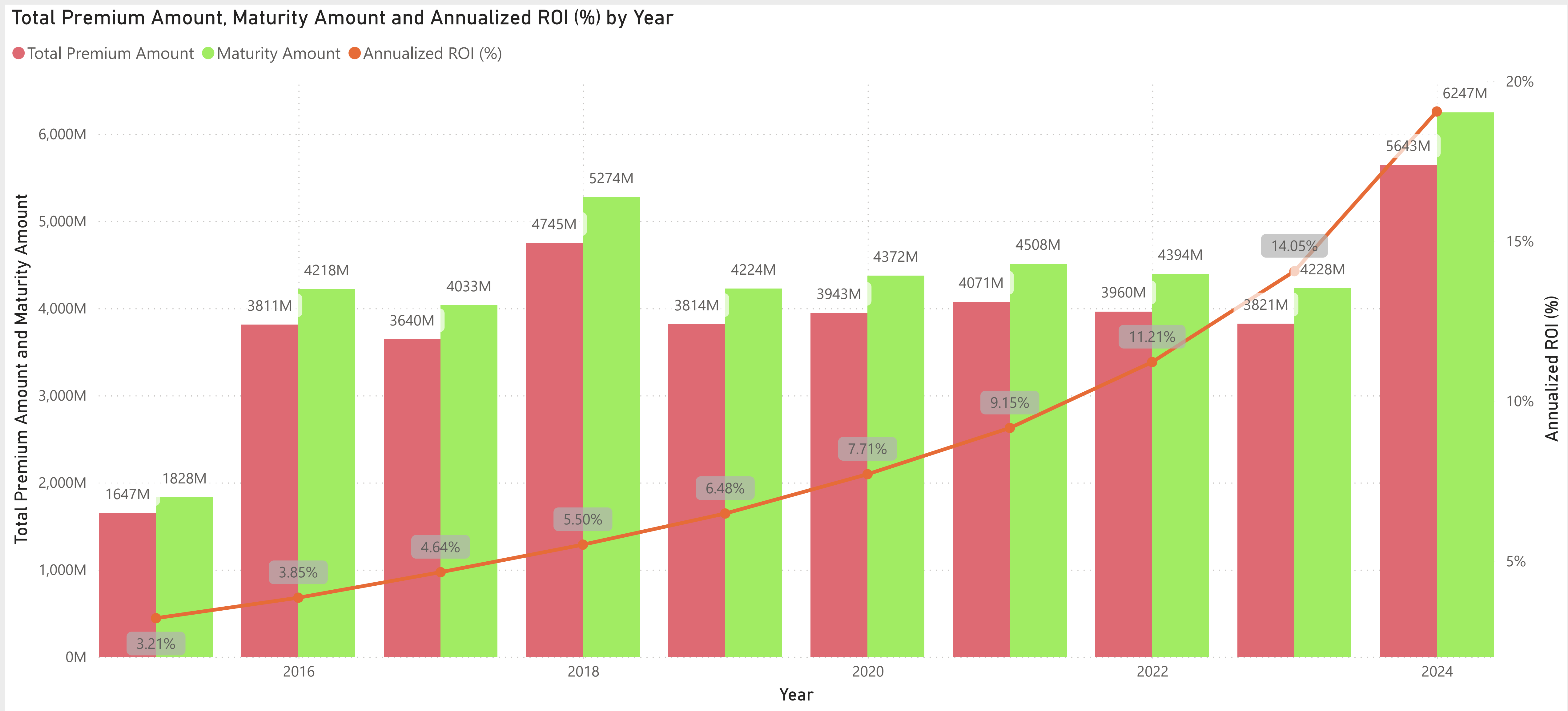
All

State

All

Occupation

All



Active

Policy Type

All

Policy Name

All

Sales Agent

All

Year

All

State

All

Tenure (Years)

20

25

Total Annual Premium, Sum Assured INR/Coverage Amount and Annualized ROI (%) by Year

● Total Annual Premium ● Sum Assured INR/Coverage Amount ● Annualized ROI (%)

Year	Total Annual Premium (M)	Sum Assured INR/Coverage Amount (M)	Annualized ROI (%)
2035	38M	141M	3.96%
2036	89M	335M	4.51%
2037	82M	318M	5.13%
2038	102M	335M	5.84%
2039	89M	295M	6.65%
2040	112M	395M	6.92%
2041	140M	489M	7.51%
2042	137M	512M	8.62%
2043	163M	560M	9.94%
2044	174M	654M	12.52%
2045	52M	181M	7.18%
2046	51M	220M	8.15%
2047	55M	179M	9.44%
2048	45M	188M	11.25%
2049	70M	282M	14.26%

Active

3,338.85M

Total Premium Amount

313.51M

Total Annual Premium

2,350.20M

Total Premium Paid

988.65M

Total Premium Payable

29.61%

% Premium Payable

70.39%

% Premium Paid

Policy Type

All

Policy Name

All

Sales Agent

All

Year

All

State

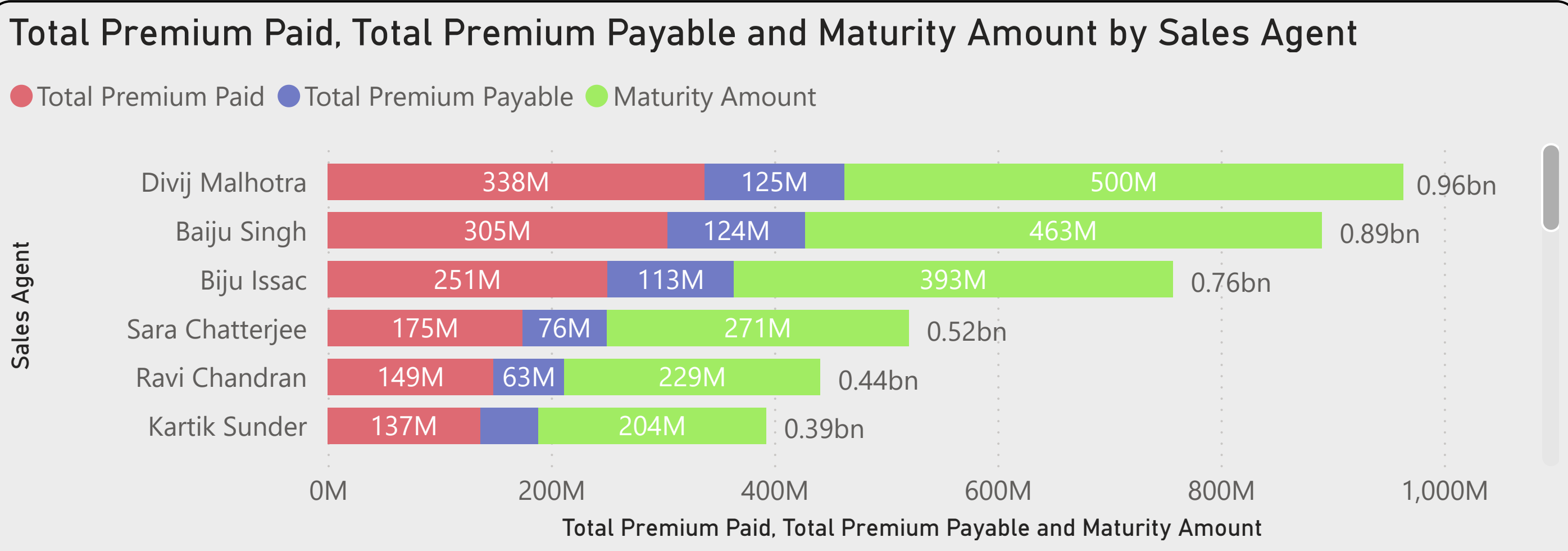
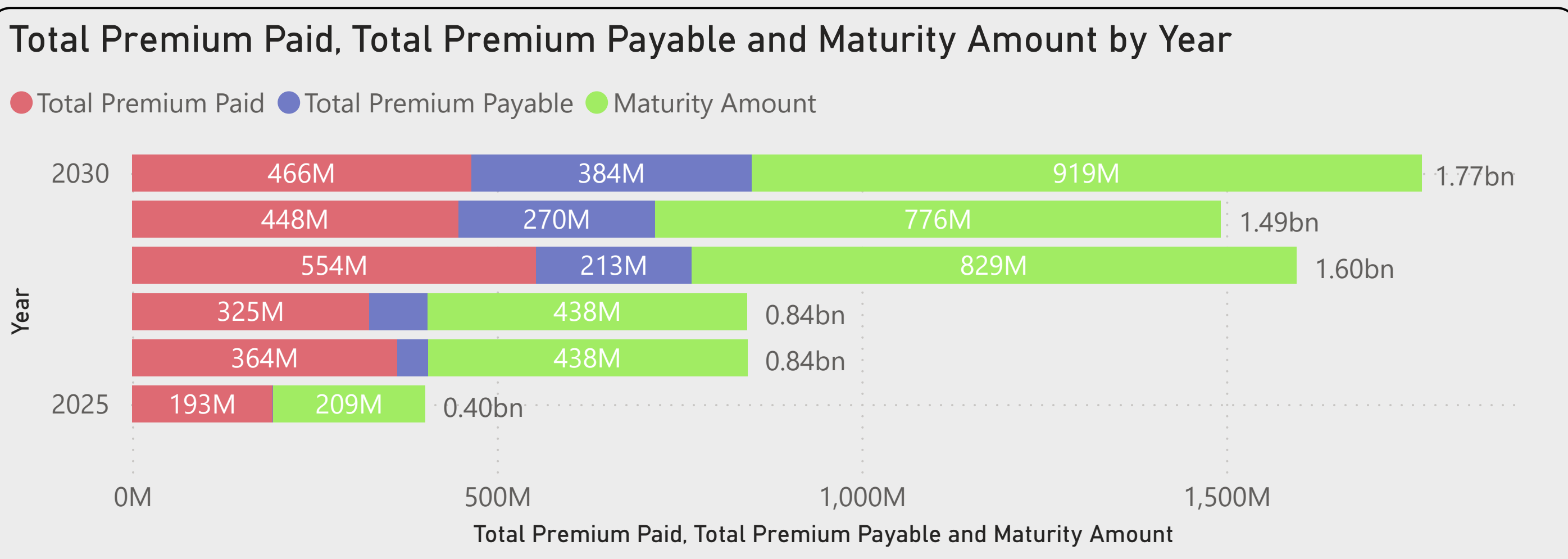
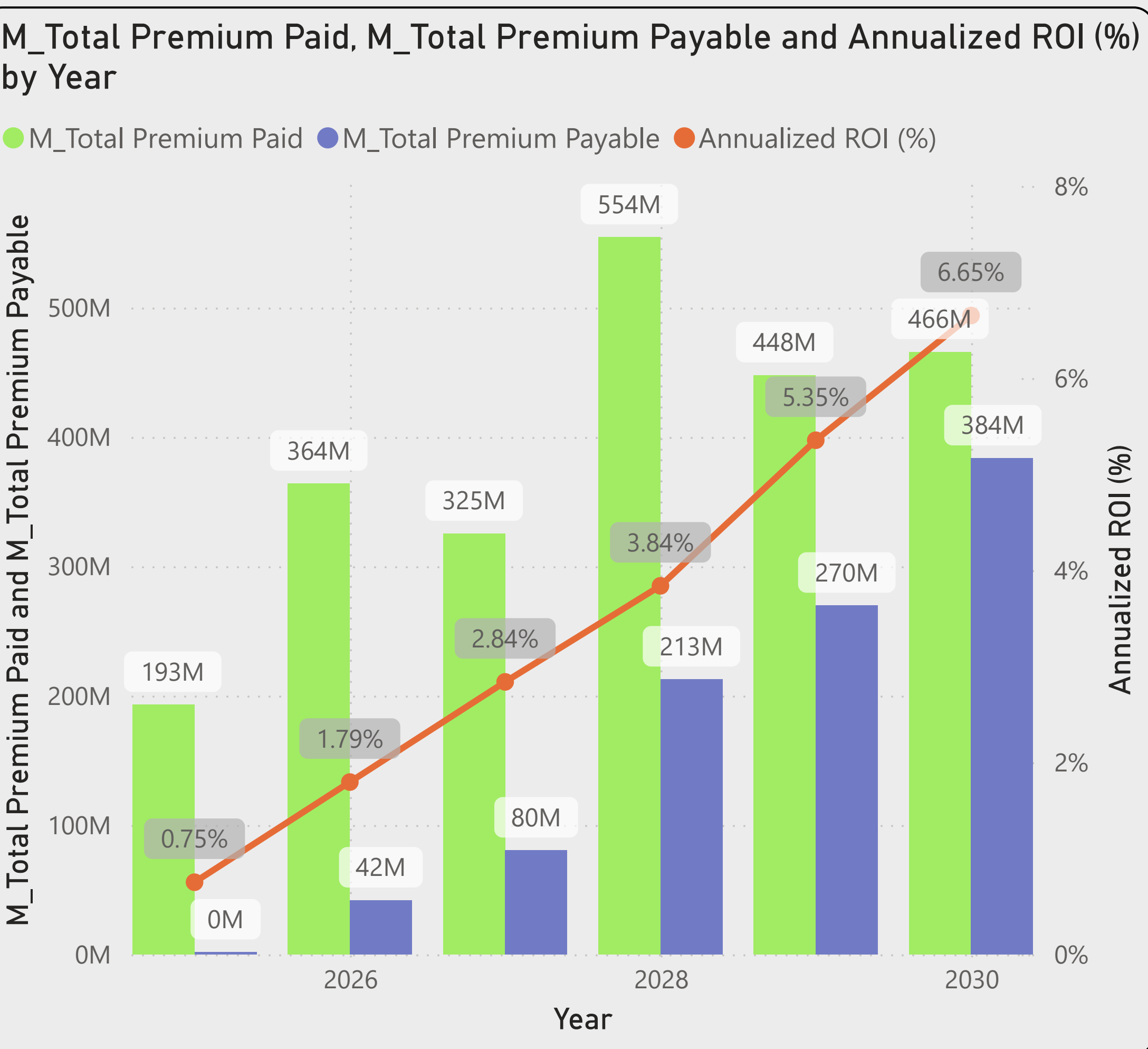
All

Occupation

All

Payment Bucket

Payable in 5 Years



Active

5,811.71M

Total Premium Amount

485.58M

Total Annual Premium

2,111.60M

Total Premium Paid

3,700.12M

Total Premium Payable

63.67%

% Premium Payable

36.33%

% Premium Paid

Tenure Date

01-01-2030

Policy Type

All

Policy Name

All

Sales Agent

All

Year

All

State

All

Occupation

All

Matrix

Chart

Rows

☒ Select all

☐ Policy Holder Name

☒ Sales Agent

☐ Policy Name

☐ Policy Type

☒ Regional Manager Name

☒ Zonal Manager Name

☐ Tenure Date

☐ Gender

☐ State

Zonal Manager Name	Regional Manager Name	Sales Agent	Total Annual Premium	Total Premium Amount	Total Premium Paid	Total Premium Payable	Ur
☐ Lakshmi Iyer	☐ Ravi Menon	Devansh Choudhury	1,85,34,751.74	21,49,40,469.82	8,39,35,056.05	13,10,05,413.77	
		Faiyaz Kothari	53,02,381.99	6,28,24,508.76	2,30,84,367.68	3,97,40,141.08	
		Jayesh Jain	2,52,33,800.70	28,28,63,839.06	10,17,39,270.60	18,11,24,568.46	
		Jiya Kumer	5,89,882.44	58,98,824.40	29,49,412.20	29,49,412.20	
		Ravi Chandran	3,30,29,793.13	40,06,33,791.56	14,63,84,324.27	25,42,49,467.29	
		Sara Chatterjee	2,06,034.00	24,72,408.00	12,36,204.00	12,36,204.00	
		Tanya Shetty	53,60,380.66	5,73,28,061.39	1,78,84,946.19	3,94,43,115.20	
		Total	8,82,57,024.66	1,02,69,61,902.99	37,72,13,580.99	64,97,48,322.00	
		Total	8,82,57,024.66	1,02,69,61,902.99	37,72,13,580.99	64,97,48,322.00	
☐ Rohit Kapoor	☐ Ananya Sharma	Baiju Singh	6,31,71,935.73	78,33,03,029.46	30,34,97,921.83	47,98,05,107.63	
		Devansh Choudhury	7,32,732.00	74,16,141.76	4,82,662.40	69,33,479.36	
		Divij Malhotra	4,88,23,689.87	58,56,88,355.86	21,10,61,188.19	37,46,27,167.67	
		Jayesh Jain	3,53,999.92	35,39,999.20	11,61,582.32	23,78,416.88	
		Navya Goel	1,99,77,819.59	25,88,50,655.55	10,21,77,495.14	15,66,73,160.41	
		Samar Gokhale	1,08,99,159.98	11,84,33,355.58	3,08,40,675.34	8,75,92,680.24	
		Sara Chatterjee	3,91,09,771.38	45,23,07,406.27	15,93,18,924.37	29,29,88,481.90	
		Total	18,30,69,108.47	2,20,95,38,943.68	80,85,40,449.59	1,40,09,98,494.09	
		Ishan Roy	1,89,03,309.36	23,86,83,372.03	8,93,47,373.53	14,93,35,998.50	
		Jiya Kumer	14,526.17	2,17,892.55	1,01,683.19	1,16,209.36	
		Kartik Sunder	3,18,59,839.16	35,58,80,019.88	11,91,34,011.00	23,67,46,008.88	
		Raunak Johal	8,88,814.92	1,33,32,223.80	71,10,519.36	62,21,704.44	
		Sahil Krishnamurthy	1,00,02,748.20	22,80,85,170.35	8,16,44,350.22	14,64,40,820.13	