Lathropolis (586967580732862464) Week 12 Report

Enjoying the app? Please consider donating to support its development: Donate

Metrics	Page
<u>League Standings</u>	 2
Playoff Probabilities	 2
League Median Matchup Standings	 3
Team Power Rankings	 4
Team Z-Score Rankings	 4
Team Score Rankings	 5
Team Coaching Efficiency Rankings	 5
Team Luck Rankings	 5
Team Optimal Score Rankings	 6
Bad Boy Rankings	 7
Beef Rankings	 7
Top Performers	Page
Weekly Top Scorers	 8
Weekly Highest Coaching Efficiency	 8
Charts	Page
COVID-19 Risk	 9
Time Series Charts	 10
Teams	Page
Big Splash Mountain	 11
<u>BigUncleDad</u>	 12
Dalvy and his Friends	 13
D'Brettshaw Favruson	 14
Flat Bigfoot Theory	 15
Frat Ryan and the Enigmas	 16
Fresh Prince of Helaire	 17
Hide and Zeke	 18
Joe's Phat Hawg	 19
Loss Sense of Snell	 20
Top Jimmy	 21
ZZWolf	 22
Appendices	Page
Appendix I: Rankings & Metrics	 24

League Standings

Place	Team	Manager	Record	Points For	Points Against	Streak	Waiver	FAAB	Moves	Trades
1	D'Brettshaw Favruson	dbrettshaw	10-2-0 (0.833)	1309.85	1104.58	W-3	5	\$23	42	0
2	Hide and Zeke	mdallman2570	9-3-0 (0.750)	1439.8	1220.93	L-1	11	\$21	17	1
3	Fresh Prince of Helaire	drewdavis522	8-4-0 (0.667)	1495.76	1224.83	W-4	12	\$15	36	0
4	Frat Ryan and the Enigmas	sdcalmes	7-5-0 (0.583)	1347.55	1323.97	W-1	3	\$17	45	0
5	BigUncleDad	BigUncleDad	6-6-0 (0.500)	1372.91	1332.69	L-1	1	\$55	10	0
6	Flat Bigfoot Theory	STLhomie	6-6-0 (0.500)	1328.23	1373.3	W-1	6	\$23	42	0
7	Dalvy and his Friends	KittleMyTittles	6-6-0 (0.500)	1293.53	1294.88	L-1	7	\$11	21	0
8	Loss Sense of Snell	SlickVic	6-6-0 (0.500)	1246.83	1381.16	W-1	9	\$30	55	3
9	Joe's Phat Hawg	jalt	5-7-0 (0.417)	1444.51	1485.85	W-2	2	\$63	19	3
10	ZZWolf	ZZWolf	4-8-0 (0.333)	1174.6	1314.55	L-3	8	\$72	18	0
11	Big Splash Mountain	BigAndy	3-9-0 (0.250)	1177.6	1388.46	L-5	10	\$0	18	0
12	Top Jimmy	jstecker13	2-10-0 (0.167)	1314.8	1500.77	L-6	4	\$30	27	1

Playoff Probabilities

Playoff probabilities were calculated using 150,000 Monte Carlo simulations to predict team performances through the end of the regular fantasy season.

Team	Manager	Record	Playoffs	Needed	1st	2nd	3rd	4th	5th	6th
D'Brettshaw Favruson	dbrettshaw	10-2-0 (0.833)	100.00%	0 wins	75.00%	25.00%	0.00%	0.00%	0.00%	0.00%
Hide and Zeke	mdallman2570	9-3-0 (0.750)	100.00%	0 wins	25.00%	50.06%	24.93%	0.00%	0.00%	0.00%
Fresh Prince of Helaire	drewdavis522	8-4-0 (0.667)	100.00%	0 wins	0.00%	24.93%	75.07%	0.00%	0.00%	0.00%
Frat Ryan and the Enigmas	sdcalmes	7-5-0 (0.583)	100.00%	0 wins	0.00%	0.00%	0.00%	75.04%	24.96%	0.00%
BigUncleDad	BigUncleDad	6-6-0 (0.500)	56.25%	1 win	0.00%	0.00%	0.00%	24.96%	25.02%	6.26%
Flat Bigfoot Theory	STLhomie	6-6-0 (0.500)	56.22%	1 win	0.00%	0.00%	0.00%	0.00%	25.04%	31.17%
Dalvy and his Friends	KittleMyTittles	6-6-0 (0.500)	37.54%	1 win	0.00%	0.00%	0.00%	0.00%	12.50%	25.04%
Loss Sense of Snell	SlickVic	6-6-0 (0.500)	25.12%	1 win	0.00%	0.00%	0.00%	0.00%	6.21%	18.91%
Joe's Phat Hawg	jalt	5-7-0 (0.417)	24.87%	2 wins	0.00%	0.00%	0.00%	0.00%	6.26%	18.62%
ZZWolf	ZZWolf	4-8-0 (0.333)	0.00%	3 wins	0.00%	0.00%	0.00%	0.00%	0.00%	0.00%
Big Splash Mountain	BigAndy	3-9-0 (0.250)	0.00%	4 wins	0.00%	0.00%	0.00%	0.00%	0.00%	0.00%
Top Jimmy	jstecker13	2-10-0 (0.167)	0.00%	5 wins	0.00%	0.00%	0.00%	0.00%	0.00%	0.00%

League Median Matchup Standings

League standings when every team plays against the league median score each week.

WEEK 12 LEAGUE MEDIAN SCORE: 112.95

Place	Team	Manager	Combined Record	Median Record	Season +/- Median	Median Streak
1	Fresh Prince of Helaire	drewdavis522	17-7-0 (0.708)	9-3-0 (0.750)	207.89	W-4
2	Hide and Zeke	mdallman2570	17-7-0 (0.708)	8-4-0 (0.667)	161.93	L-1
3	D'Brettshaw Favruson	dbrettshaw	17-7-0 (0.708)	7-5-0 (0.583)	10.33	W-3
4	Joe's Phat Hawg	jalt	14-10-0 (0.583)	9-3-0 (0.750)	140.29	W-2
5	Frat Ryan and the Enigmas	sdcalmes	14-10-0 (0.583)	7-5-0 (0.583)	69.48	W-1
6	BigUncleDad	BigUncleDad	13-11-0 (0.542)	7-5-0 (0.583)	81.09	L-1
7	Flat Bigfoot Theory	STLhomie	12-12-0 (0.500)	6-6-0 (0.500)	-7.74	L-1
8	Loss Sense of Snell	SlickVic	12-12-0 (0.500)	6-6-0 (0.500)	-69.54	W-1
9	Top Jimmy	jstecker13	9-15-0 (0.375)	7-5-0 (0.583)	7.58	W-1
10	Dalvy and his Friends	KittleMyTittles	9-15-0 (0.375)	3-9-0 (0.250)	-29.84	L-3
11	ZZWolf	ZZWolf	6-18-0 (0.250)	2-10-0 (0.167)	-150.07	L-4
12	Big Splash Mountain	BigAndy	4-20-0 (0.167)	1-11-0 (0.083)	-154.12	L-5

Team Power Rankings

Average of weekly score, coaching efficiency and luck ranks.

Power Rank	Team	Manager	Season Avg. (Place)
3.0*	Joe's Phat Hawg	jalt	6.58 (9)
3.0*	Fresh Prince of Helaire	drewdavis522	5.00 (1)
4.0	D'Brettshaw Favruson	dbrettshaw	5.42 (3)
5.0	Frat Ryan and the Enigmas	sdcalmes	6.33 (7)
6.0*	Flat Bigfoot Theory	STLhomie	5.83 (6)
6.0*	Loss Sense of Snell	SlickVic	6.42 (8)
6.0*	Hide and Zeke	mdallman2570	5.17 (2)
6.0*	Dalvy and his Friends	KittleMyTittles	5.58 (4)
7.0	Top Jimmy	jstecker13	6.67 (10)
8.0	Big Splash Mountain	BigAndy	7.42 (11)
9.0	BigUncleDad	BigUncleDad	5.75 (5)
10.0	ZZWolf	ZZWolf	7.50 (12)

^{*}Tie(s).

Team Z-Score Rankings

Measure of standard deviations away from mean for a score. Shows teams performing above or below their normal scores for the current week. See <u>Standard Score</u>.

Place	Team	Manager	Z-Score
1	Joe's Phat Hawg	jalt	3.72
2	D'Brettshaw Favruson	dbrettshaw	0.98
3	Top Jimmy	jstecker13	0.9
4	Frat Ryan and the Enigmas	sdcalmes	0.55
5	Loss Sense of Snell	SlickVic	0.45
6	Fresh Prince of Helaire	drewdavis522	0.11
7	Hide and Zeke	mdallman2570	-0.51
8	Dalvy and his Friends	KittleMyTittles	-0.54
9	ZZWolf	ZZWolf	-0.6
10	Flat Bigfoot Theory	STLhomie	-0.68
11	Big Splash Mountain	BigAndy	-0.85
12	BigUncleDad	BigUncleDad	-0.92

Team Score Rankings

Place	Team	Manager	Points	Season Avg. (Place)
1	Joe's Phat Hawg	jalt	190.30	120.38 (2)
2	D'Brettshaw Favruson	dbrettshaw	129.50	109.15 (8)
3	Fresh Prince of Helaire	drewdavis522	127.04	124.65 (1)
4	Top Jimmy	jstecker13	125.85	109.57 (7)
5	Frat Ryan and the Enigmas	sdcalmes	125.15	112.30 (5)
6	Loss Sense of Snell	SlickVic	115.25	103.90 (10)
7	Hide and Zeke	mdallman2570	110.65	119.98 (3)
8	Dalvy and his Friends	KittleMyTittles	95.50	107.79 (9)
9	Flat Bigfoot Theory	STLhomie	94.00	110.69 (6)
10	BigUncleDad	BigUncleDad	92.14	114.41 (4)
11	Big Splash Mountain	BigAndy	87.35	98.13 (11)
12	ZZWolf	ZZWolf	85.64	97.88 (12)

Team Coaching Efficiency Rankings

Place	Team	Manager	Coaching Efficiency (%)	Season Avg. (Place)
1	Dalvy and his Friends	KittleMyTittles	100.00%	92.94% (3)
2	Hide and Zeke	mdallman2570	99.37%	89.98% (7)
3	Fresh Prince of Helaire	drewdavis522	97.62%	94.20% (1)
4	Joe's Phat Hawg	jalt	95.29%	87.40% (10)
5	Big Splash Mountain	BigAndy	89.00%	89.88% (8)
6	D'Brettshaw Favruson	dbrettshaw	88.40%	89.60% (9)
7	Top Jimmy	jstecker13	85.64%	91.40% (5)
8	BigUncleDad	BigUncleDad	85.09%	93.72% (2)
9	Frat Ryan and the Enigmas	sdcalmes	84.99%	85.87% (11)
10	Flat Bigfoot Theory	STLhomie	84.53%	91.60% (4)
11	Loss Sense of Snell	SlickVic	83.85%	90.18% (6)
12	ZZWolf	ZZWolf	83.71%	85.66% (12)

Team Luck Rankings

Place	Team	Manager	Luck	Season Avg. (Place)	Weekly Record (W-L)
1	Flat Bigfoot Theory	STLhomie	72.73%	0.00% (6)	3-8
2	Loss Sense of Snell	SlickVic	45.45%	4.55% (5)	6-5
3	Frat Ryan and the Enigmas	sdcalmes	36.36%	0.00% (6)	7-4
4	Fresh Prince of Helaire	drewdavis522	18.18%	0.00% (6)	9-2
5	D'Brettshaw Favruson	dbrettshaw	9.09%	33.33% (1)	10-1
6*	Joe's Phat Hawg	jalt	0.00%	-20.45% (9)	11-0
6*	ZZWolf	ZZWolf	0.00%	5.30% (4)	0-11
7	Big Splash Mountain	BigAndy	-9.09%	-3.03% (7)	1-10
8	BigUncleDad	BigUncleDad	-18.18%	-4.55% (8)	2-9
9	Dalvy and his Friends	KittleMyTittles	-36.36%	7.58% (3)	4-7
10	Hide and Zeke	mdallman2570	-45.45%	13.64% (2)	5-6
11	Top Jimmy	jstecker13	-72.73%	-35.61% (10)	8-3

*Tie(s).

Team Optimal Score Rankings

Place	Team	Manager	Optimal Points	Season Total
1	Joe's Phat Hawg	jalt	199.70	1641.93
2	Frat Ryan and the Enigmas	sdcalmes	147.25	1568.04
3	Top Jimmy	jstecker13	146.95	1444.50
4	D'Brettshaw Favruson	dbrettshaw	146.50	1463.59
5	Loss Sense of Snell	SlickVic	137.45	1381.93
6	Fresh Prince of Helaire	drewdavis522	130.14	1598.42
7	Hide and Zeke	mdallman2570	111.35	1605.90
8	Flat Bigfoot Theory	STLhomie	111.20	1443.73
9	BigUncleDad	BigUncleDad	108.28	1467.09
10	ZZWolf	ZZWolf	102.30	1364.07
11	Big Splash Mountain	BigAndy	98.15	1315.20
12	Dalvy and his Friends	KittleMyTittles	95.50	1387.05

Bad Boy Rankings

Place	Team	Manager	Bad Boy Pts	Worst Offense	# Offenders
1	Flat Bigfoot Theory	STLhomie	6	DOMESTIC VIOLENCE	2
2	Fresh Prince of Helaire	drewdavis522	4	DUI	2
3	Big Splash Mountain	BigAndy	2	DRUGS	1
4	Top Jimmy	jstecker13	1	RESISTING ARREST	1

Beef Rankings

Team Beef Ranking is measured in TABBUs (Trimmed And Boneless Beef Units). One TABBU is currently established as 500 lbs.

TABBU derivation stems from academic research done for the beef industry found here.

Place	Team	Manager	TABBU(s)
1	Dalvy and his Friends	<i>KittleMyTittles</i>	21.648
2	Joe's Phat Hawg	jalt	21.346
3	D'Brettshaw Favruson	dbrettshaw	20.890
4	ZZWolf	ZZWolf	20.340
5	Fresh Prince of Helaire	drewdavis522	20.142
6	Top Jimmy	jstecker13	19.686
7	Hide and Zeke	mdallman2570	19.098
8	Loss Sense of Snell	SlickVic	18.622
9	Big Splash Mountain	BigAndy	18.494
10	Flat Bigfoot Theory	STLhomie	18.002
11	Frat Ryan and the Enigmas	sdcalmes	17.734
12	BigUncleDad	BigUncleDad	17.542

Weekly Top Scorers

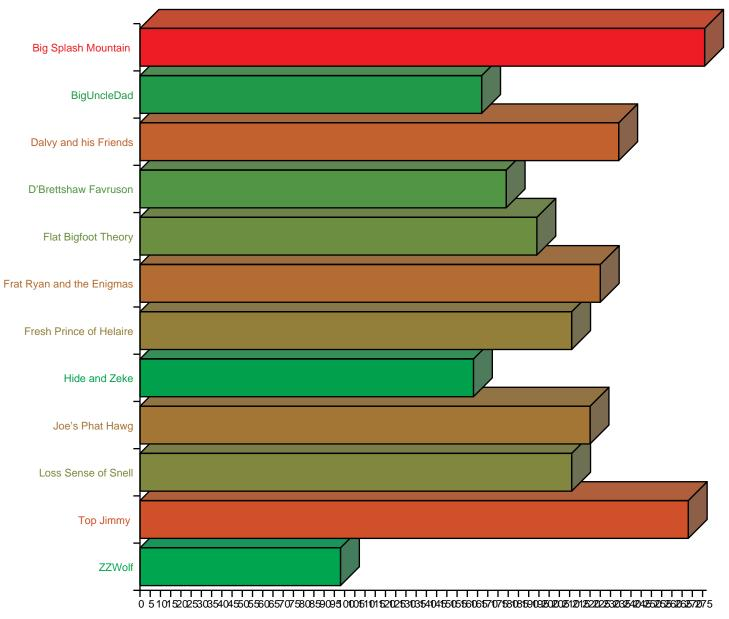
Week	Team	Manager	Score
1	Hide and Zeke	mdallman2570	144.30
2	Flat Bigfoot Theory	STLhomie	165.30
3	BigUncleDad	BigUncleDad	154.15
4	Flat Bigfoot Theory	STLhomie	158.70
5	Joe's Phat Hawg	jalt	144.40
6	Fresh Prince of Helaire	drewdavis522	160.80
7	Frat Ryan and the Enigmas	sdcalmes	143.90
8	Frat Ryan and the Enigmas	sdcalmes	131.05
9	Dalvy and his Friends	KittleMyTittles	162.60
10	Loss Sense of Snell	SlickVic	126.35
11	Fresh Prince of Helaire	drewdavis522	143.75
12	Joe's Phat Hawg	jalt	190.30

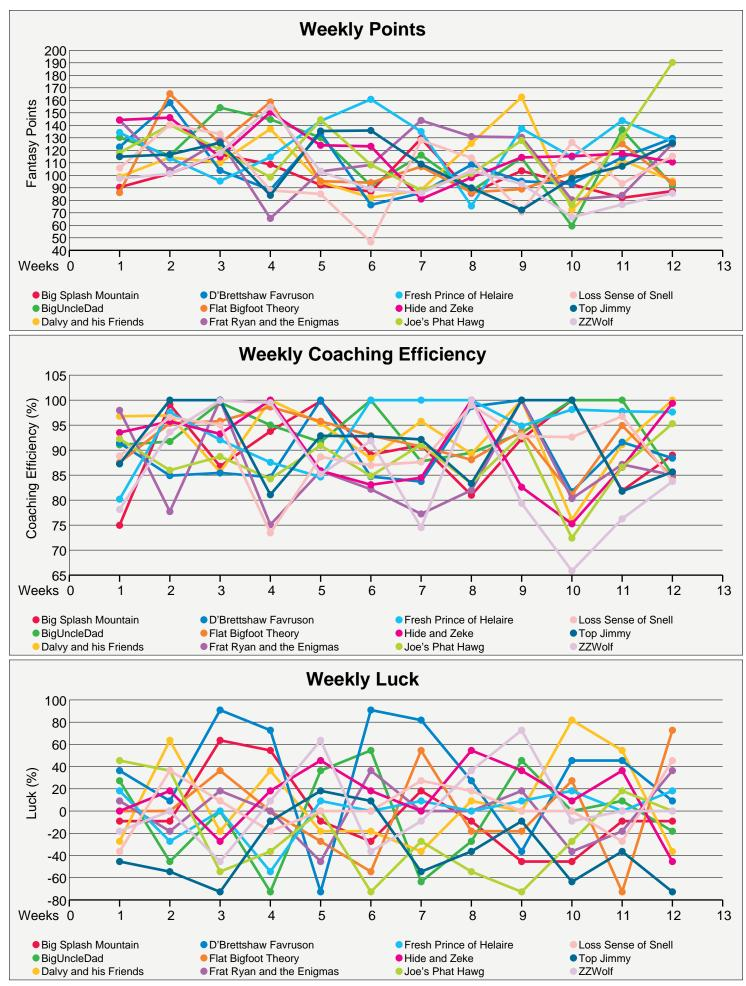
Weekly Highest Coaching Efficiency

Week	Team	Manager	Coaching Efficiency (%)
1	Frat Ryan and the Enigmas	sdcalmes	97.96%
2	Top Jimmy	jstecker13	100.00%
3	Top Jimmy	jstecker13	100.00%
4	Hide and Zeke	mdallman2570	100.00%
5	D'Brettshaw Favruson	dbrettshaw	100.00%
6	BigUncleDad	BigUncleDad	100.00%
7	Fresh Prince of Helaire	drewdavis522	100.00%
8	ZZWolf	ZZWolf	100.00%
9	Top Jimmy	jstecker13	100.00%
10	Big Splash Mountain	BigAndy	100.00%
11	BigUncleDad	BigUncleDad	100.00%
12	Dalvy and his Friends	KittleMyTittles	100.00%

COVID-19 Risk

Team COVID-19 Risk is calculated based on the cumulative COVID-19 risk of all players on that team's starting lineup. Each player is evaluated against both their own and their teammates' appearances on the NFL's Reserve/COVID-19 list and how recently those appearances occurred.



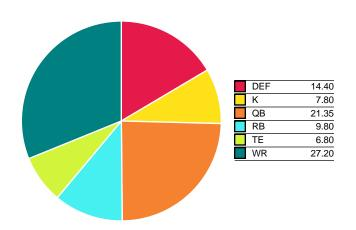


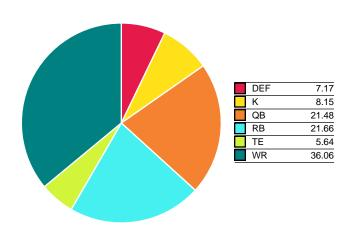
Page 10

Big Splash Mountain

Weekly Points by Position

Season Average Points by Position





Whodunnit?

Starting Player	Bad Boy Points	Worst Offense
Tyler Boyd	2	DRUGS

Beefiest Bois

Starting Player	TABBU(s)	Weight (lbs.)
Hayden Hurst	0.49	245
Brian Hill	0.438	219
Keenan Allen	0.422	211

Boom... or Bust

BOOOOOOM Matt Breida -- MIA



...b... U... s... T Tyler Boyd -- CIN



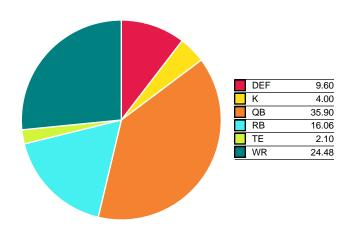
4.3 (2.24 avg: +91.96%)

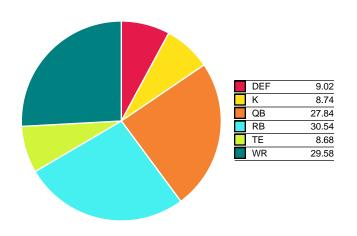
3.0 (11.65 avg: -74.25%)

BigUncleDad

Weekly Points by Position

Season Average Points by Position





Beefiest Bois

Starting Player	TABBU(s)	Weight (lbs.)
Jacob Hollister	0.49	245
Mike Davis	0.442	221
DeVante Parker	0.432	216

Boom... or Bust

B0000000M

Los Angeles Chargers -- Los Angeles Chargers

...b... U... s... T Tyler Lockett -- SEA



9.6 (4.44 avg: +116.22%)

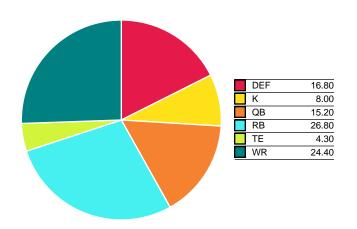


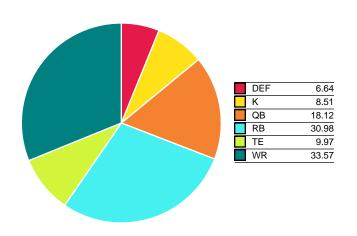
3.8 (14.23 avg: -73.3%)

Dalvy and his Friends

Weekly Points by Position

Season Average Points by Position





Beefiest Bois

Starting Player	TABBU(s)	Weight (lbs.)
Darren Waller	0.51	255
Ben Roethlisberger	0.48	240
Mike Evans	0.462	231

Boom... or Bust

BOOOOOOM Cam Akers -- LAR



14.4 (2.75 avg: +423.64%)

...b... U... s... T Dalvin Cook -- MIN

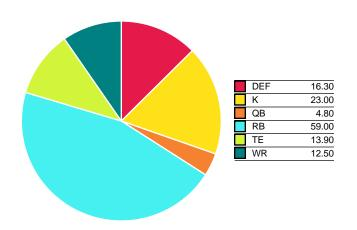


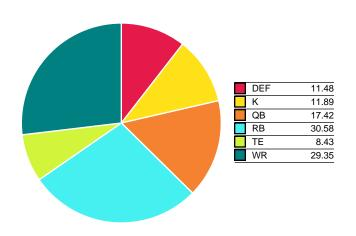
8.2 (20.8 avg: -60.58%)

D'Brettshaw Favruson

Weekly Points by Position

Season Average Points by Position





Beefiest Bois

Starting Player	TABBU(s)	Weight (lbs.)
Cam Newton	0.49	245
Evan Engram	0.48	240
Nick Chubb	0.45	225

Boom... or Bust

B0000000M

Duke Johnson -- HOU



15.5 (3.8 avg: +307.89%)

...b... U... s... T Cam Newton -- NE

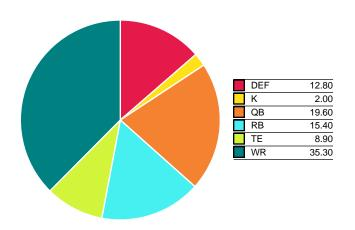


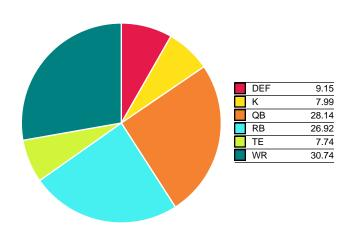
4.8 (17.02 avg: -71.8%)

Flat Bigfoot Theory

Weekly Points by Position

Season Average Points by Position





Whodunnit?

Starting Player	Bad Boy Points	Worst Offense
Michael Pittman	4	DOMESTIC VIOLENCE
Aaron Jones	2	DUI, DRUGS

Beefiest Bois

Starting Player	TABBU(s)	Weight (lbs.)
Eric Ebron	0.506	253
Justin Herbert	0.474	237
D.J. Moore	0.43	215

Boom... or Bust

BOOOOOOOM

Cincinnati Bengals -- Cincinnati Bengals

...b... U... s... T Rodrigo Blankenship -- IND





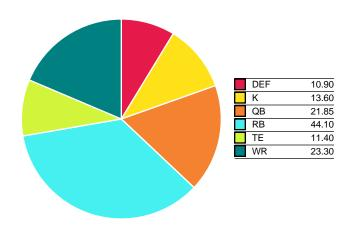
12.8 (2.81 avg: +355.52%)

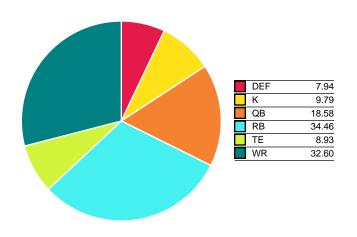
2.0 (8.95 avg: -77.65%)

Frat Ryan and the Enigmas

Weekly Points by Position

Season Average Points by Position





Beefiest Bois

Starting Player	TABBU(s)	Weight (lbs.)
T.J. Hockenson	0.496	248
Ryan Fitzpatrick	0.456	228
Chase Claypool	0.454	227

Boom... or Bust

BOOOOOOM Jason Myers -- SEA



13.6 (7.85 avg: +73.25%)

...b... U... s... T Kareem Hunt -- CLE

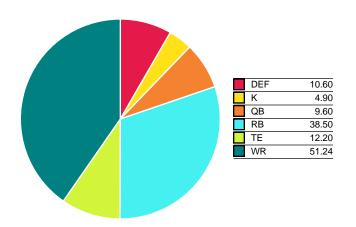


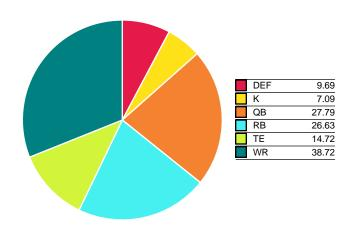
6.2 (12.59 avg: -50.75%)

Fresh Prince of Helaire

Weekly Points by Position

Season Average Points by Position





Whodunnit?

Starting Player	Bad Boy Points	Worst Offense
Mike Williams	2	DUI
Matt Prater	2	DUI

Beefiest Bois

Starting Player	TABBU(s)	Weight (lbs.)
Travis Kelce	0.52	260
A.J. Brown	0.452	226
Antonio Gibson	0.442	221

Boom... or Bust

BOOOOOOM Antonio Gibson -- WAS



...b... U... s... T Kyler Murray -- ARI



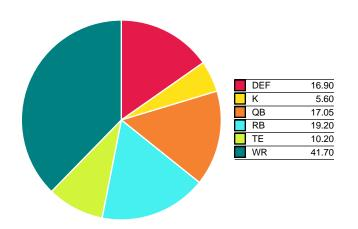
34.1 (11.97 avg: +184.88%)

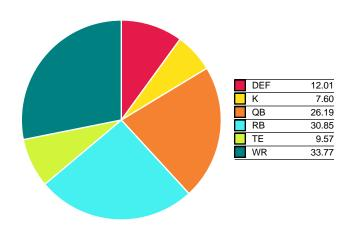
9.6 (28.19 avg: -65.95%)

Hide and Zeke

Weekly Points by Position

Season Average Points by Position





Beefiest Bois

Starting Player	TABBU(s)	Weight (lbs.)
Josh Allen	0.524	262
Hunter Henry	0.5	250
DK Metcalf	0.46	230

Boom... or Bust

BOOOOOOOM

Pittsburgh Steelers -- Pittsburgh Steelers



16.9 (9.41 avg: +79.6%)

...b... U... s... T Ezekiel Elliott -- DAL

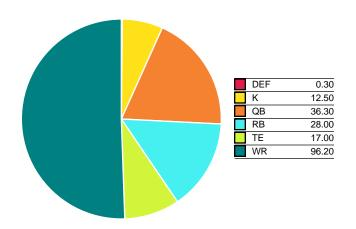


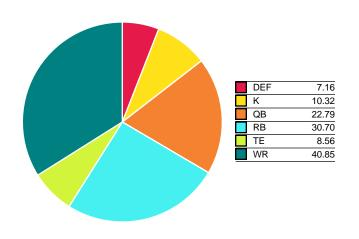
2.4 (13.4 avg: -82.09%)

Joe's Phat Hawg

Weekly Points by Position

Season Average Points by Position





Beefiest Bois

Starting Player	TABBU(s)	Weight (lbs.)
Dallas Goedert	0.512	256
David Montgomery	0.444	222
Deshaun Watson	0.442	221

Boom... or Bust

BOOOOOOM

Dallas Goedert -- PHI

...b... U... s... T
Cleveland Browns -- Cleveland Browns





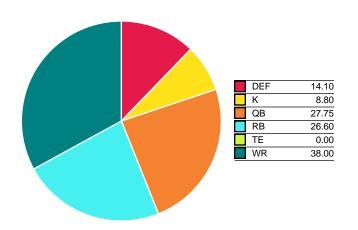
17.0 (4.53 avg: +275.28%)

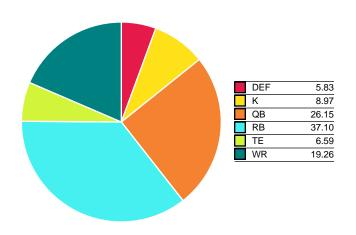
0.3 (7.65 avg: -96.08%)

Loss Sense of Snell

Weekly Points by Position

Season Average Points by Position





Beefiest Bois

Starting Player	TABBU(s)	Weight (lbs.)
Jonnu Smith	0.496	248
Aaron Rodgers	0.45	225
Alvin Kamara	0.43	215

Boom... or Bust

BOOOOOOM

Benny Snell -- PIT



10.8 (2.34 avg: +361.54%)

...b... U... s... T Jonnu Smith -- TEN

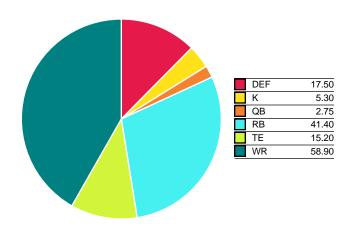


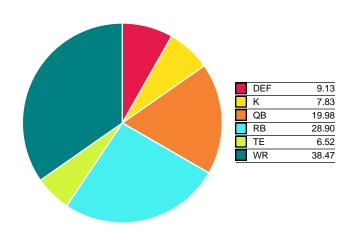
0 (8.81 avg: -100.0%)

Top Jimmy

Weekly Points by Position

Season Average Points by Position





Whodunnit?

Starting Player	Bad Boy Points	Worst Offense
Robby Anderson	1	RESISTING ARREST

Beefiest Bois

Starting Player	TABBU(s)	Weight (lbs.)
Derrick Henry	0.494	247
Robert Tonyan	0.474	237
Josh Jacobs	0.44	220

Boom... or Bust

BOOOOOOOM

Los Angeles Rams -- Los Angeles Rams

...b... U... s... T Derek Carr -- LV





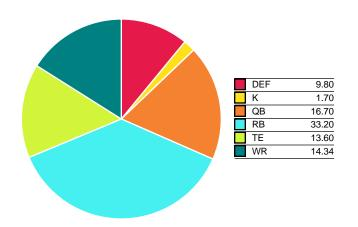
17.5 (7.46 avg: +134.58%)

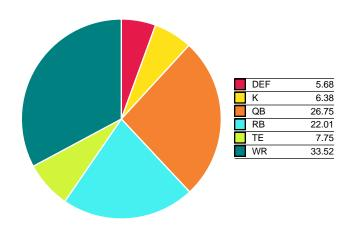
2.75 (17.63 avg: -84.4%)

ZZWolf

Weekly Points by Position

Season Average Points by Position





Beefiest Bois

Starting Player	TABBU(s)	Weight (lbs.)
Rob Gronkowski	0.53	265
Chris Carson	0.444	222
Russell Wilson	0.43	215

Boom... or Bust

BOOOOOOOM

Michael Thomas -- NO



7.1 (2.67 avg: +165.92%)

...b... U... s... T Michael Badgley -- LAC



1.7 (6.82 avg: -75.07%)

Appendix I: Rankings & Metrics

League Standings

Overall standings for the chosen week. Dynamically adjusts information based on whether a league uses only waivers or has a FAAB (free agent acquisition budget). Data marked with an asterisk ("*") means that due to limitations of whichever fantasy platform API is being used, the available information is incomplete in some way.

Playoff Probabilities

Predicts each team's likelihood of making the playoffs, as well as of finishing in any given place. These predictions are created using Monte Carlo simulations to simulate the rest of the season over and over, and then averaging out each team's performance across all performed simulations. Currently these predictions are not aware of special playoff eligibility for leagues with divisions or other custom playoff settings.

League Median Matchup Standings

Overall "against the median" league standings. Every week the median score is calculated across all teams, and every team plays an extra matchup versus the league median score. Teams earn an additional win/loss/tie based on how their score matches up against the league median. Median standings are ranked by "Combined Record" (most wins, then fewest losses, then most ties), and use "Season +/- Median" (how many total points over/under the median teams have scored on the season) as the tie-breaker.

Team Power Rankings

The power rankings are calculated by taking a weekly average of each team's score, coaching efficiency, and luck.

Team Z-Score Rankings

Measure of standard deviations away from mean for a score. Shows teams performing above or below their normal scores for the current week. See Standard Score. This metric shows which teams overperformed or underperformed compared to how those teams usually do.

Team Score Rankings

Teams ranked by highest score. If tie-breaks are turned on, highest bench points will be used to break score ties.

Team Coaching Efficiency Rankings

Coaching efficiency is calculated by dividing the total points scored by each team this week by the highest possible points they could have scored (optimal points) this week. This metric is designed to quantify whether manager made good sit/start decisions, regardless of how high their team scored or whether their team won or lost.

If tie-breaks are turned on, the team with the most starting players that exceeded their weekly average points is awarded a higher ranking, and if that is still tied, the team whose starting players exceeded their weekly average points by the highest cumulative percentage points is awarded a higher ranking.

Team Luck Rankings

Luck is calculated by matching up each team against every other team that week to get a total record against the whole league, then if that team won, the formula is:

luck = (losses + ties) / (number of teams excluding that team) * 100

and if that team lost, the formula is:

luck = 0 - (wins + ties) / (number of teams excluding that team) * 100

This metric is designed to show whether your team was very "lucky" or "unlucky", since a team that would have beaten all but one team this week (second highest score) but lost played the only other team they could have lost to, and a team that would have lost to all but one team this week (second lowest score) but won played the only other team that they could have beaten.

Team Optimal Score Rankings

Teams ranked by highest optimal score.

Bad Boy Rankings

The Bad Boy ranking is a "just-for-fun" metric that pulls NFL player arrest history from the <u>USA Today NFL player arrest database</u>, and then assigns points to all crimes committed by players on each team's starting lineup to give the team a total bad boy score. The points assigned to each crime can be found <u>here</u>.

Beef Rankings

The Beef ranking is a "just-for-fun" metric with a made-up unit of measurement, the "TABBU", which stands for "Trimmed And Boneless Beef Unit(s)". The TABBU was derived from the amount of trimmed and boneless beef is produced by one beef cow, based on academic research done for the beef industry found here, and is set as equivalent to 500 lbs. The app pulls player weight data from the Fox Sports API, an example of which can be found here, and uses the total weight of each team's starting lineup, including the rolled-up weights of starting defenses, to give each team a total TABBU score.

Weekly Top Scorers

Running list of each week's highest scoring team. Can be used for weekly highest points payouts.

Weekly Highest Coaching Efficiency

Running list of each week's team with the highest coaching efficiency. Can be used for weekly highest coaching efficiency payouts.

COVID-19 Risk

The COVID-19 risk ranking is a "just-for-fun" metric that pulls NFL player transaction history from <u>USA Today Sports NFL player transactions list</u>, and then assigns a risk factor to every player based whether or not that player is currently on the Reserve/COVID-19 list, whether or not that player has previously been on the Reserve/COVID-19 list, how many teammates of that player have been on the Reserve/COVID-19 list, and how recently the last teammate of that player was on the Reserve/COVID-19 list.

Report generated 2020-Dec-03 02:30:08 for Sleeper Fantasy Football league 'Lathropolis' with id 586967580732862464 (https://sleeper.app/leagues/586967580732862464).

If you enjoy using the Fantasy Football Metrics Weekly Report app, please feel free help support its development below:







nano_3ug3o6yy983jsqdsc773izhr3jfz4dq8bz7yfhhzkkeq7s8ern1ws7dng4pq