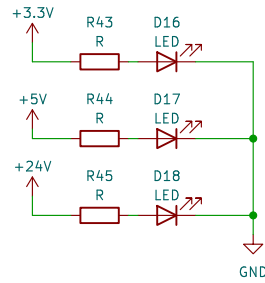
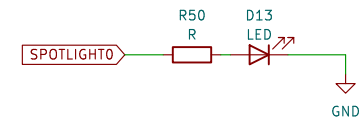
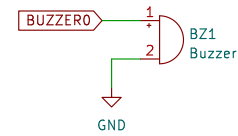


Power-On LEDs for each rail

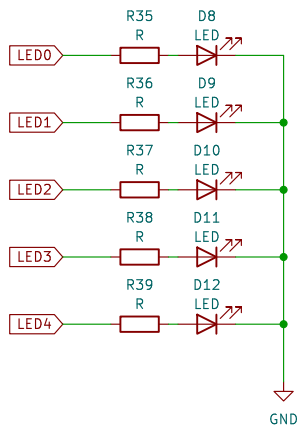


GP Buzzer Buzz on boot (for crash detection)

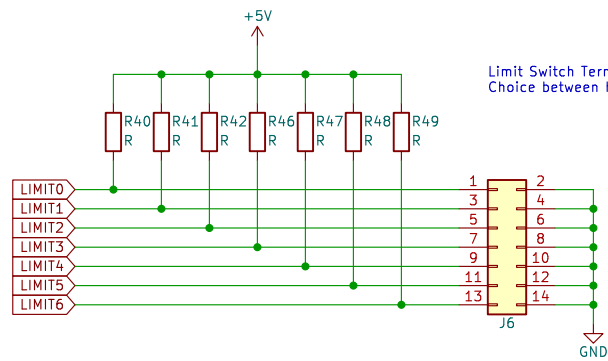


TODO add spotlight driver

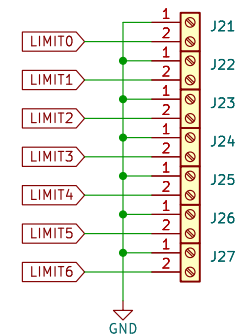
General-Purpose LEDs



Push button switches are placed directly by the microcontroller in the schematic



Limit Switch Terminals Choice between headers or screws



Sheet: /UXElements/
File: UXElements.kicad_sch

Title:

Size: USLetter Date:
KiCad E.D.A. kicad (7.0.0)

Rev:
Id: 3/3