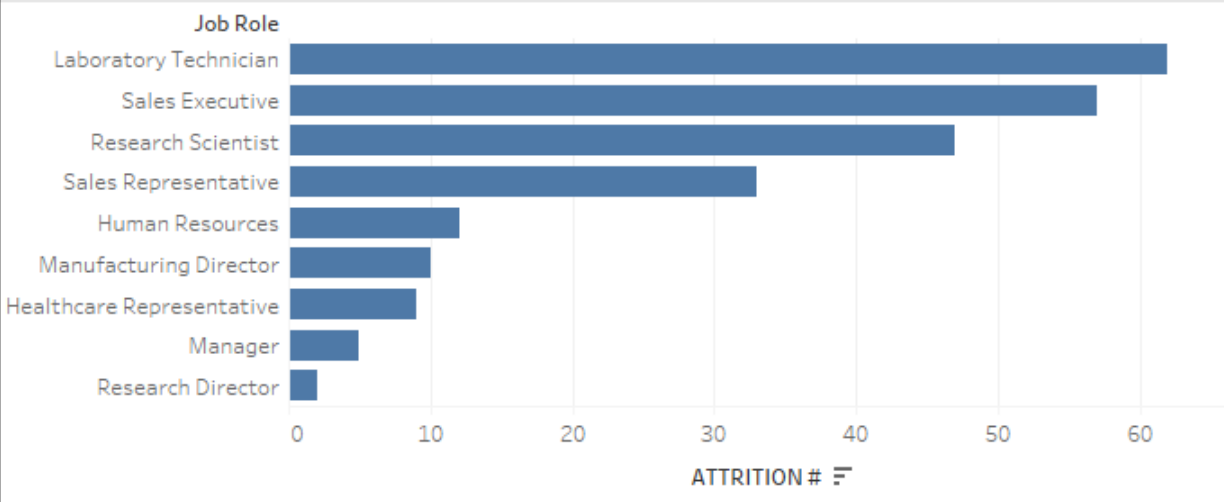


HR ANALYTICS DASHBOARD

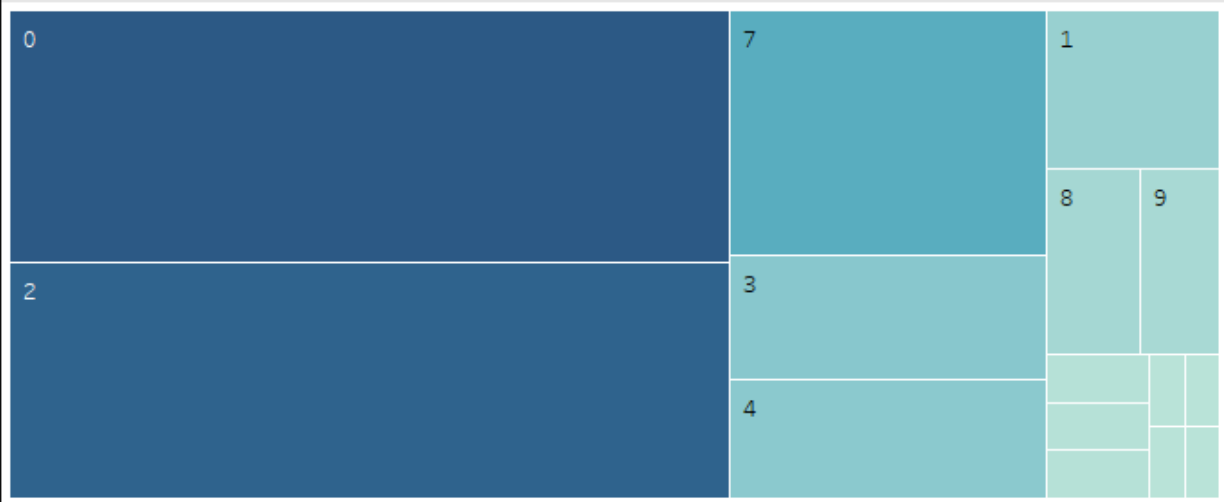
QUICK SUMMARY

Attrition #	Avg. Age	Avg. Monthly Income	Avg. Total Working Years	Avg. Years At Company
237	37	6,503	11	7

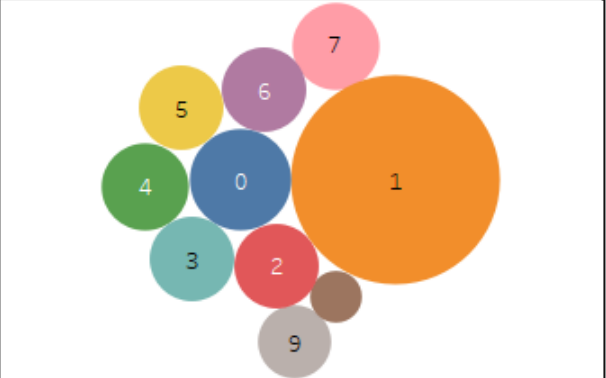
Attrition by Job Role



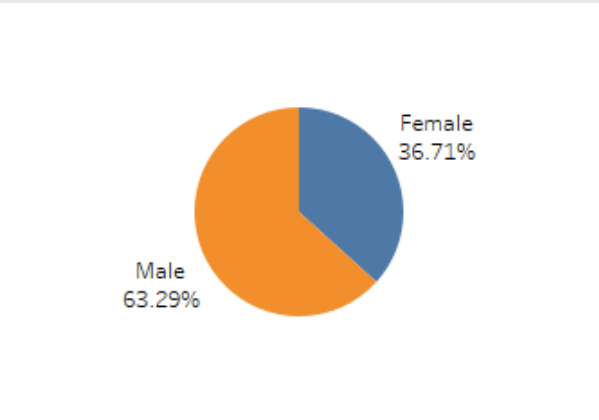
Attrition by Yrs Spent with Current Manager



Attrition by No. of Companies Worked



Attrition by Gender



Attrition by Job Role vs No. of Companies Worked

Job Role	Num Companies Worked									
	0	1	2	3	4	5	6	7	8	9
Healthcare ..	1	3	0	1	1	1	0	2	0	0
Human Res..	3	4	0	0	2	0	1	0	0	2
Laboratory ..	3	31	4	5	3	5	2	6	1	2
Manager	0	2	1	0	0	1	0	1	0	0
Manufactur..	2	3	1	1	1	0	1	1	0	0
Research Di..	0	1	0	0	0	0	0	1	0	0
Research Sc..	6	19	3	1	3	3	6	1	0	5
Sales Execu..	5	12	6	5	7	6	5	3	5	3
Sales Repre..	3	23	1	3	0	0	1	2	0	0