


Data Analysis



The background is a dark teal color. On the left side, there is a vertical grid of small black dots. On the right side, there are several large, overlapping abstract shapes: a white circle with a red square at its bottom-left corner, a large white circle with a purple crescent shape around its right side, and another white circle with a purple crescent shape around its bottom-right side.

Today's agenda

Project recap

Problem

The Analytics team

Process

Insights

Summary

Project Recap

Social Buzz is a fast growing technology unicorn that need to adapt quickly to it's global scale. Accenture has begun a 3 month POC focusing on these tasks:

- An audit of Social Buzz's big data practice
- Recommendations for a successful IPO
- Analysis to find Social Buzz's top 5 most popular categories of content


Problem

Over 100000 posts per day


36,500,000 pieces of content
per year!

But how to capitalize on it when there is so much?


Analysis to find Social Buzz's top 5 most popular
categories of content



The Analytics team



ANDREW FLEMING
Chief Technology
Architect



MARCUS ROMPTON
Senior Principal



YOU
Data Analyst

Process

1

Data Understanding

2

Data Cleaning

3

Data Modelling

4

Data Analysis

5

Uncover Insights

Insights



16

UNIQUE
CATEGORIES



1897

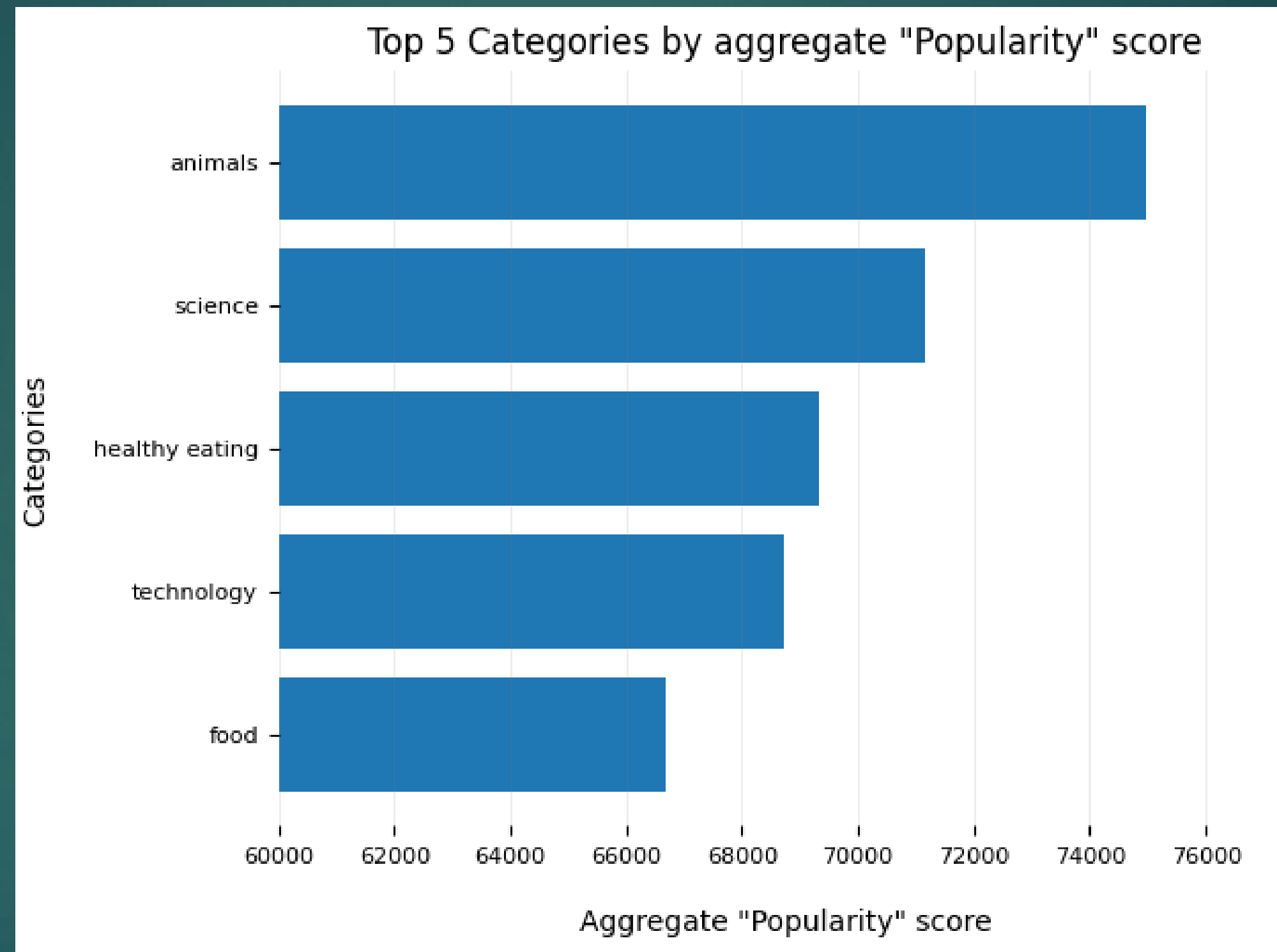
REACTIONS TO "ANIMAL"
POSTS



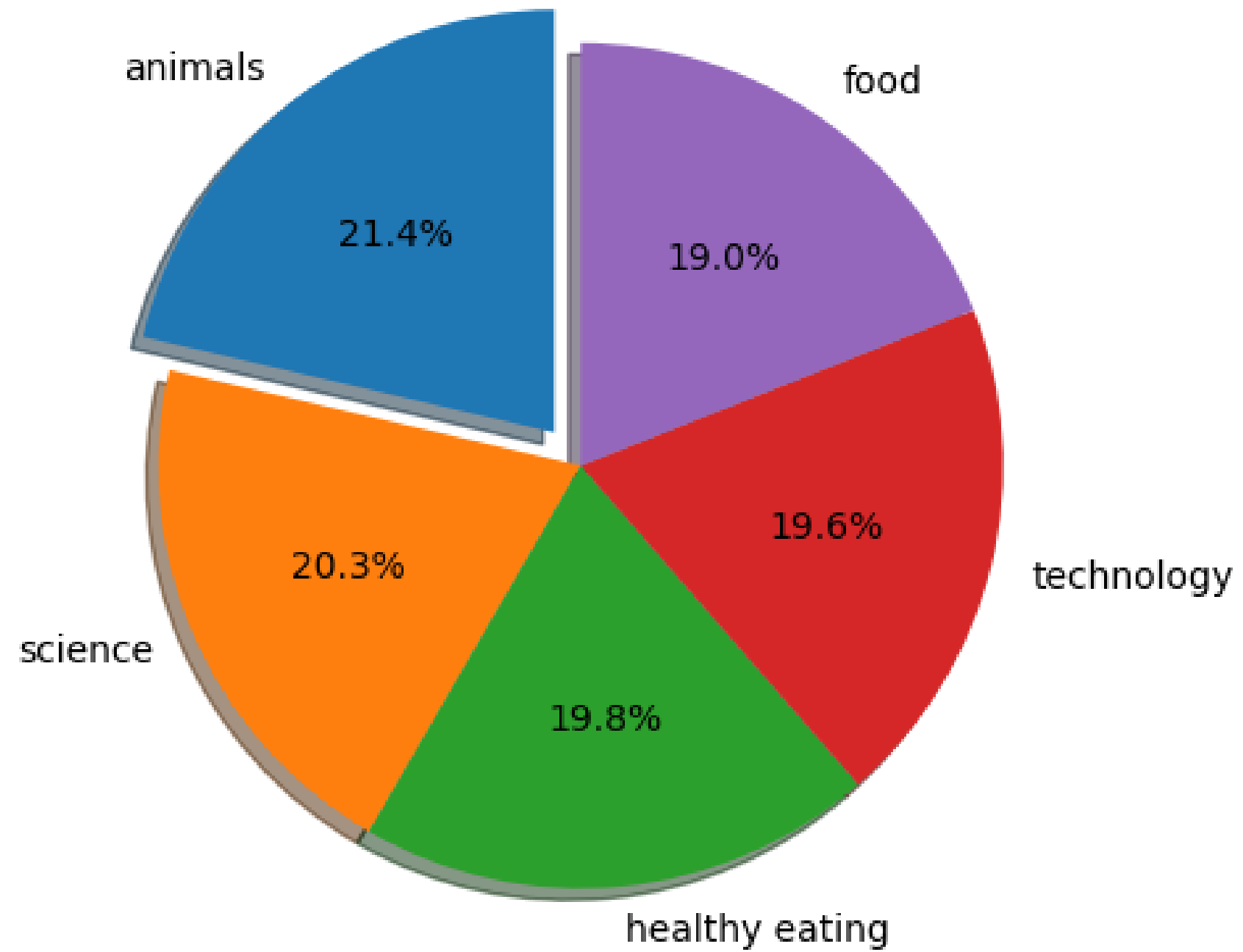
JANUARY

MONTH WITH
MOST POSTS





Popularity percentage share from top 5 categories



Summary



ANALYSIS

Animals and science are the two most popular categories of content, showing that people enjoy "real-life" and "factual" content the most.

INSIGHT

Food is a common theme with the top 5 categories with "Healthy Eating" ranking the highest. This may give an indication to the audience within your user base. You could use this insight to create a campaign and work with healthy eating brands to boost user engagement.

NEXT STEPS

This ad-hoc analysis is insightful, but it's time to take this analysis into large scale production for real-time understanding of your business. We can show you how to do this.



Thank you!

ANY QUESTIONS?