

blinkit

India's Last Minute App



FILTER PANEL

OUTLET LOCATION

All

OUTLET SIZE

All

ITEM TYPE

All



\$1.20M

Total Sales



\$141

AVERAGE SALES



3.9

AVERAGE RATINGS



8523

NUMBER OF ITEMS



FAT CONTENT

Low Fat Regular

\$425.36K

\$1.20M

Total Sales

\$776.32K


FAT BY OUTLET

Low Fat Regular

Tier 3



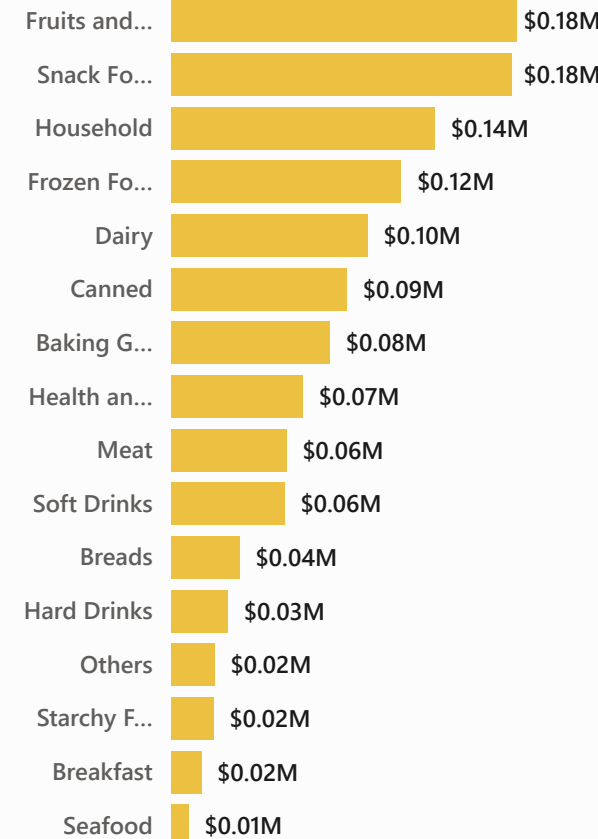
Tier 2



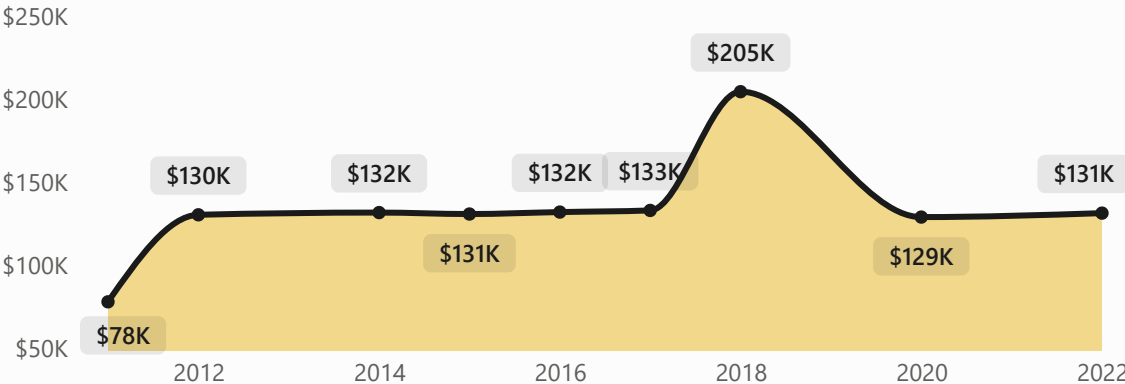
Tier 1



ITEM TYPE



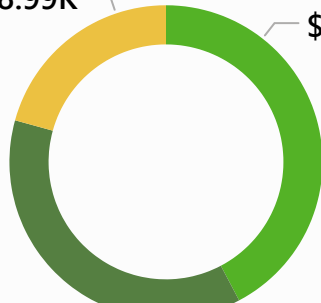
OUTLET ESTABLISHMENT



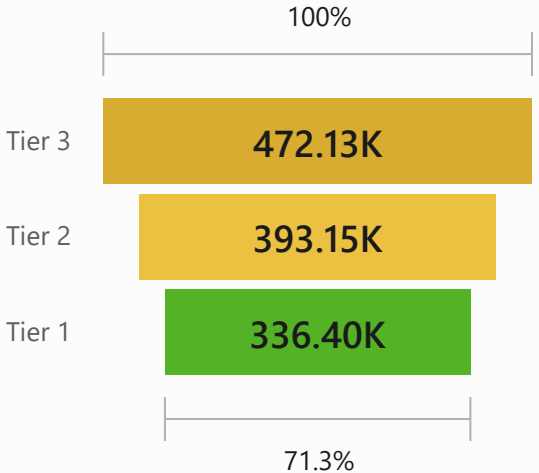
OUTLET SIZE

Medium Small High

\$248.99K



OUTLET LOCATON



OUTLET TYPE

Outlet Type	Total Sales	No. of items	Avg Sales	Avg Rating	Item Visibility
Grocery Store	\$151.94K	1083	\$140	4	0.10
Supermarket Type1	\$787.55K	5577	\$141	4	0.06
Supermarket Type2	\$131.48K	928	\$142	4	0.06
Supermarket Type3	\$130.71K	935	\$140	4	0.06