



blinkit

India's Last Minute App

FILTER PANNEL

Outlet Location

All

Outlet Size

All

Item Type

All

\$1M

TOTAL SALES



\$141

AVG SALES



\$9K

NUMBER OF SALES



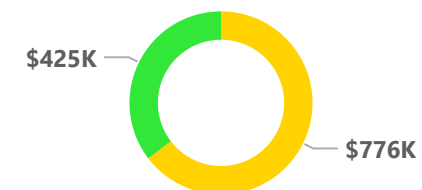
\$4

AVG RATING



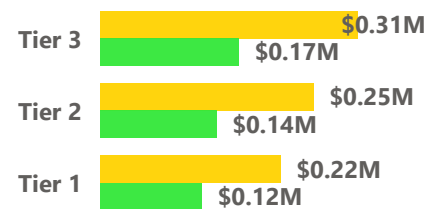
Fat Content

Low Fat Regular



Fat By Outlet

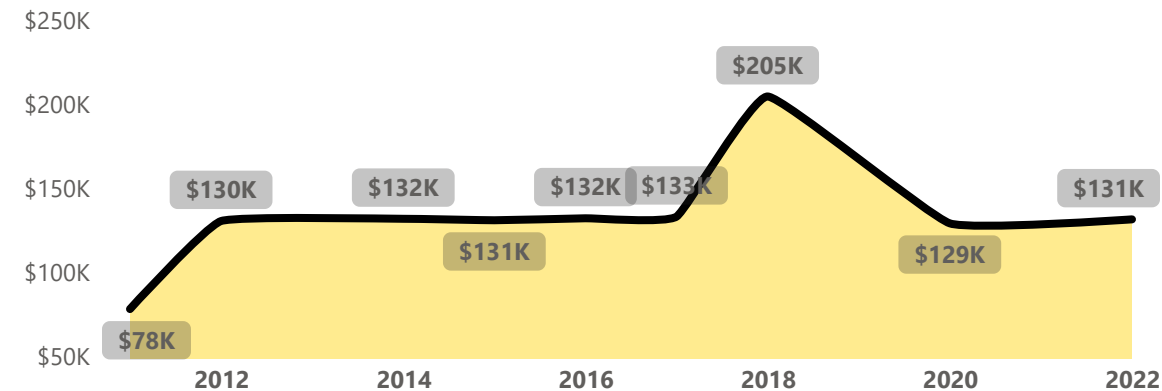
Low Fat Regular



Item Type

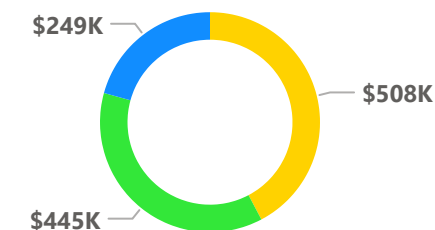


Outlet Establishment




Outlet Size

Medium Small High



Outlet Location



Matrix By Outlet

Outlet Type	Total Sales	Number of item	Avg Sales	Avg Rating	Item Visibility
Supermarket Type2	\$1,31,478	\$928	\$142	\$4	56.62
Supermarket Type3	\$1,30,715	\$935	\$140	\$4	54.80
Grocery Store	\$1,51,939	\$1,083	\$140	\$4	113.57
Supermarket Type1	\$7,87,550	\$5,577	\$141	\$4	338.65