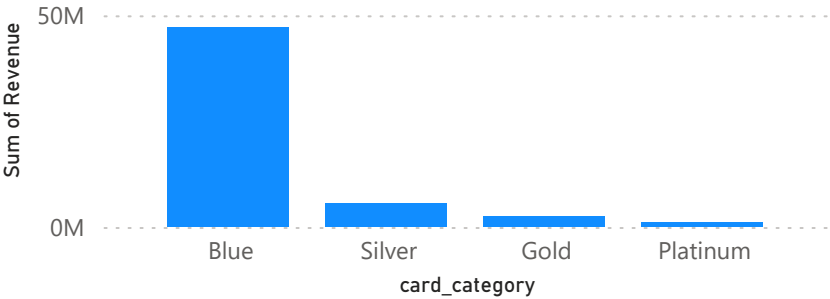
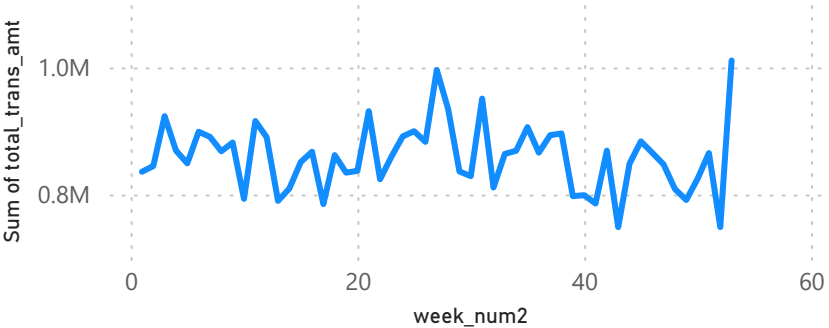


week_num2	Current_week_Revenue	Previous_week_Revenue	Revenue%_change
53	1201601	933134	28.8%
52	933134	1070439	-12.8%
51	1070439	1026549	4.3%
50	1026549	980152	4.7%
49	980152	1008777	-2.8%
48	1008777	1047120	-3.7%
47	1047120	1078915	-2.9%
46	1078915	1094927	-1.5%
45	1094927	1063063	3.0%
44	1063063	934631	13.7%
43	934631	1080205	-13.5%
42	1080205	982974	9.9%
41	982974	994114	-1.1%
40	994114	994184	-0.0%
39	994184	1117638	-11.0%
38	1117638	1097403	1.8%
37	1097403	1078572	1.7%

Sum of Revenue by card_category



Sum of total_trans_amt by week_num2



delinquent_acc	%GT Count of delinquent_acc
0	93.94%
1	6.06%
Total	100.00%

activation_30_days	%GT Count of activation_30_days
0	42.54%
1	57.46%
Total	100.00%

CREDIT CARD TRANSACTION REPORT

week_start_date

All

Q4

Q3

Q2

Q1

Revenue

57M

Total interest

7.98M

Amount

46M

Revenue

667K

F

M

Gold

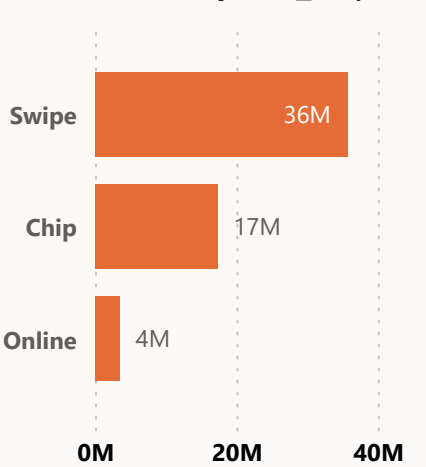
Silver

Blue

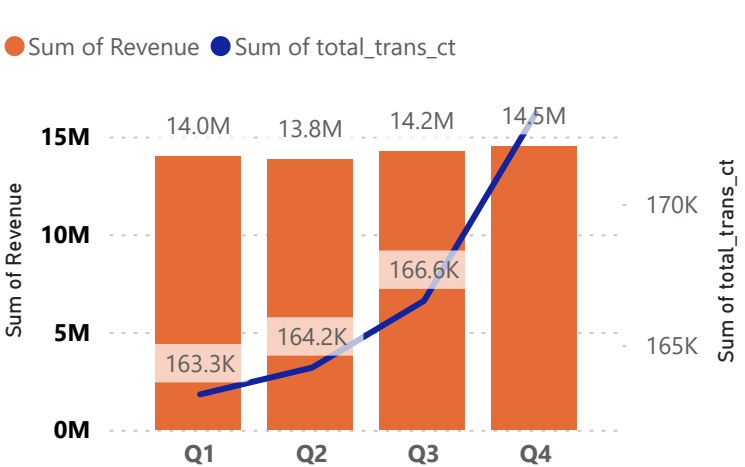
Platinum

card_category	Sum of Revenue	Sum of interest_earned	Sum of total_trans_amt
Blue	47188612	66,14,172.62	37840749
Gold	2533682	3,84,755.16	2091362
Platinum	1135608	1,61,629.05	953314
Silver	5659109	8,21,922.98	4647596
Total	56517011	79,82,479.81	45533021

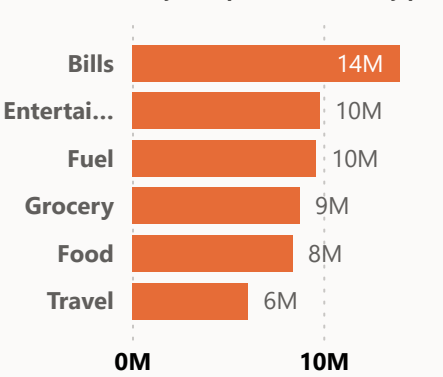
Revenue by use_chip



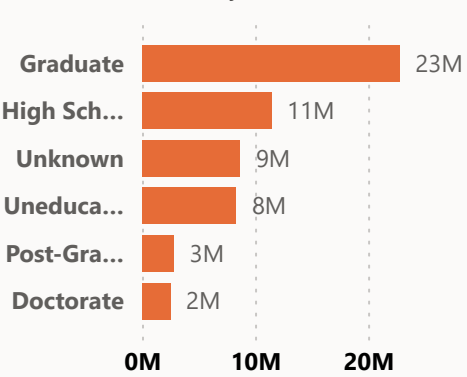
QTR Revenue and Total transaction count



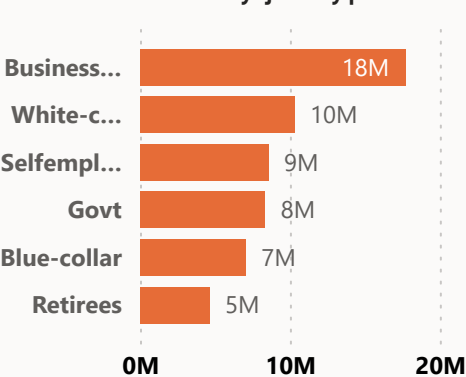
Revenue by Expenditure type



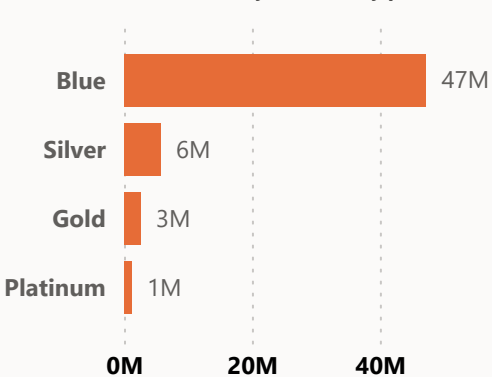
Revenue by Education



Revenue by job type



Revenue by Card type



CREDIT CARD CUSTOMER REPORT

Revenue

57M

Total interest

7.98M

Income

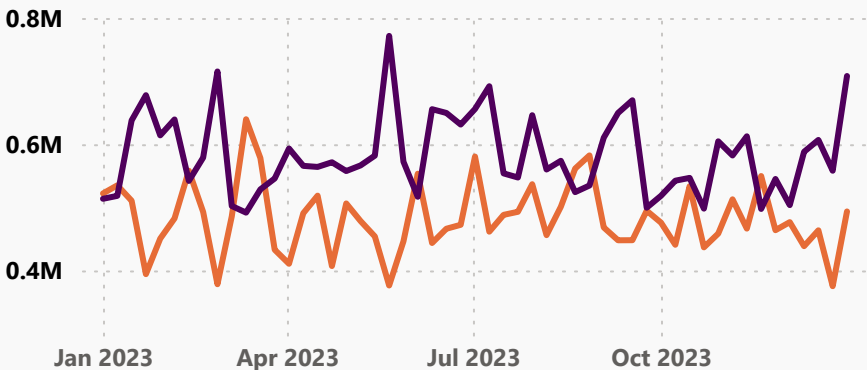
588M

CSS

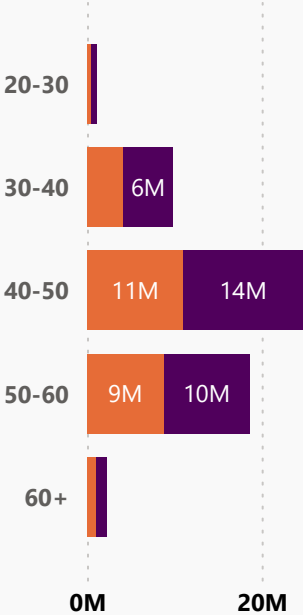
3.19

Revenue by week

gender F M



Revenue by Age Group



week_start_date

All

Q4

Q3

Q2

Q1

Gold

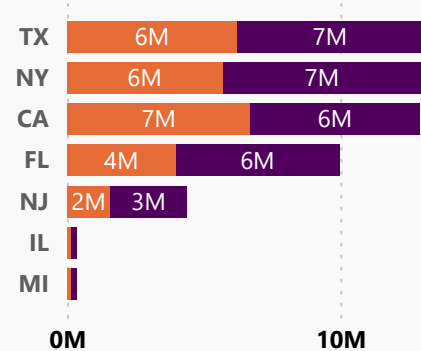
Silver

Blue

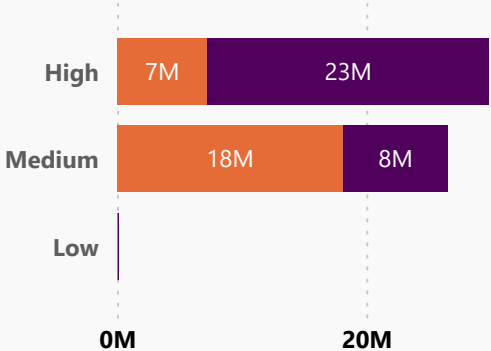
Platinum

customer_job	Sum of Revenue	Sum of total_trans_amt	Sum of income
Blue-collar	7040606	5602930	73516911
Businessman	17697472	14538883	190350431
Govt	8335534	6701573	90834727
Retirees	4617448	3689646	49619308
Selfemployed	8542826	6640301	77659931
White-collar	10283124	8359688	105618475
Total	56517011	45533021	587599783

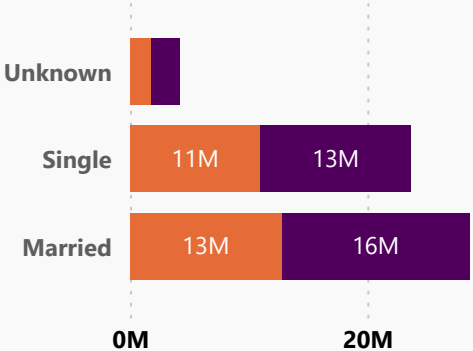
Revenue per State



Salary Group



Marital Status



Education Level

