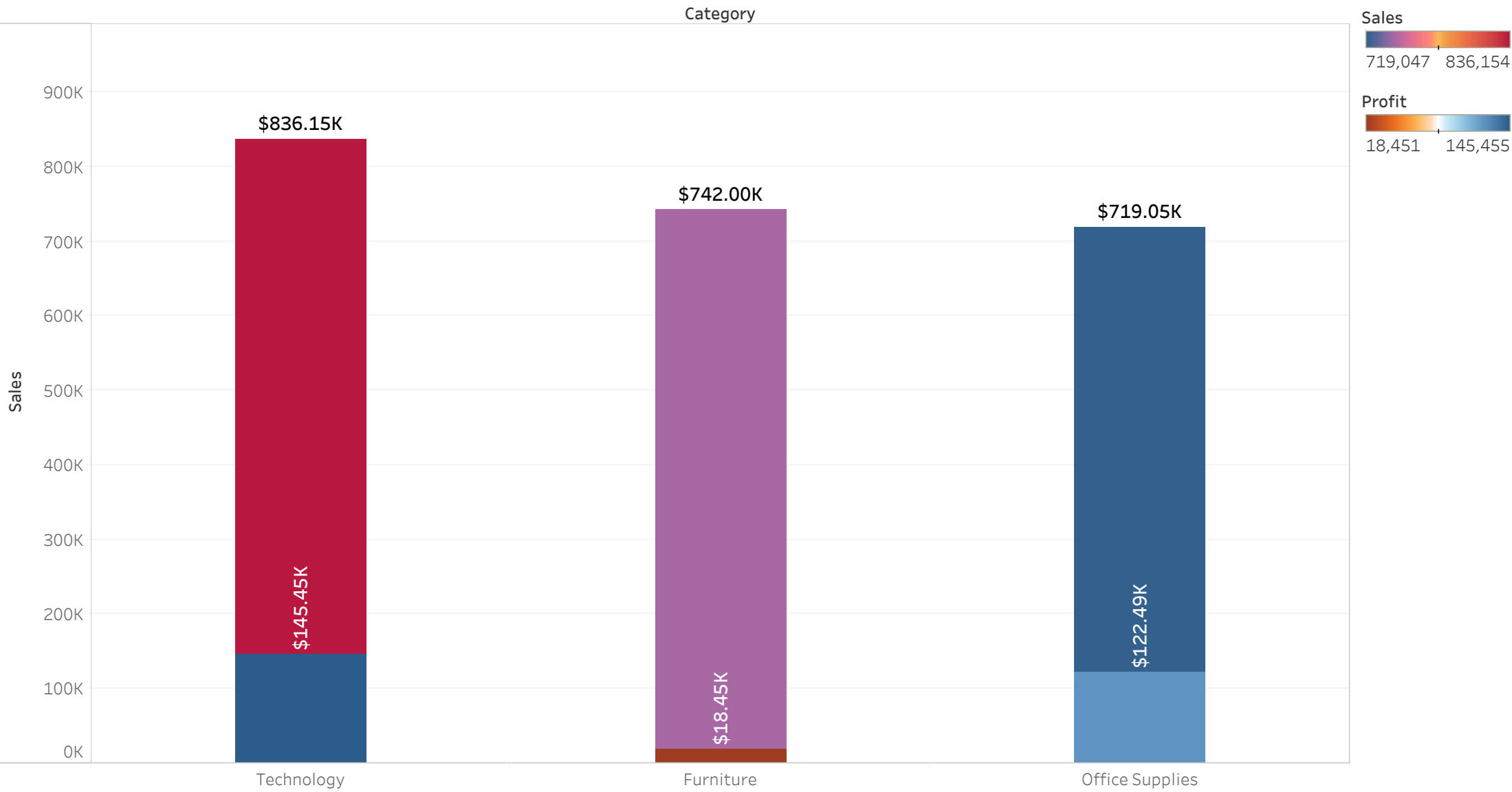


Category wise Sales and Profit



Sum of Sales and sum of Profit for each Category. For pane Sum of Sales: Color shows sum of Sales. For pane Sum of Profit: Color shows sum of Profit.

City wise Sales

City	
New York City	256,368
Los Angeles	175,851
Seattle	119,541
San Francisco	112,669
Philadelphia	109,077
Houston	64,505
Chicago	48,540
San Diego	47,521
Jacksonville	44,713
Springfield	43,054
Detroit	42,447
Columbus	38,706
Newark	28,576
Columbia	25,283
Lafayette	25,036
Jackson	24,964
San Antonio	21,844
Burlington	21,668
Arlington	20,215
Dallas	20,132
Lakewood	18,192
Richmond	18,138
Henderson	17,549
Atlanta	17,198
Minneapolis	16,871
Providence	15,981
Charlotte	13,693
Long Beach	13,455
Louisville	12,346
Denver	12,199
Aurora	11,656
Milwaukee	11,410
Franklin	11,257
Phoenix	11,000
Concord	10,542
Lancaster	9,891
North Las Vegas	9,801
Fairfield	9,484
Indianapolis	9,306
Huntsville	9,195
Buffalo	9,063
Miami	8,673
Anaheim	7,987
Rochester	7,975
Fresno	7,889
Yonkers	7,658
Lawrence	7,654
Florence	7,622
Sacramento	7,311
Wilmington	7,297
Tallahassee	7,251
Fayetteville	6,926
Roswell	6,652
Fort Worth	6,603
Oklahoma City	6,597

Sum of Sales broken down by City.

City wise Sales

City	
Pasadena	6,590
Decatur	6,544
Cleveland	6,346
Tucson	6,313
Omaha	6,313
Baltimore	6,157
San Jose	6,071
Nashville	6,071
Austin	6,058
Chesapeake	5,997
Oakland	5,964
Memphis	5,942
Virginia Beach	5,752
Everett	5,666
Lakeland	5,607
Tulsa	5,557
Alexandria	5,520
Clinton	5,514
Des Moines	5,463
Mobile	5,463
Madison	5,347
Midland	5,292
Tampa	5,196
Brentwood	5,090
Morristown	5,033
Fort Lauderdale	4,930
Dover	4,878
Round Rock	4,854
Lowell	4,838
Jamestown	4,709
Great Falls	4,606
Plainfield	4,527
Raleigh	4,508
Troy	4,507
Toledo	4,466
Harrisonburg	4,389
Oceanside	4,351
Santa Barbara	4,289
Lakeville	4,261
Gilbert	4,172
Portland	4,052
Watertown	4,045
Mesa	4,038
Cranston	4,025
Knoxville	3,928
Kenosha	3,907
Parma	3,880
Westminster	3,827
Bellingham	3,790
Amarillo	3,773
Montgomery	3,723
Colorado Springs	3,694
Roseville	3,589
Little Rock	3,560
El Paso	3,546

Sum of Sales broken down by City.

City wise Sales

City	
Plano	3,530
Inglewood	3,479
Salem	3,444
Marion	3,369
Santa Ana	3,366
Newport News	3,322
Burbank	3,247
Smyrna	3,239
Rockford	3,166
Auburn	3,155
Torrance	3,132
Noblesville	3,091
Waynesboro	3,059
Orem	2,994
Monroe	2,970
Marietta	2,939
Glendale	2,918
Jonesboro	2,915
Redlands	2,891
Washington	2,865
Provo	2,761
Akron	2,730
Hampton	2,722
Hempstead	2,590
Beverly	2,583
Sparks	2,562
Huntington Beach	2,528
Edmonds	2,524
Medina	2,478
Broken Arrow	2,440
Warwick	2,427
Independence	2,417
Greensboro	2,407
Dublin	2,401
Hialeah	2,339
Paterson	2,243
Albuquerque	2,220
Clarksville	2,218
Pasco	2,201
Carrollton	2,201
Pleasant Grove	2,138
Gresham	2,133
Manchester	2,126
Mount Vernon	2,120
Greenville	2,118
Bowling Green	2,077
San Gabriel	2,061
Westland	2,058
Apple Valley	2,053
Chico	2,050
Highland Park	2,035
Spokane	2,028
Lorain	2,015
Sandy Springs	1,997
Chester	1,968

Sum of Sales broken down by City.

City wise Sales

City	
Redondo Beach	1,960
Wheeling	1,947
Riverside	1,944
Belleville	1,892
Peoria	1,843
Las Vegas	1,834
Georgetown	1,786
Trenton	1,765
Evanston	1,754
Orlando	1,740
Hattiesburg	1,723
Muskogee	1,722
Athens	1,721
Perth Amboy	1,717
Pembroke Pines	1,714
Kent	1,698
Saint Petersburg	1,691
Bethlehem	1,690
Dubuque	1,687
Pueblo	1,687
Appleton	1,671
Greenwood	1,665
Saint Charles	1,660
Eau Claire	1,646
Lake Forest	1,626
Cincinnati	1,612
Lansing	1,610
Dearborn	1,603
Cheyenne	1,603
Suffolk	1,598
Bloomington	1,568
Passaic	1,562
Oxnard	1,558
Meriden	1,551
Pharr	1,541
Miramar	1,531
Lehi	1,517
Costa Mesa	1,498
Des Plaines	1,493
Pomona	1,483
Asheville	1,475
Camarillo	1,468
Scottsdale	1,466
Eugene	1,465
Hackensack	1,456
Southaven	1,455
Plantation	1,437
Bossier City	1,417
Tamarac	1,414
Tigard	1,394
Bakersfield	1,377
Norman	1,351
Pocatello	1,345
Saint Cloud	1,332
Waterbury	1,326

Sum of Sales broken down by City.

City wise Sales

City	
Carol Stream	1,306
Superior	1,300
Brownsville	1,292
Richardson	1,288
Naperville	1,288
Quincy	1,276
Moreno Valley	1,262
New Rochelle	1,255
Bristol	1,251
Renton	1,243
South Bend	1,238
Stockton	1,228
Vallejo	1,221
Hesperia	1,213
Danville	1,202
Bangor	1,164
Middletown	1,155
Twin Falls	1,149
Woodstock	1,144
Sioux Falls	1,137
Fremont	1,119
Rio Rancho	1,114
Redmond	1,098
Boise	1,094
Chandler	1,077
Hollywood	1,070
Tempe	1,070
Parker	1,068
Lawton	1,057
La Porte	1,052
Dearborn Heights	1,052
Chula Vista	1,042
Laredo	1,024
Olympia	1,020
Grand Prairie	1,012
Chattanooga	989
San Bernardino	979
Odessa	976
Milford	962
Edmond	960
Avondale	947
Fort Collins	935
Fargo	920
Longmont	915
Apopka	905
Olathe	896
Gastonia	895
Deltona	893
Elmhurst	892
Ann Arbor	889
Maple Grove	883
Durham	880
League City	875
Reading	874
Mcallen	867

Sum of Sales broken down by City.

City wise Sales

City	
El Cajon	866
Allentown	853
Yuma	841
Revere	833
Buffalo Grove	831
La Crosse	830
Wichita	825
Coral Springs	825
Canton	818
York	818
Temecula	809
Salt Lake City	803
Broomfield	794
Texas City	791
Mishawaka	776
Mission Viejo	776
Johnson City	766
Thornton	765
Kissimmee	752
Freeport	739
Port Arthur	737
Salinas	729
Farmington	719
Saint Peters	697
Mentor	693
Vancouver	687
Park Ridge	685
Utica	655
Texarkana	654
San Angelo	651
Vineland	648
Reno	644
Sunnyvale	636
Bryan	617
Woodbury	608
Overland Park	607
Waco	606
Irving	606
Lubbock	593
Encinitas	592
Oak Park	591
Skokie	569
Mount Pleasant	563
Mansfield	559
Lake Charles	547
Morgan Hill	545
Moorhead	544
Rome	535
Green Bay	527
Grand Rapids	526
Hoover	526
Westfield	520
Cary	505
Arvada	503
Coon Rapids	503

Sum of Sales broken down by City.

City wise Sales

City	
Cambridge	502
Pearland	495
Lebanon	489
Missoula	488
Murrieta	485
Beaumont	472
Harlingen	471
Rockville	470
Boynton Beach	470
Caldwell	456
Manteca	452
Whittier	445
Helena	444
Andover	436
Warner Robins	435
Vacaville	423
Carlsbad	419
Norwich	414
Covington	414
Murray	411
Summerville	407
Gaithersburg	406
Saginaw	396
Lincoln Park	388
East Orange	377
Wilson	369
La Mesa	368
Normal	367
Macon	364
Taylor	354
Tyler	347
Orland Park	340
Murfreesboro	337
Clifton	337
Redding	334
Meridian	329
Hamilton	328
Modesto	326
Oswego	322
Hendersonville	320
Visalia	319
Wausau	317
Garden City	312
West Jordan	312
Holyoke	302
Conway	302
College Station	291
Laguna Niguel	291
Allen	290
Saint Louis	286
North Charleston	284
Ontario	284
Lake Elsinore	284
Logan	280
Cedar Rapids	278

Sum of Sales broken down by City.

City wise Sales

City	
Palm Coast	274
Manhattan	274
Daytona Beach	272
Haltom City	269
East Point	268
Woodland	265
Draper	264
West Allis	250
Port Saint Lucie	249
Hot Springs	246
Delray Beach	243
Kirkwood	241
Thousand Oaks	239
New Bedford	236
Rancho Cucamon..	232
Malden	228
Bedford	226
Sanford	226
Santa Clara	222
Corpus Christi	221
Bolingbrook	218
Leominster	217
Eagan	214
Pine Bluff	213
Orange	211
New Albany	210
Marlborough	207
Niagara Falls	200
Woonsocket	196
Saint Paul	193
Bayonne	183
Tuscaloosa	176
Elkhart	171
Gulfport	167
Gladstone	164
Coachella	164
Glenview	158
Rapid City	153
Laurel	153
Champaign	152
Thomasville	151
Urbandale	149
Commerce City	146
Pico Rivera	146
Cottage Grove	144
The Colony	142
West Palm Beach	141
Holland	138
Lodi	137
Coppell	136
Homestead	133
Rochester Hills	133
Citrus Heights	129
Englewood	124
Grove City	124

Sum of Sales broken down by City.

City wise Sales

City	
Cedar Hill	122
Longview	119
Palatine	116
Lewiston	116
Santa Maria	115
Linden	115
Conroe	112
Clovis	111
Sterling Heights	110
San Marcos	108
Bellevue	104
Charlottesville	103
Marysville	102
Santa Fe	101
Las Cruces	99
Frankfort	98
Melbourne	96
Escondido	95
Mason	94
Pompano Beach	90
Medford	90
San Clemente	90
Kenner	89
Bartlett	89
Edinburg	88
Hillsboro	88
Jefferson City	87
New Castle	85
Sheboygan	80
Sierra Vista	76
San Mateo	75
Shelton	73
Littleton	72
Owensboro	71
Garland	68
Coral Gables	64
Boca Raton	63
Frisco	58
Lindenhurst	55
Waukesha	55
Bridgeton	52
Mesquite	52
Yucaipa	51
La Quinta	46
Hagerstown	44
Bozeman	44
Redwood City	42
Grapevine	42
Hickory	41
Rogers	40
Nashua	36
Royal Oak	35
Goldsboro	35
Davis	32
Greeley	30

Sum of Sales broken down by City.

City wise Sales

City	
Waterloo	30
Cuyahoga Falls	29
Montebello	28
Danbury	27
Aberdeen	26
Atlantic City	23
Tinley Park	22
Bullhead City	22
North Miami	22
Loveland	21
Altoona	20
Antioch	19
Norfolk	17
Portage	16
Grand Island	16
Margate	16
New Brunswick	15
Arlington Heights	14
Chapel Hill	14
Rock Hill	12
Baytown	10
Iowa City	10
Romeoville	9
Billings	8
Port Orange	8
Deer Park	7
Missouri City	6
Keller	6
Layton	5
Springdale	4
San Luis Obispo	4
Ormond Beach	3
Pensacola	2
Jupiter	2
Elyria	2
Abilene	1

Sum of Sales broken down by City.

City wise Profit

City	
New York City	62,037
Los Angeles	30,441
Seattle	29,156
San Francisco	17,507
Detroit	13,182
Lafayette	10,018
Jackson	7,582
Atlanta	6,994
Minneapolis	6,825
San Diego	6,377
Springfield	6,201
Columbus	5,897
Newark	5,794
Columbia	5,606
Richmond	5,567
Providence	5,506
Henderson	4,912
Arlington	4,170
Lakewood	3,234
Milwaukee	2,793
Yonkers	2,768
Indianapolis	2,742
Roswell	2,427
Lawrence	2,382
Midland	2,294
North Las Vegas	2,248
Mobile	2,176
Florence	2,169
Long Beach	2,109
Sacramento	2,070
Virginia Beach	2,025
Wilmington	1,948
Omaha	1,842
Morristown	1,838
Fayetteville	1,819
Rochester	1,743
Baltimore	1,676
Franklin	1,665
Des Moines	1,611
Great Falls	1,583
Oklahoma City	1,581
Tulsa	1,507
Everett	1,361
Lakeville	1,347
Lowell	1,313
Jamestown	1,286
Clinton	1,274
Chesapeake	1,263
Roseville	1,253
Plainfield	1,236
Anaheim	1,234
Brentwood	1,217
San Jose	1,216
Fairfield	1,210
Newport News	1,197

Sum of Profit broken down by City.

City wise Profit

City	
Little Rock	1,155
Madison	1,124
Warwick	1,064
Washington	1,060
Kenosha	1,028
Inglewood	1,027
Dover	1,021
Buffalo	993
Independence	976
Hampton	954
Fresno	948
Watertown	907
Harrisonburg	890
Huntington Beach	880
Santa Ana	837
Montgomery	835
Oakland	834
Smyrna	827
Jonesboro	801
Oceanside	773
Burbank	765
Westminster	764
Paterson	740
Auburn	735
Monroe	697
Decatur	689
Mount Vernon	663
Beverly	655
Trenton	652
Cranston	637
Edmonds	634
Albuquerque	634
Perth Amboy	634
Hempstead	629
Bellingham	611
Waynesboro	603
Manchester	601
Kent	592
Hattiesburg	582
Pleasant Grove	581
Broken Arrow	576
Appleton	555
Torrance	545
Sandy Springs	521
Orem	515
Superior	514
Marietta	512
Athens	479
Dubuque	478
Raleigh	473
Greenwood	472
Meriden	470
Saint Cloud	470
Dearborn	467
Santa Barbara	457

Sum of Profit broken down by City.

City wise Profit

City	
Redlands	454
Lehi	452
Hackensack	451
Muskogee	443
Eau Claire	427
Bangor	422
Southaven	413
Lansing	413
Evanston	412
Georgetown	403
Tallahassee	393
Suffolk	390
Westland	390
Provo	389
Maple Grove	385
Orlando	378
Riverside	375
New Rochelle	368
Pasco	358
Passaic	357
Moreno Valley	354
Noblesville	353
Quincy	347
Oxnard	346
Sioux Falls	343
Stockton	340
Waterbury	339
Bossier City	337
Vallejo	336
Las Vegas	332
Salt Lake City	329
Lake Forest	328
Wichita	324
Milford	319
Alexandria	319
Saint Charles	311
Fort Worth	299
Costa Mesa	297
Apple Valley	293
San Gabriel	291
Belleville	284
South Bend	280
La Crosse	272
Salem	271
Salinas	271
Norman	270
Twin Falls	266
Revere	259
Chula Vista	248
Edmond	243
Lake Charles	241
Lawton	236
Grand Rapids	234
Fargo	230
Ann Arbor	229

Sum of Profit broken down by City.

City wise Profit

City	
Sparks	229
Green Bay	228
Boise	222
Bowling Green	217
Danville	213
Olathe	207
Chico	205
Overland Park	204
Brownsville	202
Summerville	197
Woodbury	196
La Porte	192
Utica	189
Bakersfield	188
Renton	185
Glendale	183
Pocatello	181
Fremont	179
Redondo Beach	176
Cincinnati	175
East Orange	175
Cambridge	174
Manteca	172
Spokane	172
Farmington	169
Norwich	164
Texarkana	163
Huntsville	162
Camarillo	159
Carlsbad	158
Middletown	158
Rome	154
Westfield	153
Missoula	152
Oak Park	152
Saint Petersburg	152
Mission Viejo	151
Gresham	151
Pomona	150
Canton	149
Lubbock	147
Saint Peters	146
Macon	145
Dearborn Heights	141
Thornton	141
Olympia	140
Gilbert	138
Coon Rapids	136
Eugene	134
Rockville	133
Murray	132
Andover	124
Deltona	122
Rio Rancho	120
Durham	117

Sum of Profit broken down by City.

City wise Profit

City	
Covington	115
Reno	115
La Mesa	114
Vacaville	110
Hollywood	108
Sunnyvale	108
Port Arthur	106
Gaithersburg	106
West Jordan	103
East Point	102
Temecula	102
Moorhead	101
Cheyenne	100
Thousand Oaks	100
Clifton	99
Saint Louis	99
Hesperia	99
Mishawaka	97
Tempe	95
Meridian	95
Mount Pleasant	94
Draper	93
Murrieta	92
Garden City	91
Wausau	90
Pasadena	90
Visalia	88
Eagan	87
Kissimmee	85
Lebanon	84
Bristol	82
Chandler	81
Cedar Rapids	81
Woodstock	80
Leominster	80
Bayonne	79
Woonsocket	79
Gulfport	78
Asheville	78
Saginaw	77
Avondale	76
Santa Clara	76
Vancouver	75
Helena	75
Rancho Cucamon..	74
New Albany	73
Encinitas	71
Pine Bluff	70
San Bernardino	70
Lincoln Park	68
Orland Park	68
Marlborough	68
Holland	67
Orange	67
Pico Rivera	63

Sum of Profit broken down by City.

City wise Profit

City	
Broomfield	62
Vineland	62
Hot Springs	62
Holyoke	60
Arvada	60
Niagara Falls	59
Beaumont	59
Caldwell	59
Urbandale	58
Cottage Grove	55
Apopka	54
Citrus Heights	54
Rochester Hills	54
Cary	54
Warner Robins	54
El Cajon	53
Gladstone	53
Haltom City	52
Tuscaloosa	51
Boynton Beach	51
New Bedford	50
Linden	50
Chester	48
Coachella	47
Kirkwood	47
Logan	47
Laurel	46
Conway	45
Taylor	45
Rapid City	45
Lodi	44
Whittier	44
Las Cruces	44
Cedar Hill	43
San Clemente	43
Laguna Niguel	42
Coppell	41
Pearland	39
Longview	39
Bellevue	37
Lewiston	36
San Mateo	35
Longmont	35
Sheboygan	34
Thomasville	33
Woodland	33
Sterling Heights	33
Miramar	32
The Colony	32
West Palm Beach	32
Malden	31
Parma	31
Santa Maria	30
Delray Beach	29
West Allis	28

Sum of Profit broken down by City.

City wise Profit

City	
Edinburg	28
Escondido	28
Owensboro	28
Chattanooga	27
Lindenhurst	27
Redding	25
Saint Paul	25
Palatine	23
New Castle	23
Charlottesville	23
Coral Gables	22
Homestead	22
Shelton	21
Bozeman	21
Santa Fe	21
Hagerstown	21
Texas City	20
Modesto	20
Kenner	20
Medford	20
Hoover	19
Rogers	19
Coral Springs	19
Harlingen	18
La Quinta	18
Lake Elsinore	18
Palm Coast	18
Royal Oak	17
Sierra Vista	17
Elkhart	17
Murfreesboro	16
Davis	16
Pompano Beach	15
Waukesha	14
Redwood City	14
Glenview	14
Englewood	14
Nashua	14
Yucaipa	13
Grove City	13
Plantation	12
Johnson City	12
Waterloo	12
Atlantic City	12
Clovis	12
Manhattan	11
Bedford	11
Greeley	10
Bartlett	10
Danbury	10
Portland	10
North Charleston	10
Melbourne	10
Antioch	9
Grapevine	9

Sum of Profit broken down by City.

City wise Profit

City	
Jefferson City	9
Norfolk	8
Grand Island	8
Morgan Hill	8
New Brunswick	7
Conroe	7
Bullhead City	7
Aberdeen	7
Portage	7
Chapel Hill	5
Iowa City	4
Loveland	4
Port Saint Lucie	4
Montebello	4
Rock Hill	4
Baytown	4
Bridgeton	3
Marysville	3
North Miami	3
Goldsboro	3
Port Orange	3
Billings	3
Margate	2
Layton	2
Keller	2
Hillsboro	2
Springdale	1
Arlington Heights	1
San Luis Obispo	1
Jupiter	0
Hickory	-1
Altoona	-1
Elyria	-1
Pensacola	-1
Ormond Beach	-2
Abilene	-4
Mason	-4
Bolingbrook	-5
Tinley Park	-9
Hamilton	-9
Missouri City	-10
Deer Park	-10
Sanford	-12
Cuyahoga Falls	-13
Wilson	-14
Gastonia	-15
Romeoville	-15
Frisco	-19
San Marcos	-19
Freeport	-20
Austin	-20
Boca Raton	-23
Richardson	-24
Frankfort	-26
League City	-31

Sum of Profit broken down by City.

City wise Profit

City	
Garland	-32
Commerce City	-33
Carol Stream	-40
Allen	-40
Corpus Christi	-44
Hendersonville	-45
Ontario	-46
Daytona Beach	-52
Laredo	-55
San Angelo	-59
Tucson	-65
Mansfield	-67
Odessa	-70
Pembroke Pines	-72
Grand Prairie	-85
Mesquite	-88
Scottsdale	-89
Buffalo Grove	-90
Littleton	-99
Irving	-101
York	-102
Wheeling	-107
Normal	-110
College Station	-118
Greensboro	-123
Mentor	-123
Peoria	-128
Naperville	-147
Redmond	-154
Fort Lauderdale	-161
Mcallen	-164
Parker	-164
Highland Park	-170
Hialeah	-179
El Paso	-180
Champaign	-182
Akron	-187
Lakeland	-189
Elmhurst	-212
Bryan	-214
Tigard	-216
Allentown	-226
Des Plaines	-237
Pharr	-238
Park Ridge	-238
Denver	-245
Bloomington	-249
Fort Collins	-253
Reading	-269
Tampa	-325
Toledo	-340
Skokie	-347
Dublin	-350
Tamarac	-352
Marion	-380

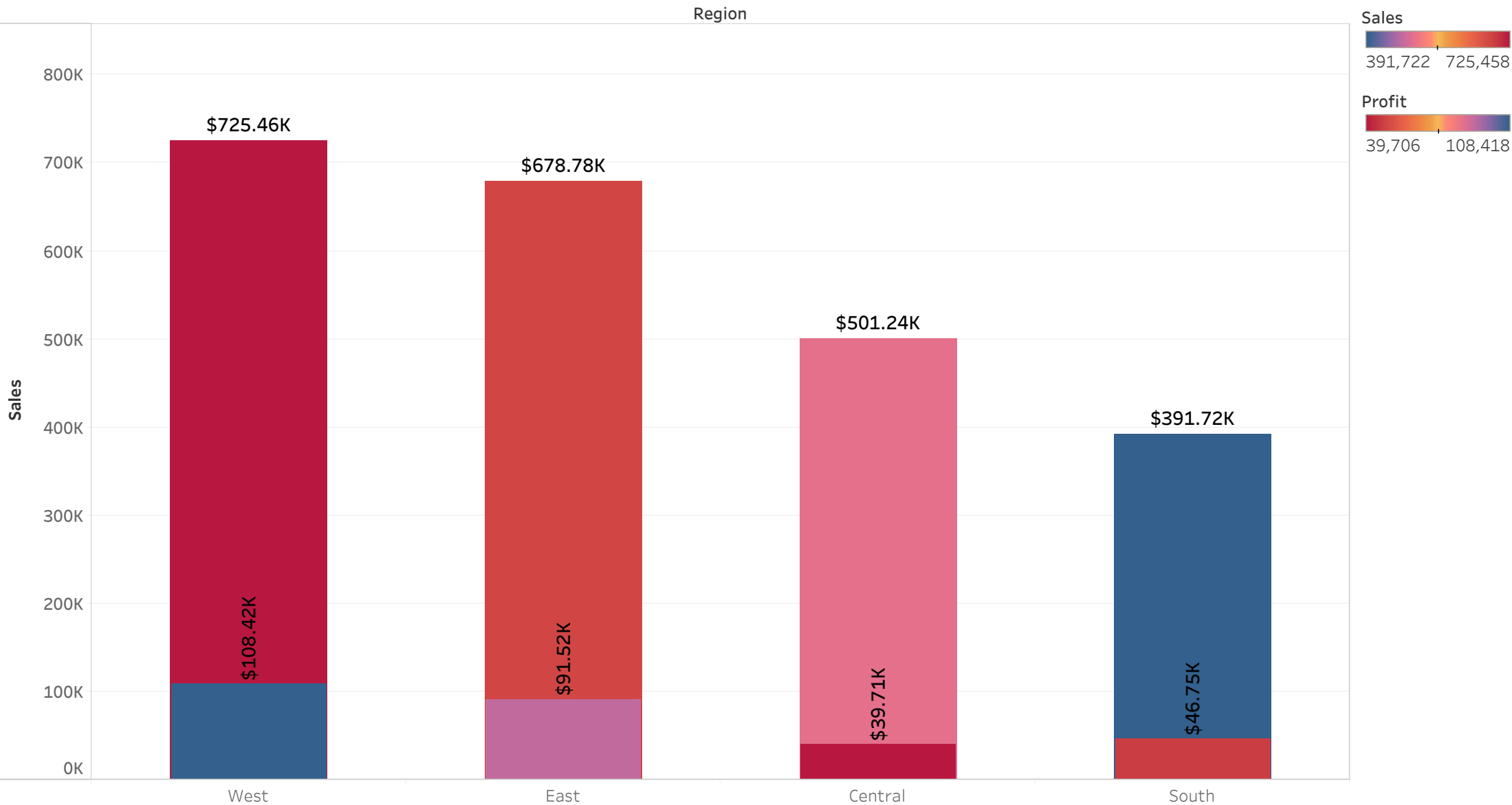
Sum of Profit broken down by City.

City wise Profit

City	
Plano	-383
Amarillo	-388
Charlotte	-430
Tyler	-444
Yuma	-466
Carrollton	-470
Waco	-520
Oswego	-536
Troy	-544
Greenville	-549
Mesa	-559
Lorain	-633
Concord	-719
Nashville	-837
Cleveland	-848
Pueblo	-901
Colorado Springs	-957
Bethlehem	-1,003
Clarksville	-1,055
Rockford	-1,150
Miami	-1,150
Knoxville	-1,165
Round Rock	-1,183
Medina	-1,343
Louisville	-1,430
Memphis	-1,479
Jacksonville	-2,324
Aurora	-2,692
Phoenix	-2,791
Dallas	-2,847
Burlington	-3,623
Chicago	-6,655
Lancaster	-7,239
San Antonio	-7,299
Houston	-10,154
Philadelphia	-13,838

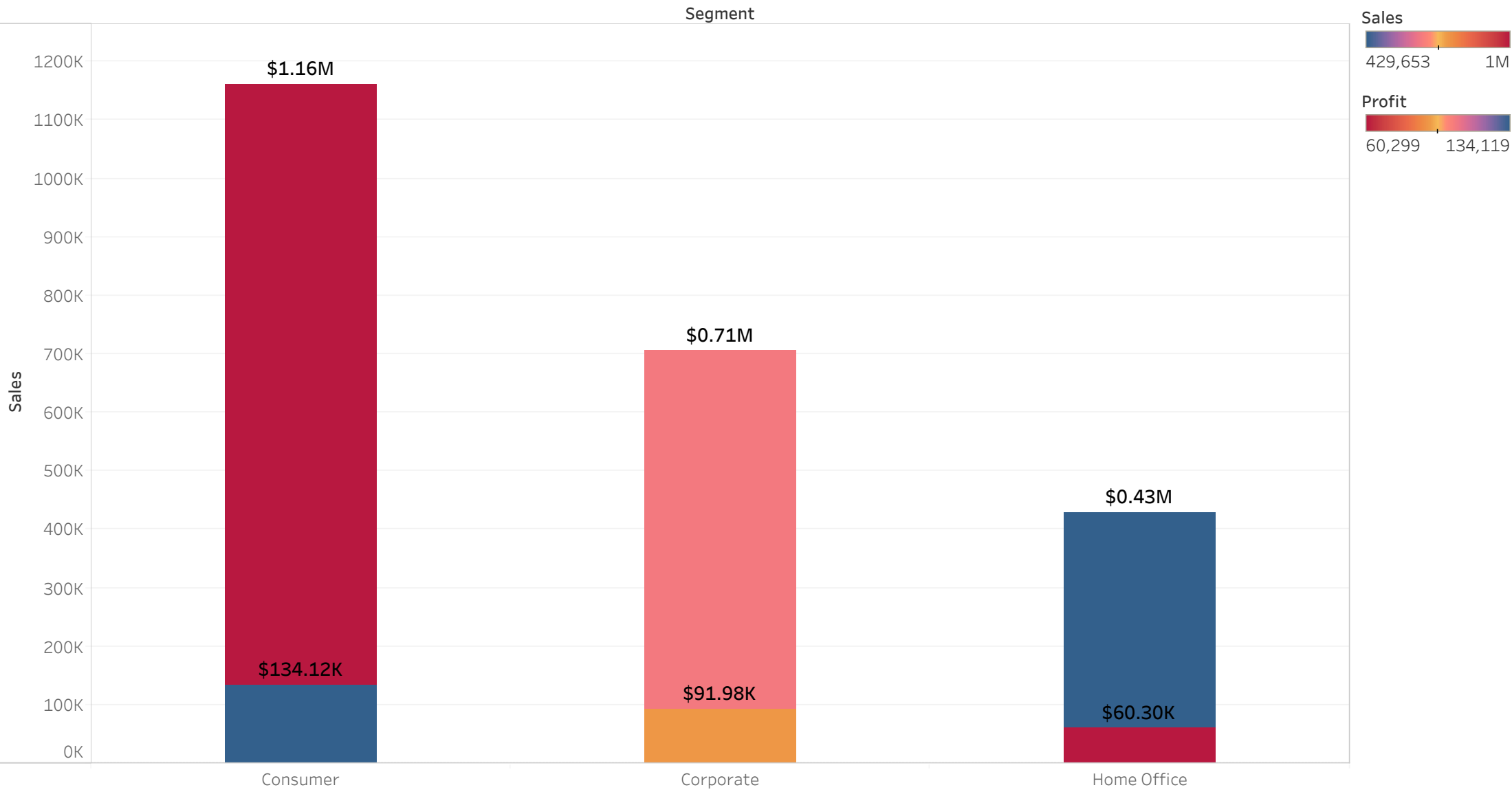
Sum of Profit broken down by City.

Region Wise Sales and Profit

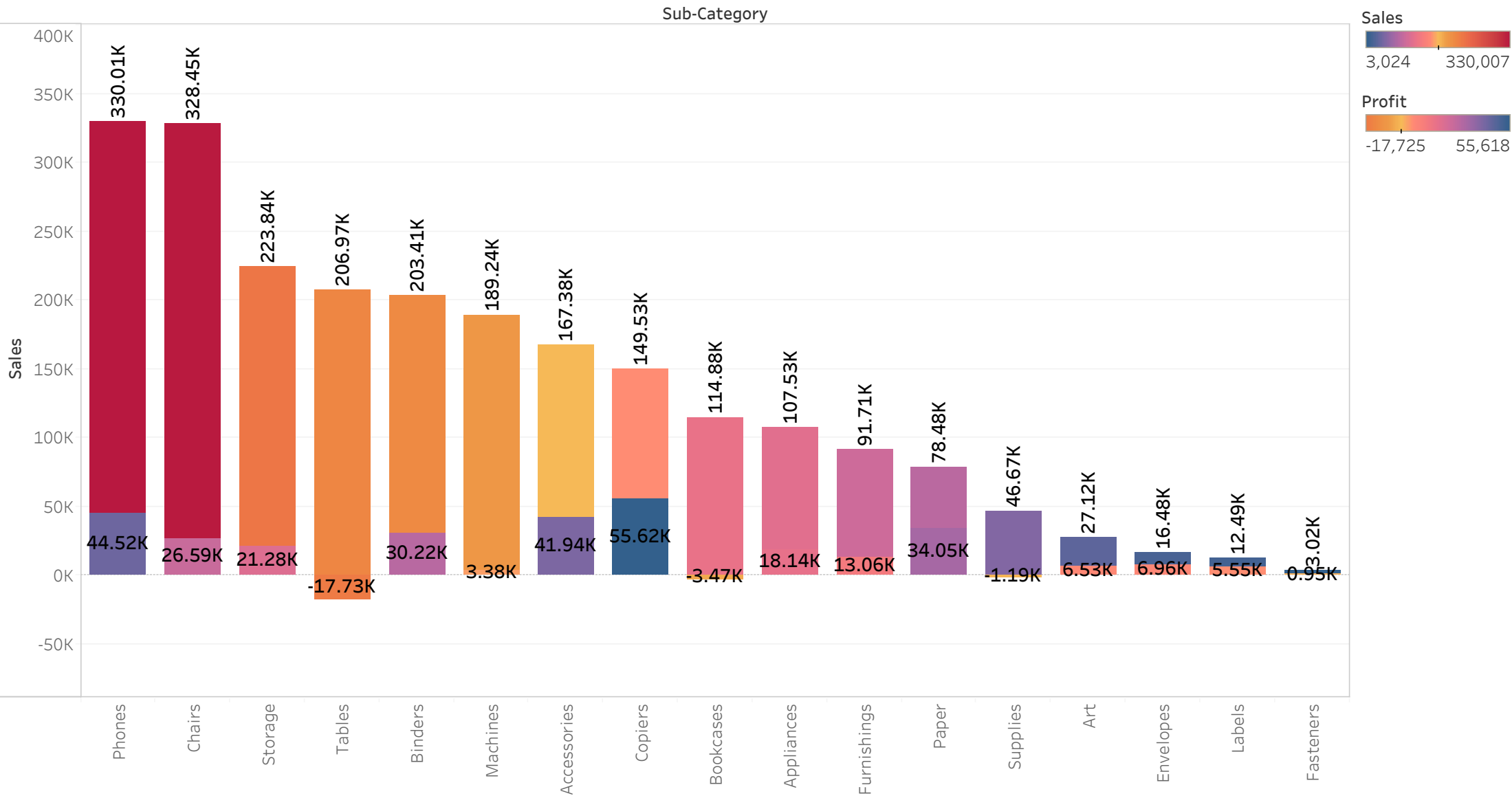


Sum of Sales and sum of Profit for each Region. For pane Sum of Sales: Color shows sum of Sales. For pane Sum of Profit: Color shows sum of Profit.

Segment Wise Sales and Profit



Sum of Sales and sum of Profit for each Segment. For pane Sum of Sales: Color shows sum of Sales. For pane Sum of Profit: Color shows sum of Profit.



Sum of Sales and sum of Profit for each Sub-Category. For pane Sum of Sales: Color shows sum of Sales. For pane Sum of Profit: Color shows sum of Profit.