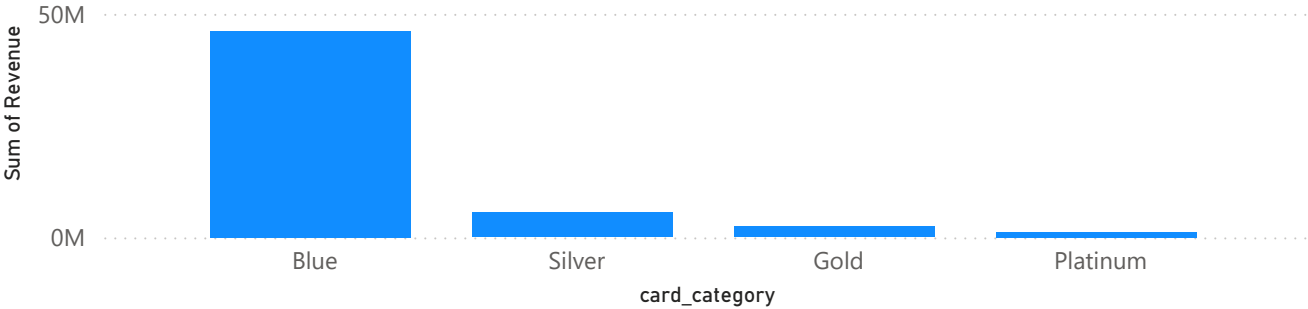
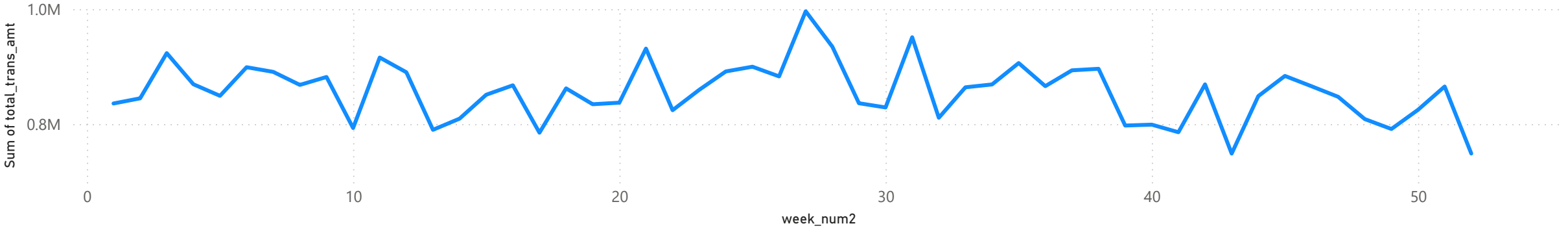


Sum of Revenue by card_category



week_num2	previous_week_revenue	Current_week_revenue	wow_revenue
52	1070439	933134	-12.8%
51	1026549	1070439	4.3%
50	980152	1026549	4.7%
49	1008777	980152	-2.8%
48	1047120	1008777	-3.7%
47	1078915	1047120	-2.9%

Sum of total_trans_amt by week_num2



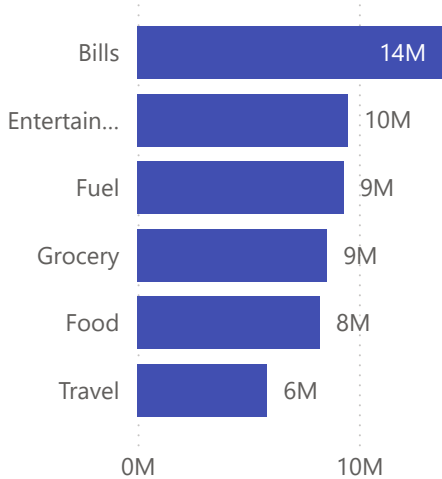
activation_30_days	%GT Count of activation_30_days
0	42.53%
1	57.47%
Total	100.00%

delinquent_acc	Blue-collar	Businessman	Govt	Retirees	Selfemployeed	White-collar	Total
0	14.76%	17.81%	13.97%	9.15%	23.82%	14.41%	93.93%
1	0.86%	1.00%	1.12%	0.60%	1.65%	0.84%	6.07%
Total	15.62%	18.81%	15.09%	9.75%	25.47%	15.26%	100.00%

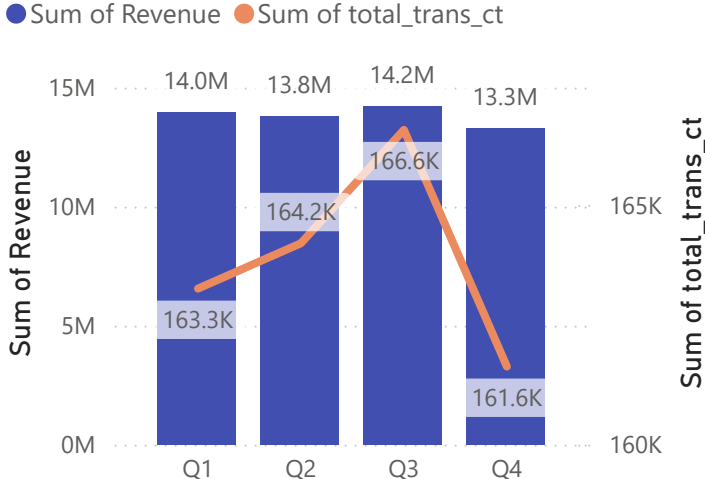
credit card transaction report

card_category	Sum of Revenue	Sum of total_trans_amt	Sum of interest_earned
Blue	46139398	36957875	6495888
Gold	2454072	2024078	373784
Platinum	1135608	953314	161629
Silver	5586332	4586746	812081
Total	55315410	44522013	7843382

Revenue by Expenditure Type



QTR Revenue and Total Transaction Count



week_start_date

All

Q4

Q3

Q2

Q1

Silver

Blue

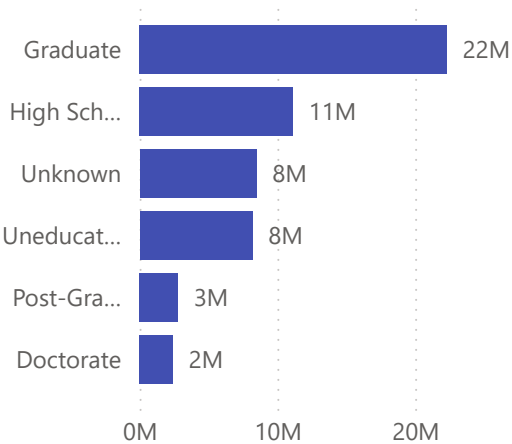
Gold

Platin...

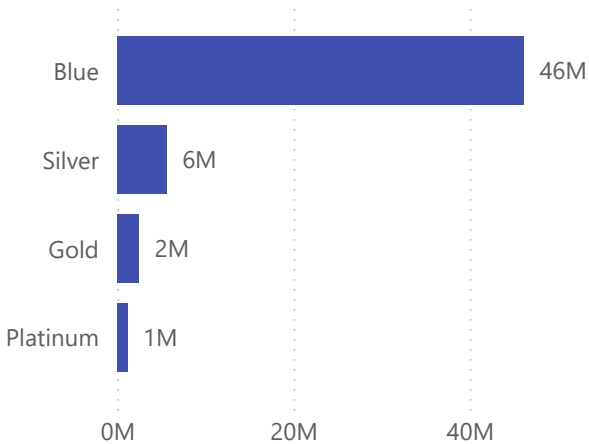
F

M

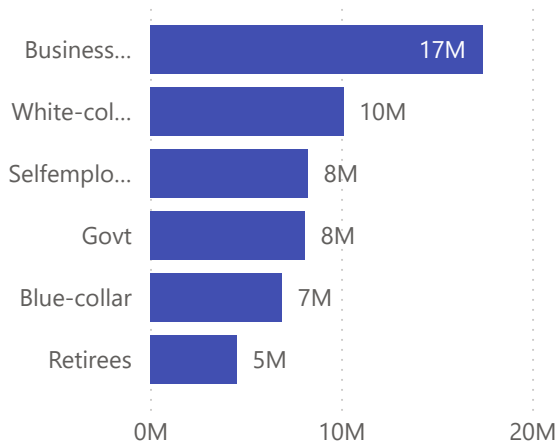
Revenue by Education Level



Revenue by Card Category



Revenue by Customer Job



55M

Sum of Revenue

45M

Sum of total_tra...


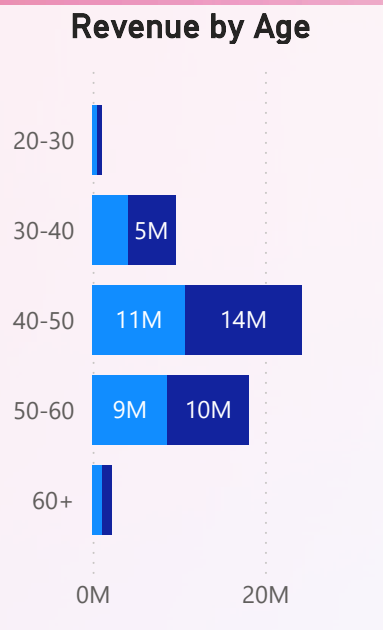
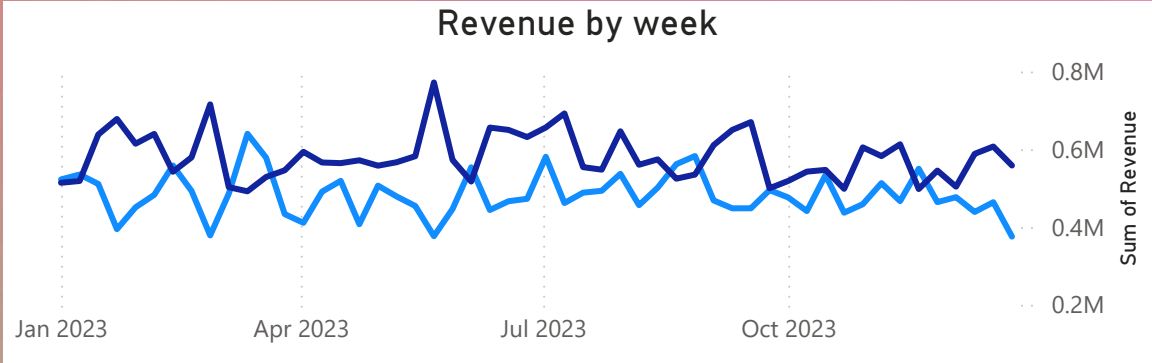
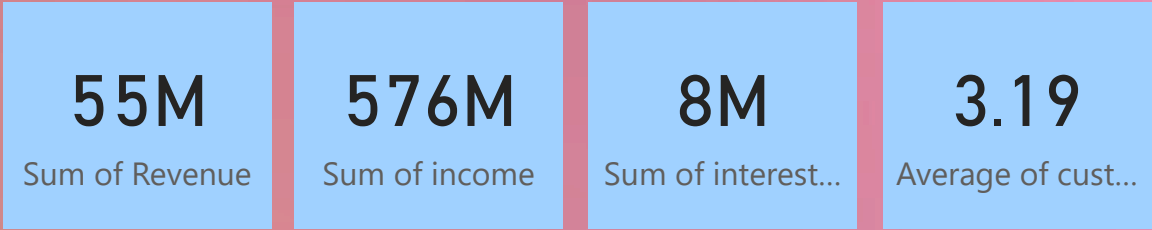


8M

Sum of interest...

656K

Sum of total_tra...

credit card Customer report



customer_job	Sum of Revenue	Sum of interest_earned	Sum of income
Businessman	17387832	2539390	186959919
White-collar	10114656	1441074	103930055
Selfemployeed	8261758	1119742	75313288
Govt	8111701	1160016	88773989
Blue-collar	6904279	952801	72262158
Retirees	4535184	630359	48675030
Total	55315410	7843382	575914439

