

Latihan 2 HTML

Nama : Muhammad Ukasah Hayata

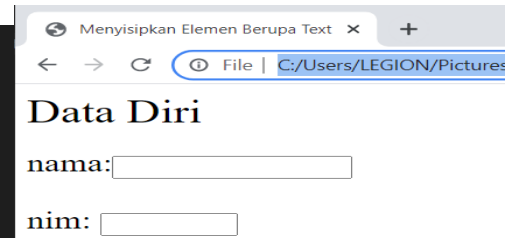
NIM : 2007253

Kelas : SIK-B

1. Latihan 1 (Elemen Teks)

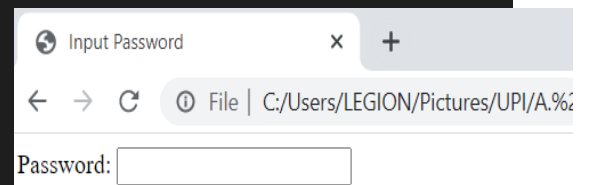
```
<html>
  <head>
    <title>Menyisipkan Elemen Berupa Text</title>
  </head>

  <body>
    <font type=arial black font size="6">Data Diri</font>
    <br></br>
    <font type=arial font size="5">
      nama:<input type="text" name="nama">
    <br>
    <br>
    nim: <input type="text" name="nim" value="" maxlength="9" size="9">
  </font>
</body>
</html>
```



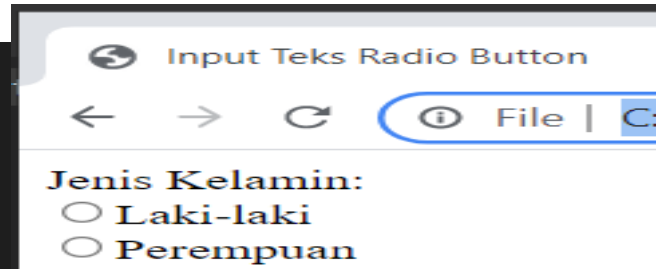
2. Latihan 2 (Password)

```
3.
4. <html>
5.   <head>
6.     <title>Input Password</title>
7.   </head>
8.
9.   <body>
10.    Password: <input type="password" name="password">
11.  </body>
12.</html>
```



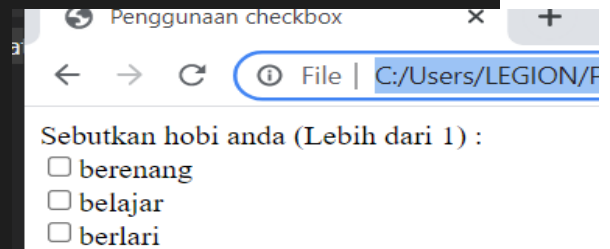
3. Latihan 3 (Input Teks Radio Button)

```
<html>
  <head>
    <title>Input Teks Radio Button</title>
  </head>
  <body>
    Jenis Kelamin:
    <br>
    <input type="radio" name="Jenis_Kelamin" value="Lk">Laki-laki
    <br>
    <input type="radio" name="Jenis_Kelamin" value="pr">Perempuan
    <br>
  </body>
</html>
```



4. Latihan 4 (Checkbox)

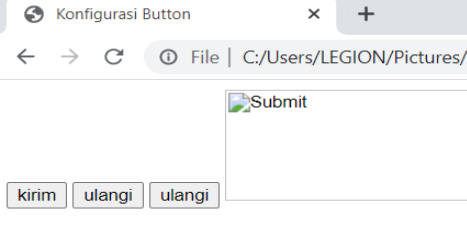
```
<html>
  <head>
    <title>Penggunaan checkbox</title>
  </head>
  <body>
    Sebutkan hobi anda (Lebih dari 1) :
    <br>
    <input type="checkbox" name="hobi" value="berenang">berenang
    <br>
    <input type="checkbox" name="hobi" value="belajar">belajar
    <br>
    <input type="checkbox" name="hobi" value="berlari">berlari
    <br>
  </body>
</html>
```



5. Latihan 5 (Konfigurasi button)

```
<html>
  <head>
    <title>Konfigurasi Button</title>
  </head>

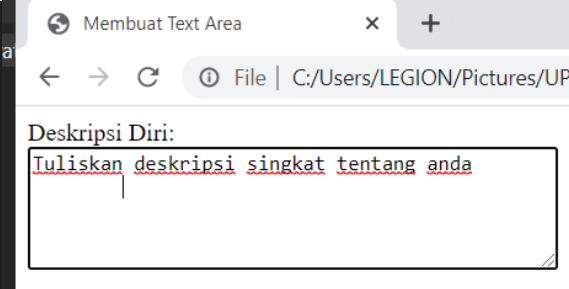
  <body>
    <form>
      <input type="submit" name="submit" value="kirim">
      <input type="reset" name="reset" value="ulangi">
      <input type="button" name="reset" value="ulangi">
      <input type="image" name="Gambar" img src="research.png" width="194" height="90">
    </form>
  </body>
</html>
```



6. Latihan 6

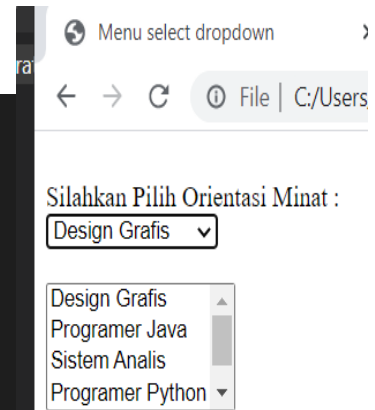
```
<html>
  <head>
    <title>Membuat Text Area</title>
  </head>

  <body>
    Deskripsi Diri:
    <br>
    <textarea name="deskripsi" cols="45" rows="5" align="center">Tuliskan deskripsi singkat tentang anda
  </body>
</html>
```



7. Latihan 7 (Menu Dropdown)

```
<html>
  <head>
    <title>Menu select dropdown</title>
  </head>
  <body>
    </img><br>
    Silahkan Pilih Orientasi Minat :
    <br>
    <select name="Orientasi Minat">
      <option value="dg"> Design Grafis</option>
      <option value="pj"> Programmer Java</option>
      <option value="sa"> Sistem Analis</option>
    </select>
    <br><br>
    <select name="Orientasi Kemampuan" Multiple>
      <option value="dg"> Design Grafis</option>
      <option value="pj"> Programmer Java</option>
      <option value="sa"> Sistem Analis</option>
      <option value="pp"> Programmer Python</option>
      <option value="IT"> IT</option>
    </select>
  </body>
</html>
```



8. Latihan 8 (Tabel)

```
<html>
  <head>
    <title>Penggunaan Tabel pada HTML</title>
  </head>
  <body>
    <table border="0.8">
      <caption align="top"> <b><u> Daftar Alamat</u></b></caption>
      <tr bgcolor=blue align="center">
        <td width="40">No.</td>
        <td width="150">Nama</td>
        <td width="200">Alamat</td>
      </tr>
      <tr bgcolor=skyblue>
        <td align="center">1.</td>
        <td>Ukasah</td>
        <td>Jakarta</td>
      </tr>
      <tr>
        <td align="center">2.</td>
        <td>Abdul</td>
        <td>Bekasi</td>
      </tr>
    </table>
```

No.	Nama	Alamat
1.	Ukasah	Jakarta
2.	Abdul	Bekasi

```

        </tr>
        <tr bgcolor=orange>
            <td align="center">2.</td>
            <td >Abdul</td>
            <td >Bekasi</td>
        </tr>
    </table>
</body>
</html>

```

9. Latihan 9 (formatting baris)

```

<html>
<head>
    <title>Pembuatan Tabel</title>
</head>

<body>
    <table border="3" cellspacing="3" cellpadding="5" >
        <caption align="top"> <b><u> Daftar Order Ikan</u></b></caption>
        <th>No</th>

        <th>Ikan</th>
        <th>Spesies</th>
        <th>Harga</th>
        <th>Jumlah</th>
        <th>Total harga</th>

        <tr>
            <td align="center">1.</td>
            <td >Lutjanus Sp.</td>
            <td >Sebae</td>
            <td >Rp10.000</td>
            <td align="right">5</td>
            <td>Rp50.000</td>
        </tr>
        <tr>
            <td align="center">2.</td>
            <td >Lutjanus Sp.</td>
            <td >Argentimaculatus</td>
            <td >Rp15.000</td>
            <td align="right">3</td>
            <td>Rp45.000</td>

```

Pembuatan Tabel

File | C:/Users/LEGION/Pictures/UPI/A.%20SMT%202/Pemrog

Daftar Order Ikan					
No	Ikan	Spesies	Harga	Jumlah	Total harga
1.	Lutjanus Sp.	Sebae	Rp10.000	5	Rp50.000
2.	Lutjanus Sp.	Argentimaculatus	Rp15.000	3	Rp45.000
1.	Lutjanus Sp.	Sebae	Rp10.000	5	Rp50.000
1.	Lutjanus Sp.	Sebae	Rp10.000	5	Rp50.000
1.	Lutjanus Sp.	Sebae	Rp10.000	5	Rp50.000

```

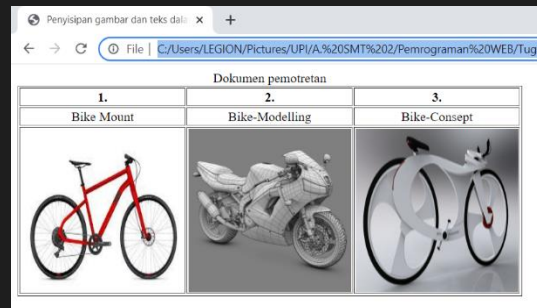
    </tr>
    <tr>
        <td align="center">1.</td>
        <td >Lutjanus Sp.</td>
        <td >Sebae</td>
        <td >Rp10.000</td>
        <td align="right">5</td>
        <td>Rp50.000</td>
    </tr>
    <tr>
        <td align="center">1.</td>
        <td >Lutjanus Sp.</td>
        <td >Sebae</td>
        <td >Rp10.000</td>
        <td align="right">5</td>
        <td>Rp50.000</td>
    </tr>
    <tr>
        <td align="center">1.</td>
        <td >Lutjanus Sp.</td>
        <td >Sebae</td>
        <td >Rp10.000</td>
        <td align="right">5</td>
        <td>Rp50.000</td>
    </tr>
    <tr height=30 border-color="red">
        <td colspan=5 background-color="gray"></td>
    </tr>
</table>
</body>
</html>

```

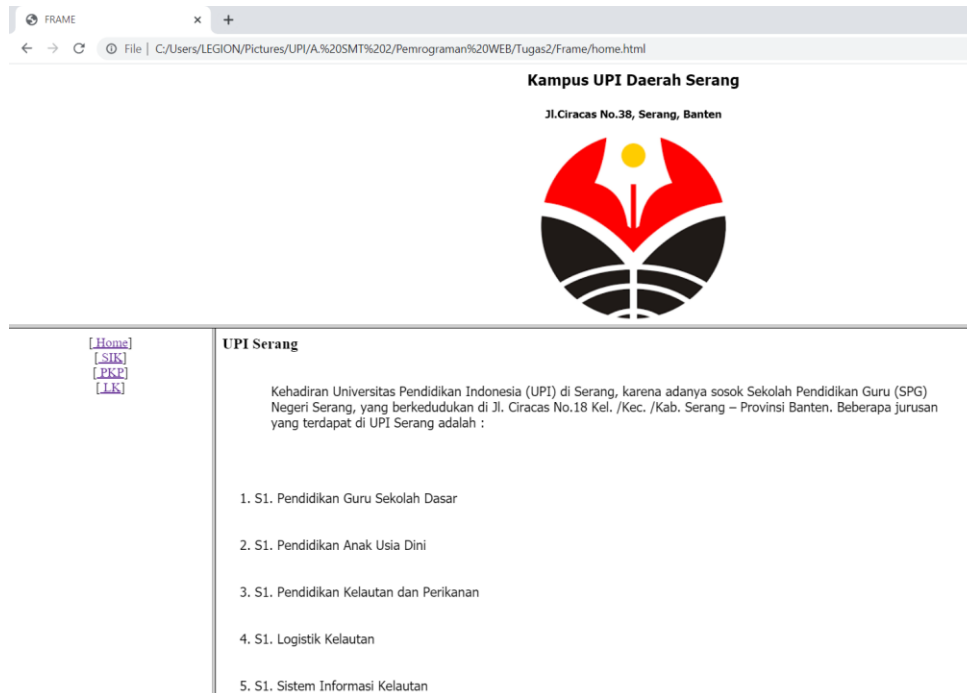
10. Latihan 10 (Penyisipan gambar dan teks)

```
<html>
  <head>
    <title> Penyisipan gambar dan teks dalam Tabel</title>
  </head>
  <body>
    <table border="1">
      <caption> Dokumen pemotretan</caption>

      <tr>
        <th>1.</th>
        <th>2.</th>
        <th>3.</th>
      </tr>
      <tr align="center">
        <td>Bike Mount</td>
        <td>Bike-Modelling</td>
        <td>Bike-Consept</td>
      </tr>
      <tr>
        <td align="center">
          </td>
        <td align="center">
          </td>
        <td align="center">
          </td>
      </tr>
    </table>
  </body>
</html>
```



11. Frame



```
<html>
  <head>
    <title>Kampus UPI Daerah Serang</title>
  </head>
  <body>
    <center>
      [<a href="menu_utama.html" target="main"> Home</a>] <br>
      [<a href="sub menu sik.html" target="main"> SIK</a>] <br>
      [<a href="#"> PKP</a>] <br>
      [<a href="#"> LK</a>] <br>
    </center>
  </body>
</html>
```