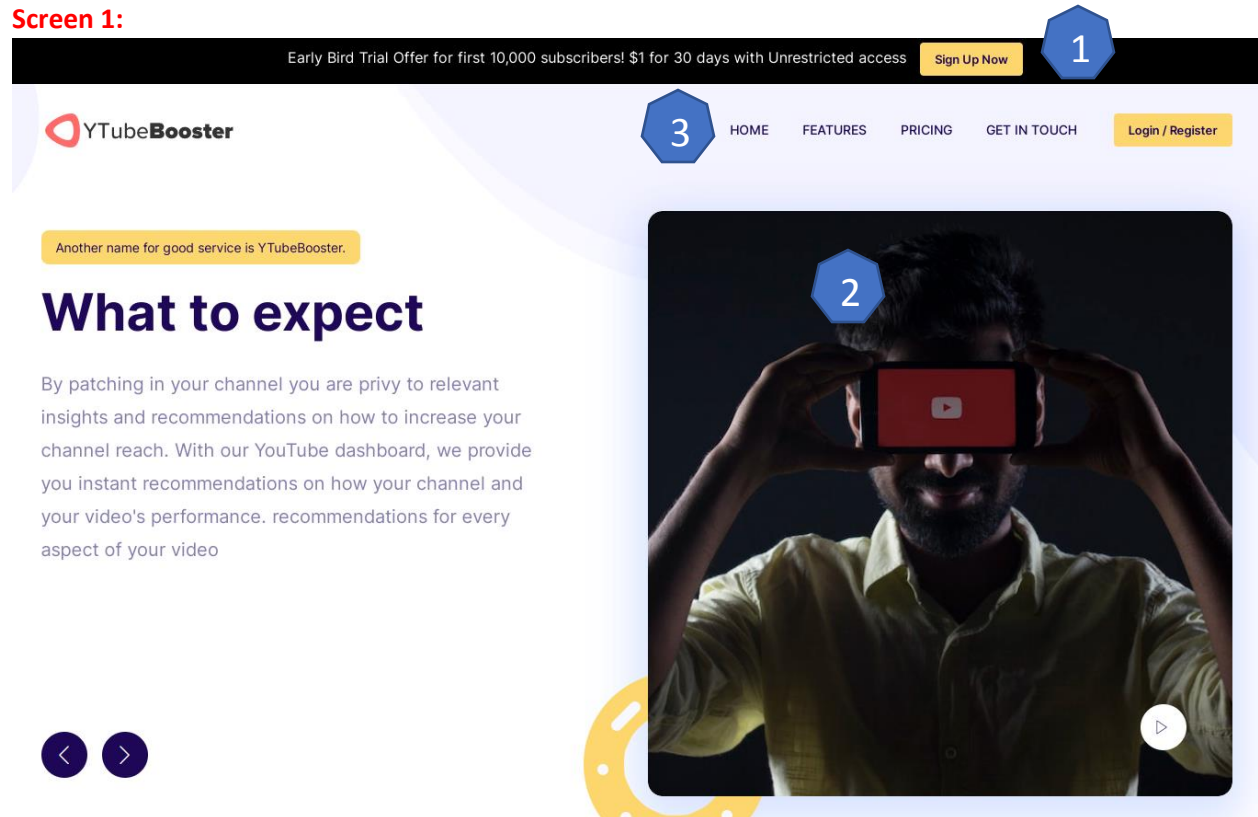


Screen 1:




1. Need to make this portion more prominent and should stand out. Especially "\$1 for 30 days" Rename SignUp Now button to 'Subscribe Now'. Try and make this button more Visible and prominent but keep the theme and branding colors in perspective. Examples:



2. The play video icon (attached) should aligned to the center of the image. Under this icon add this text in small readable font "Play Video!". Remove the Play icon on bottom right.

3. The Menu bar is broken on mobile Browsers, need to fix it.



Example on how the Play Icon(provided) should be added along-with the text below.

Screen 2:

The screenshot shows a landing page for 'YtubeBooster' with a dark blue background. At the top, the heading 'Analyse your YouTube channel' is followed by a text input field containing 'https://www.youtube.com/...' and a 'Subscribe Now' button. A 'Sign Up Now' button is also present. A testimonial quote is on the right. Annotations 1-4 point to specific elements: 1 points to the 'Subscribe Now' button, 2 points to the pricing section, 3 points to the 'Developed with YouTube' text, and 4 points to the testimonial quote.

Analyse your YouTube channel

https://www.youtube.com/...

Subscribe Now

Sign Up Now

Month 2 onwards it would be a discounted price of **\$4.99/month*** instead of \$6.49/month.

*Conditions Apply Discounted price applies only if the Subscription is not cancelled within the Trial period of first 30 days

Developed with YouTube

"Grow Your Video Views with the correct suggestion YTubeBooster saves time and makes YouTube Videos SEO easy."

This section is crucial and hence need your creativity here to

1. Change the Button Text to "Analyse channel".

2. I need suggestion of any other bg color here (other than navy blue) which compliments the template and branding.

a. The text "Get started and Save now with only \$1 for 30 days" should be made more prominent.

b. Reduce \$4.99/month ... * should be made slightly Smaller but emphasised.

c. Try and see if a different text color is needed for this bit from "Month 2 onwards Instead of ~~\$6.49/month~~"

3. Remove the text "Developed with YouTube".

4. Replace the paragraph as given below and center align vertically

"Grow Your Video Views with the correct suggestion.

YTubeBooster uses the YouTube SDK, which makes your Videos SEO easy and saves time."

Screen 3:

The screenshot shows a section with three cards: 'INSIGHTS', 'SUGGESTIONS', and 'FEATURES'. Each card has an icon and a brief description of the service. An annotation 1 points to the bottom of the section.

INSIGHTS

Ytubebooster provides you with researched and tested strategies for YouTube videos Those incorporate rival insights, topics to cover in the video, keywords and tags.

SUGGESTIONS

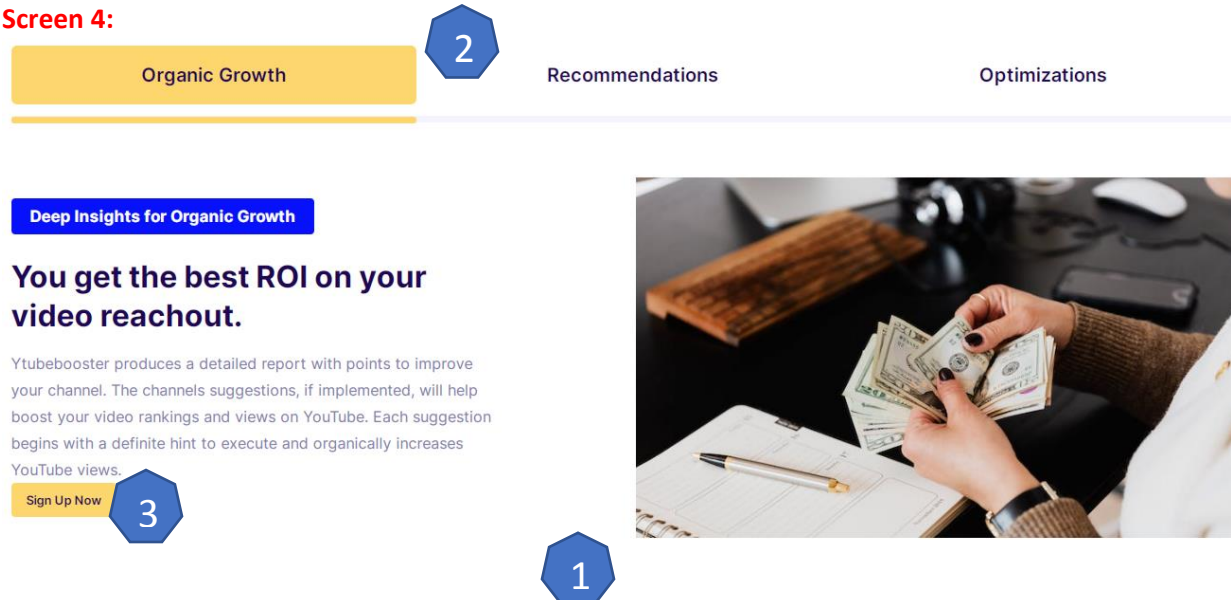
Ytubebooster produces a detailed report with points to improve your channel. The channels suggestions, if implemented, will help boost your video rankings and views on YouTube.

FEATURES

Ytubebooster Enriches your descriptions with additional features such as appending your social media links, recommended/self videos, and even your affiliate links to make a seamless update to youtube

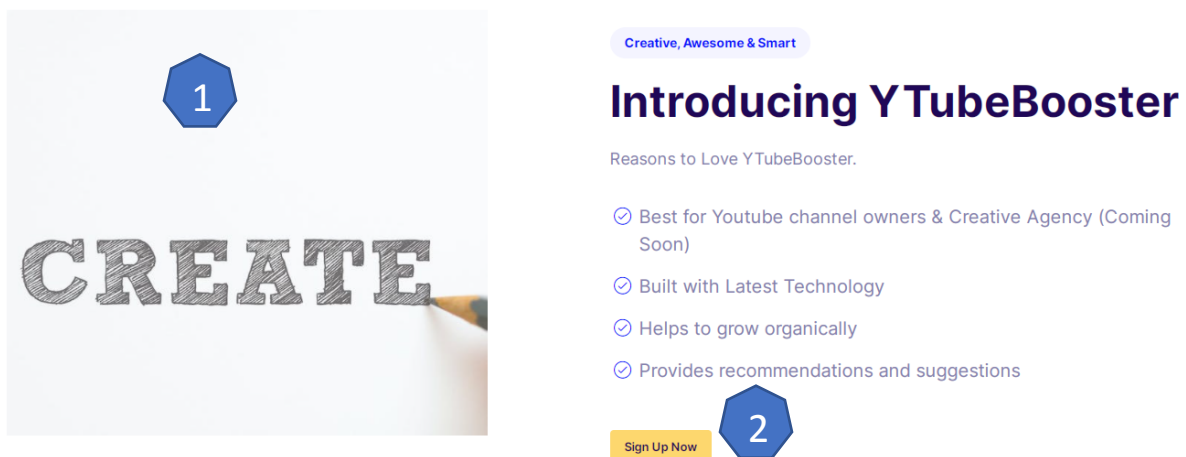
1. Add CTA button with text to "Maximise your Reach >>".

Screen 4:



1. Add CTA button with text to “Get Started for only \$1 for 30 days >>”. This could at the bottom of these 3 slides.
2. We need these as carrousel feature (in set time intervals) instead of the user having to click on each.
3. Remove these buttons as we have a single CTA button as point 1 above.

Screen 5:



1. Can we change this graphic image to the one attached.
2. Change the CTA button as mentioned above (Screen 1).

Screen 6:

The screenshot shows a pricing table with two columns. The left column is for 'BOOST BASIC' and the right column is for 'BOOST PRO - COMING SOON!'. The 'BOOST BASIC' column has a blue badge with the number 3 at the top. The 'BOOST PRO' column has a blue badge with the number 2 at the top. The 'BOOST BASIC' column has a blue badge with the number 1 next to the price '\$4.99/month'. The 'BOOST PRO' column has a blue badge with the number 2 next to the 'Register your interest' form. At the bottom center of the page is a blue badge with the number 4.

BOOST BASIC 3

For Single Channel Creators and Brands

Introductory Trial Offer! For creators and brands that want to grow and optimize their YouTube channel for maximum views and search and have limited budget

\$1

for 30 days thereafter,

\$4.99/month 1

~~\$6.49/month~~

- ✓ 1 channel / 1 user
- ✓ Keyword suggestions
- ✓ Publishing
- ✓ Analytics
- ✓ Content Optimization
- ✓ Moderation
- ✓ Channel Network Development
- ✗ 1 Website License
- ✗ Free Support
- ✗ Download New Release

BOOST PRO - COMING SOON!

For Brands and Businesses

Register your interest, if you need Multi-channel and Multi-User management, Advanced Reporting, Priority Chat Support & much more

Register your interest 2

First Name

Last Name

Email Address

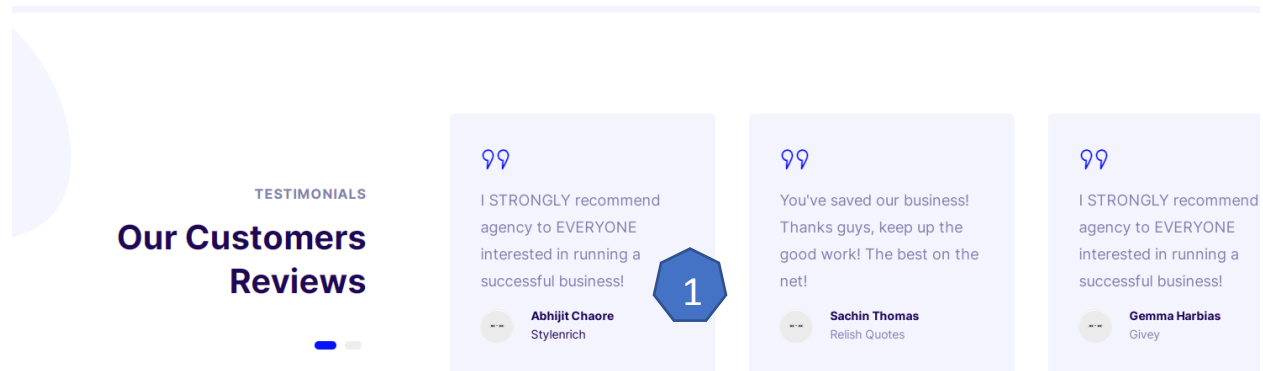
Channel URL

Submit

4

1. A. Remove `</p>`
B. **\$4.99/month** ... * should be slightly bigger with emphasis on \$4.99/month*.
B. The ~~\$6.49/month~~ should be stricked off.
C. Use on one * (asterisk) for Conditions apply and the font size should be made a bit smaller.
2. Instead of the form here add CTA button "Register Your Interest". And the form should appear as a lightbox screen with the following fields (as in screenshot below).
3. The plan titles could be made a bit larger and prominent especially to be seen in mobile browsers.
4. The *conditions as in screen 2 should be added at the bottom of this Pricing table in small font.

Screen 7:



1. We need to highlight the Channel Name / Logo / First Name of Owner or Admin.
Designation/Position is not required.

It might help to have the link / button that links to their resp. channel. This might entice our customers to provide reviews.

Screen 8: To be Designed

'Get in touch' form to be added with Google captcha above the Footer.
Example Form layout (for reference only)

Get in touch

Name

Email

Message

Send

Get In Touch

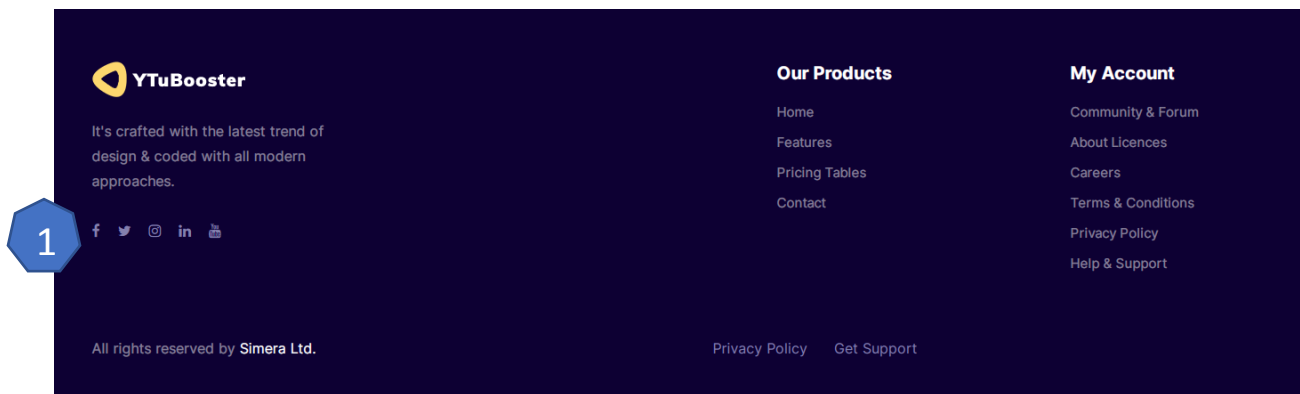
Our team is happy to answer your queries/questions. Fill out the form and we will be in touch as soon as possible.

Fields Req'd: * is mandatory

1. First Name*
2. Last Name*
3. Email*

4. YouTube Channel URL
5. Country (DropDown)*
6. Message*
7. Google ReCaptcha

Screen 9: Footer



1. Social Media Links should be made a bit more prominent but in same style.

The Help & Support is only available on Login / subscribed users, right? Need to make sure this is linked in the right manner.

Imp Additional Points:

1. We need a page designed to show FAQ's / Support (Somewhat on the lines of this reference site <https://support.vidiq.com/en/> or <https://help.tubics.com/>) . Add a link on the top menu and on the Footer links for 'Help Centre'