



HOSPITAL EMERGENCY ROOM REPORT

MONTHLY VIEW

Month & Year ▼
Feb 2024 ▼

Menu

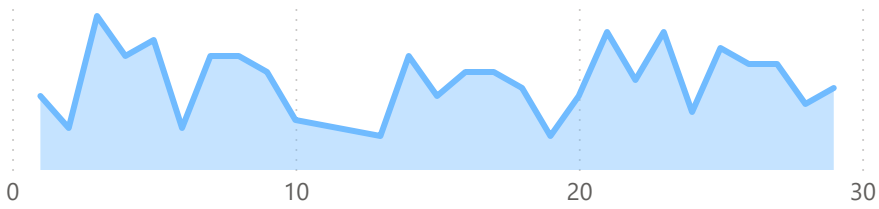
Monthly View

Consolidated View

Patient Details

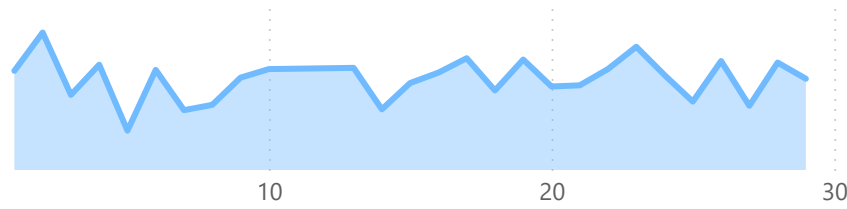
No of Patients

434



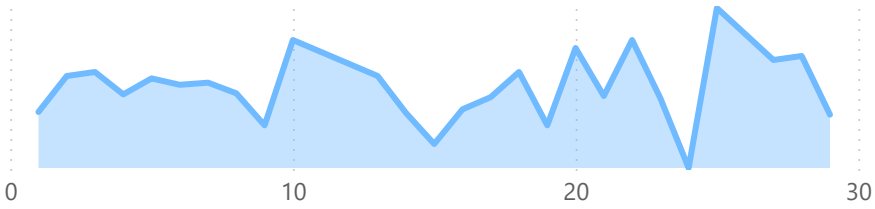
Avg Wait Time

36.1Min



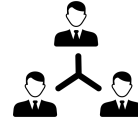
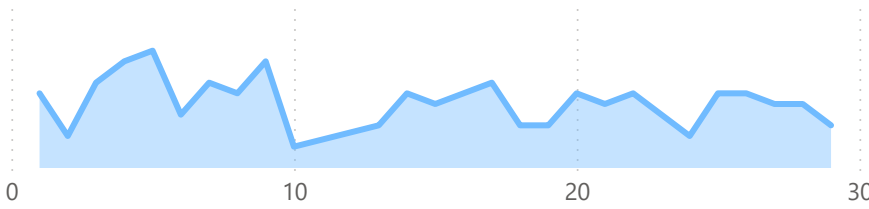
Patient Satisfaction Score

4.78



No of Patients Referred

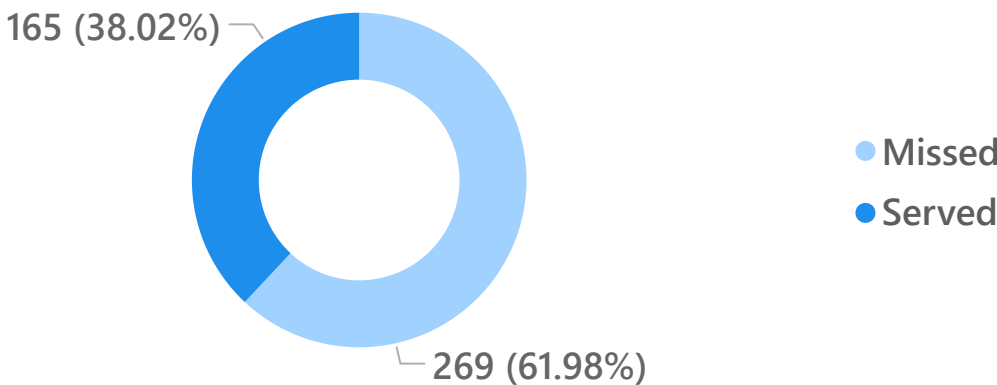
169



Patient Admission Status

Admission Status	Patients	% of Total	
Admitted	224	51.61%	<div></div>
Not Admitted	210	48.39%	<div></div>

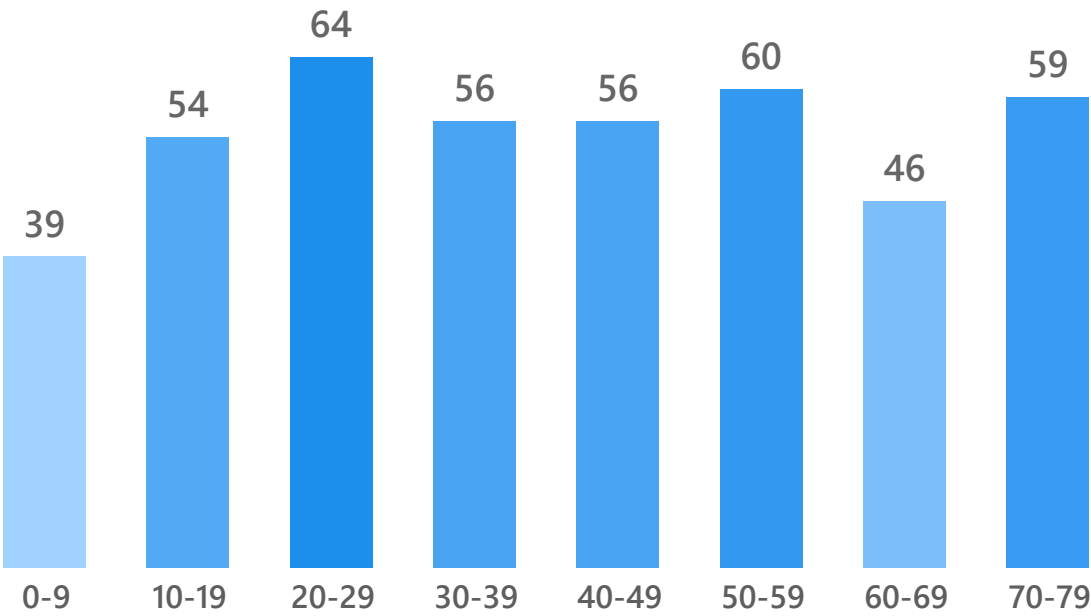
No of Patients Served within 30 Min



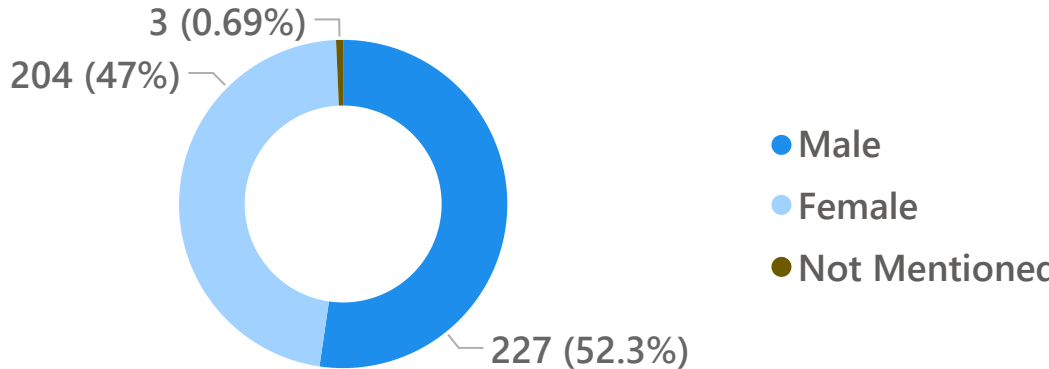
No of Patients by Day & Hour

	Mon	Tue	Wed	Thu	Fri	Sat	Sun
00-02	5	3	6	6	7	3	5
03-04	4	3	4	9	5	4	
05-06	4	8	7	4	6	6	7
07-08	5	5	5	5	2	7	2
09-10	1	3	6	9	2	7	2
11-12	4	4	4	3	6	3	8
13-14	4	6	7	7	3	4	3
15-16	5	2	9	5	4	6	9
17-18	3	3	5	12	6	6	3
19-20	5	3	5	7	7	5	4
21-22	4	5	8	5	9	6	4
23-24	4	6	7	6	9	7	7

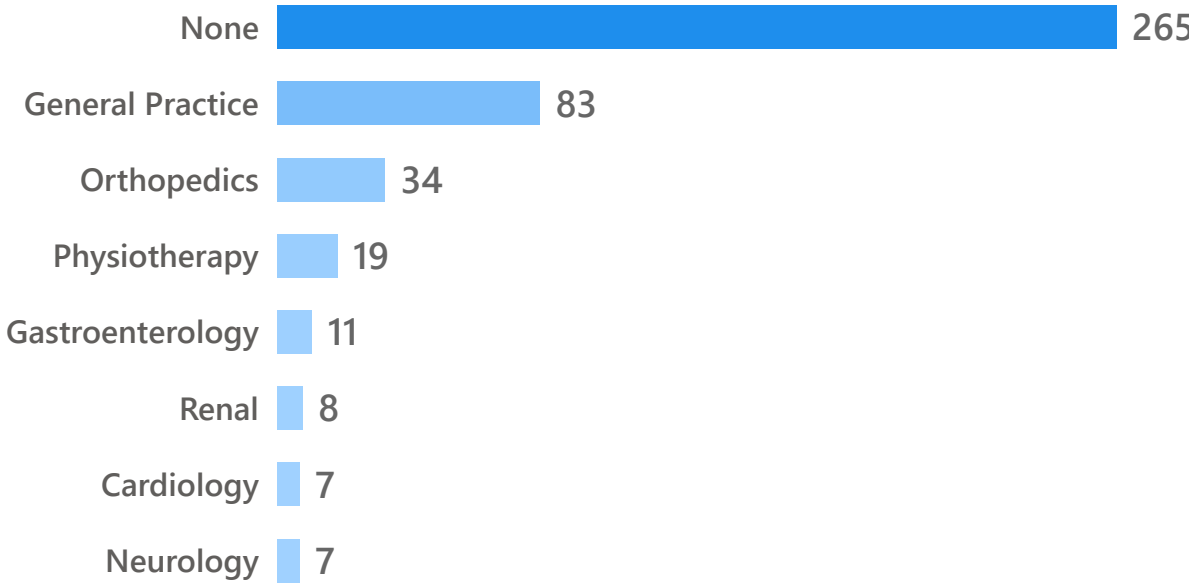
No of Patients by Age Group



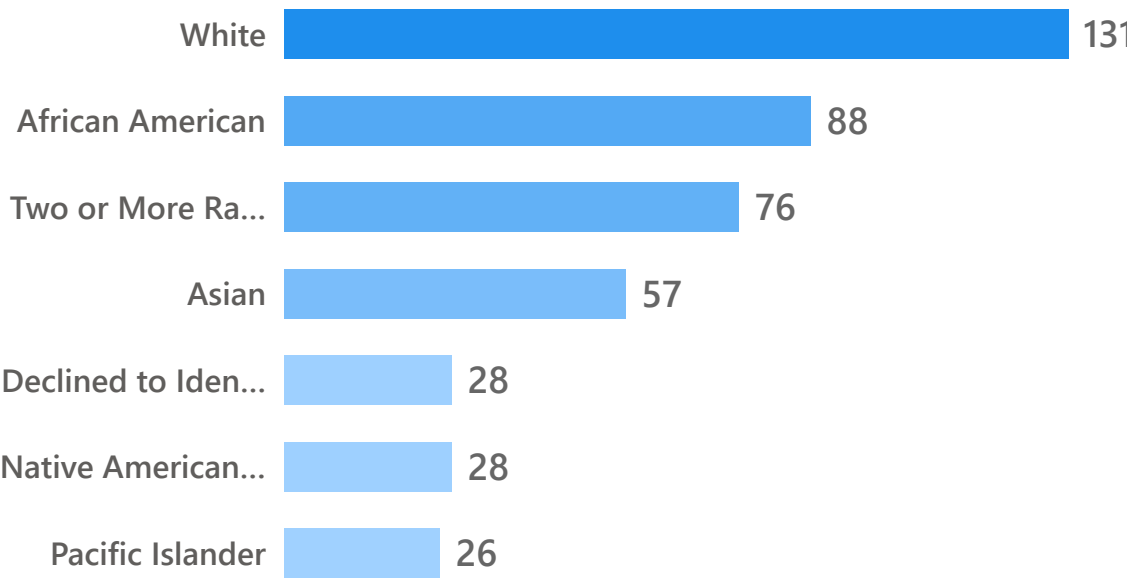
No of Patients by Gender



No of Patients by Department Referral



No of Patients by Patient Race





HOSPITAL EMERGENCY ROOM REPORT

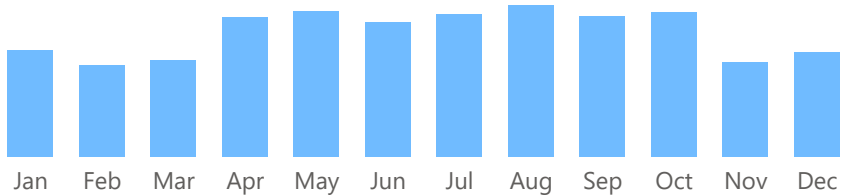
CONSOLIDATED VIEW

1/4/2023

12/10/2024

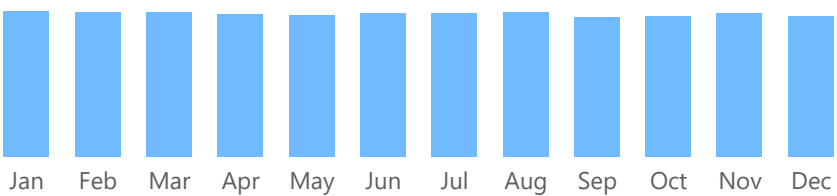
No of Patients

9216



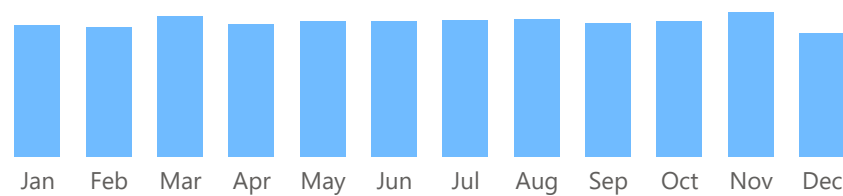
Avg Wait Time

35.3Min



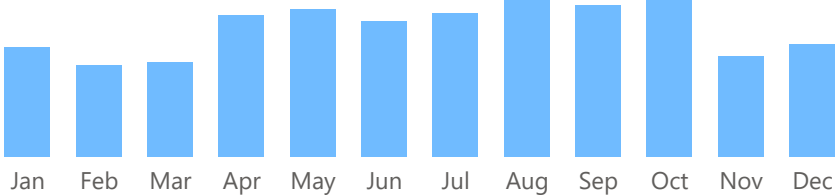
Patient Satisfaction Score

4.99



No of Patients Referred

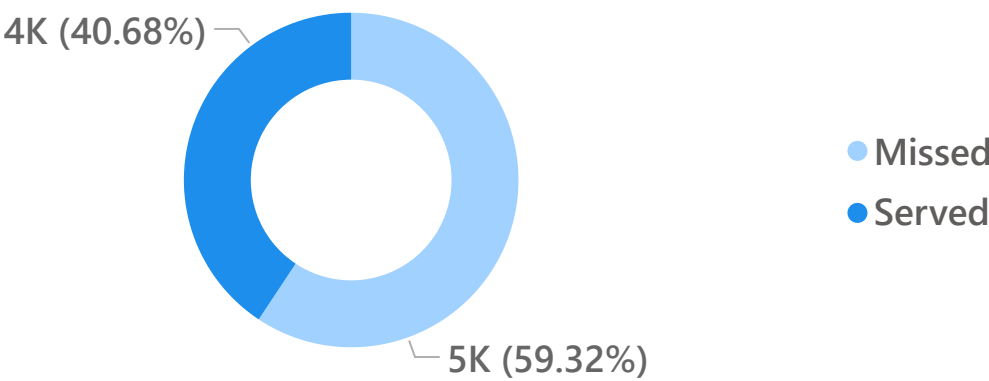
3816



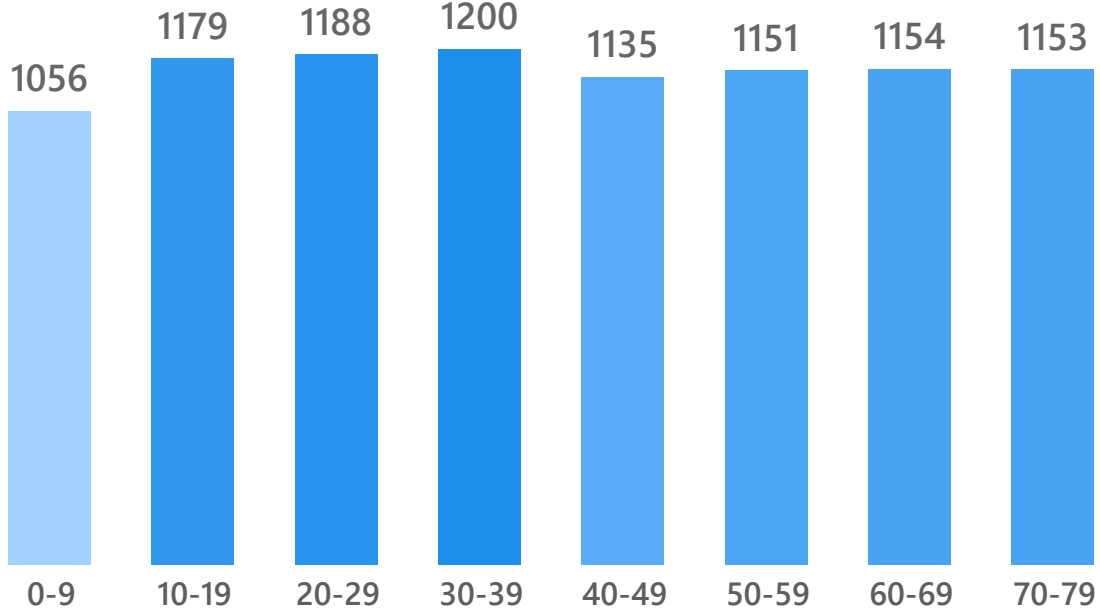
Patient Admission Status

Admission Status	Patients	% of Total	
Admitted	4612	50.04%	<div></div>
Not Admitted	4604	49.96%	<div></div>

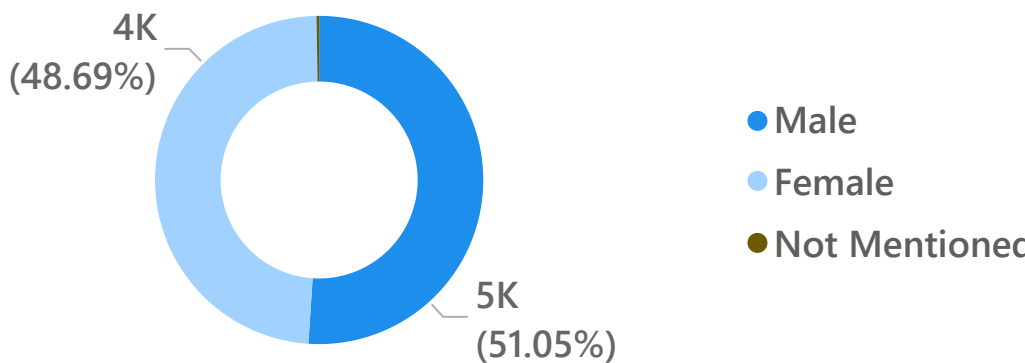
No of Patients Served within 30 Min



No of Patients by Age Group



No of Patients by Gender



No of Patients by Day & Hour

	Mon	Tue	Wed	Thu	Fri	Sat	Sun
00-02	1296	1322	1330	1269	1270	1368	1361
03-04	109	109	112	92	123	114	119
05-06	106	115	104	97	111	128	100
07-08	122	121	107	107	92	118	110
09-10	102	120	127	123	115	95	108
11-12	104	119	117	109	91	120	114
13-14	118	108	112	94	109	133	102
15-16	103	95	114	92	106	113	139
17-18	110	112	88	114	108	95	110
19-20	101	93	99	116	112	113	119
21-22	115	100	101	113	93	99	127
23-24	96	125	135	108	111	120	113

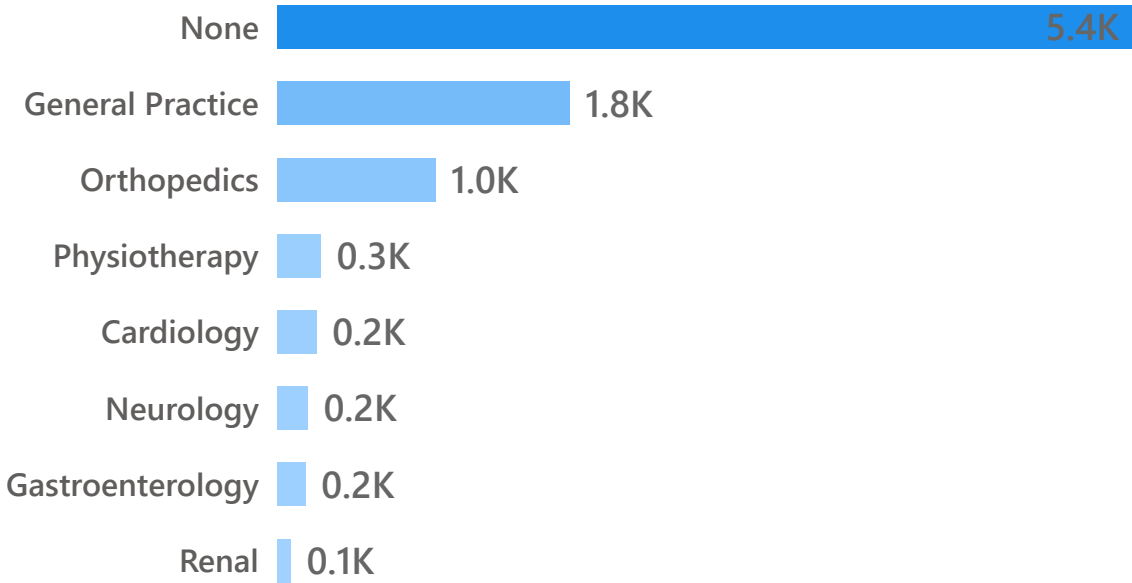
Menu

Monthly View

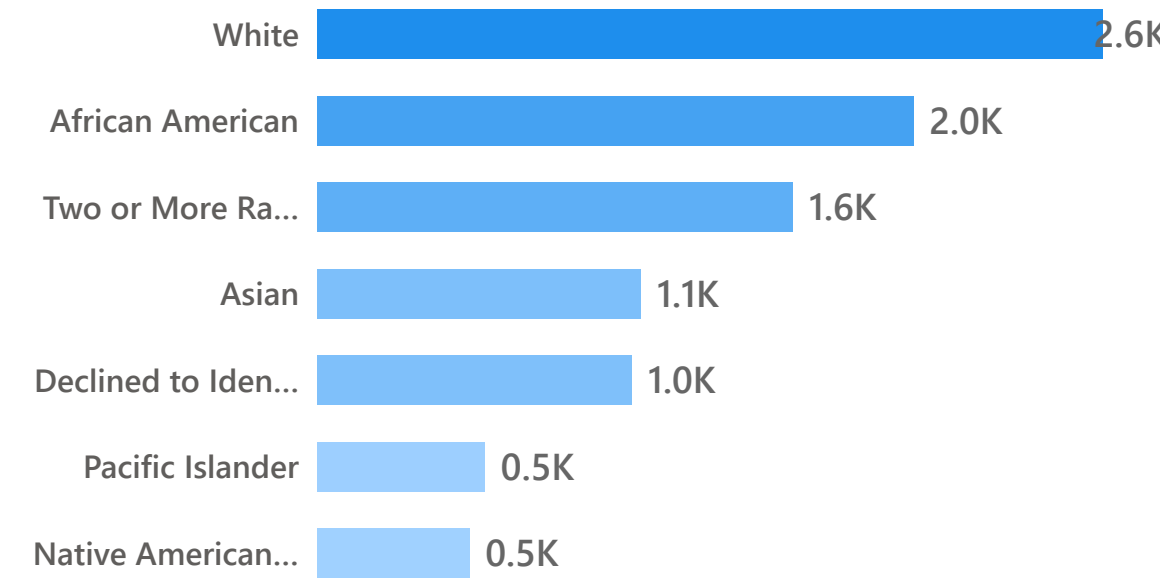
Consolidated View

Patient Details

No of Patients by Department Referral



No of Patients by Patient Race





HOSPITAL EMERGENCY ROOM REPORT

PATIENT DETAILS

1/4/2023

12/10/2024

Menu

- Monthly View
- Consolidated View
- Patient Details

Id	Name	Gender	Age	Admission Date	Race	Wait Time	Department Referral	Admission Status
899-98-2466	V Rodinger	Male	65	Thursday, June 13, 2024	African American	32	Neurology	Not Admitted
899-92-7948	E Ledson	Male	75	Friday, September 22, 2023	Native American/Alaska Native	11	None	Admitted
899-89-7946	C Bocke	Male	62	Wednesday, November 08, 2023	African American	59	General Practice	Not Admitted
899-89-5599	A Caulwell	Male	64	Friday, August 25, 2023	Two or More Races	33	None	Not Admitted
899-73-5432	N Klasing	Female	8	Sunday, July 30, 2023	White	29	General Practice	Not Admitted
899-68-9474	D Hucklesby	Male	70	Wednesday, September 27, 2023	African American	14	General Practice	Admitted
899-68-1954	H Gerler	Male	33	Wednesday, January 24, 2024	African American	36	Gastroenterology	Admitted
899-65-7826	Y Allan	Male	26	Monday, November 06, 2023	White	42	Orthopedics	Admitted
899-59-5585	R Osmond	Male	60	Wednesday, November 15, 2023	Declined to Identify	57	Orthopedics	Admitted
899-55-9031	G Geibel	Female	31	Wednesday, April 24, 2024	White	46	None	Not Admitted
899-55-1671	N Haslum	Male	30	Friday, January 26, 2024	Two or More Races	38	None	Not Admitted
899-54-0115	H Bolf	Female	43	Friday, August 30, 2024	Declined to Identify	43	None	Not Admitted
899-48-1776	Y Klemt	Female	23	Tuesday, May 30, 2023	African American	31	General Practice	Admitted
899-45-0451	M Goldwater	Male	26	Thursday, June 29, 2023	Declined to Identify	35	None	Admitted
899-18-1079	Z Skeemer	Male	25	Thursday, August 01, 2024	White	48	Neurology	Admitted
899-17-3356	Z D'Hooghe	Female	22	Wednesday, June 26, 2024	White	13	None	Admitted
899-16-2971	S Lebel	Female	17	Monday, June 12, 2023	African American	48	General Practice	Admitted
898-98-4823	H Klais	Female	56	Thursday, March 09, 2023	White	48	General Practice	Not Admitted
898-96-3786	E Bossom	Male	14	Saturday, June 24, 2023	White	57	General Practice	Not Admitted
898-70-4805	W Sturridge	Female	27	Friday, May 12, 2023	White	56	None	Not Admitted
898-64-3273	L Chillistone	Male	56	Sunday, July 28, 2024	Pacific Islander	27	General Practice	Admitted
898-58-4727	K Ivons	Female	43	Friday, August 04, 2023	Two or More Races	24	General Practice	Admitted
898-30-3232	L Week	Female	33	Monday, September 09, 2024	Native American/Alaska Native	42	None	Not Admitted
898-29-8913	B Champneys	Female	54	Wednesday, April 19, 2023	Declined to Identify	19	General Practice	Admitted
898-05-7530	D Spoor	Male	20	Thursday, April 06, 2023	Declined to Identify	46	Neurology	Not Admitted
897-92-4692	N Parrington	Female	10	Monday, September 30, 2024	African American	12	General Practice	Not Admitted