

# Credit Card Transaction Report

Q4

Q3

Q2

Q1

Week\_Start\_Date

All

Revenue

55M

Total  
Transaction

45M

Total Interest

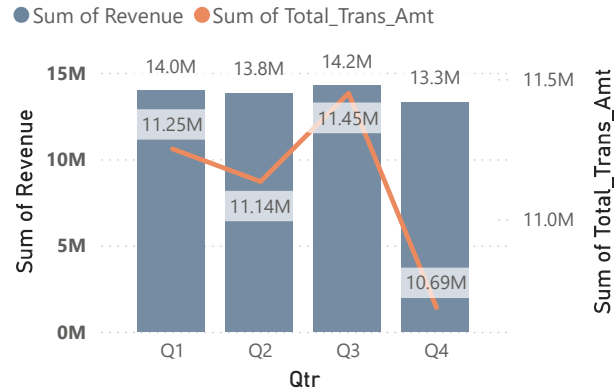
8M

Total Transaction  
Count

656K

Card_Category	Sum of Revenue	Sum of Total_Trans_Amt	Sum of Interest_Earned
Blue	46,139,397.74	36957875	6,495,887.74
Silver	5,586,332.28	4586746	812,081.28
Gold	2,454,072.16	2024078	373,784.16
Platinum	1,135,608.05	953314	161,629.05
<b>Total</b>	<b>55,315,410.23</b>	<b>44522013</b>	<b>7,843,382.23</b>

QTR Revenue and Total Trans Amount



F

M

Silver

Blue

Gold

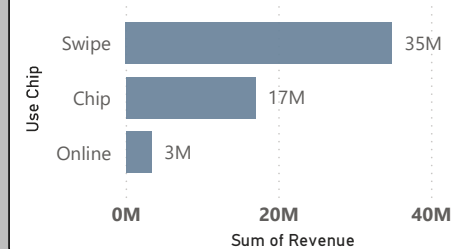
Platinum

Medium

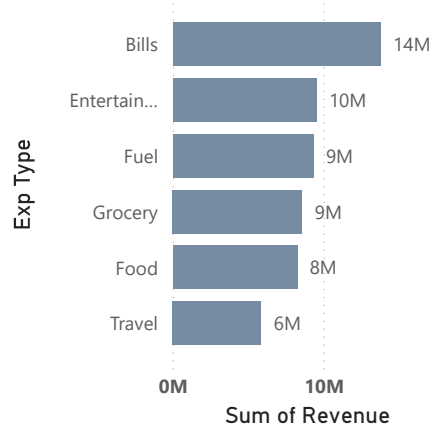
Low

High

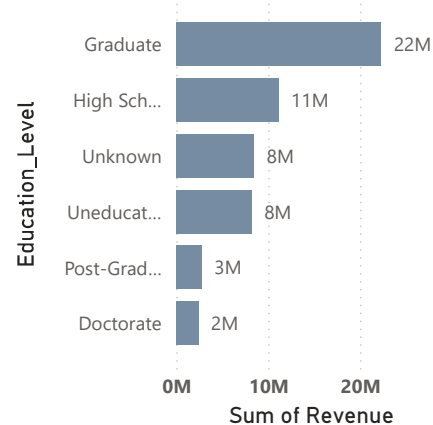
Revenue by Card Chip



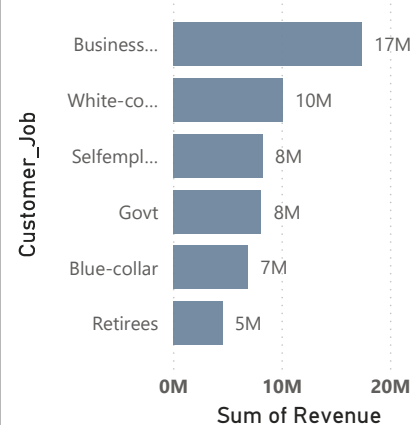
Revenue by Expenditure Type



Revenue by Education Level



Revenue by Job Type



Revenue by Card Category

