

# Credit Card Transaction Report

Revenue

57M

Total Interest

8M

Amount

46M

Count

667K

card_category	Sum of Revenue	Sum of total_trans_amt	Sum of interest_earned
Blue	47188612	37840749	6614173
Silver	5659109	4647596	821923
Gold	2533682	2091362	384755
Platinum	1135608	953314	161629
Total	56517011	45533021	7982480

Q4

Q3

Q2

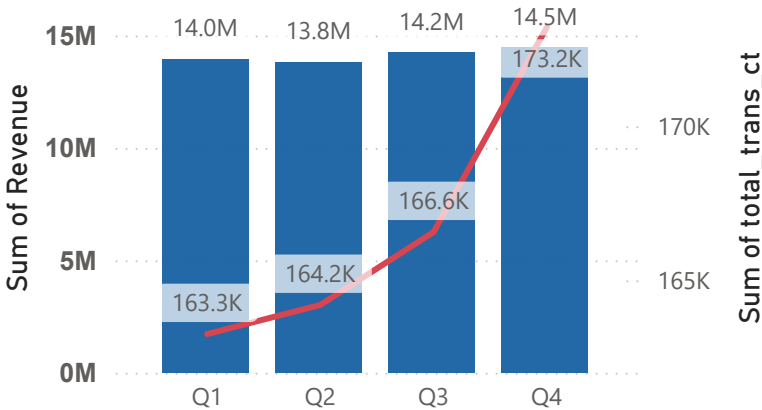
Q1

week\_start\_date

All

## QTR Revenue & Total Transactions Count

Sum of Revenue Sum of total\_trans\_ct



F

M

Gold

Silver

Blue

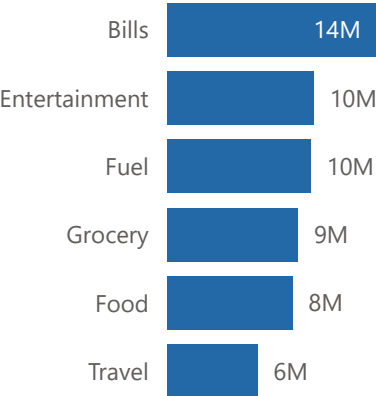
Plati...

Medium

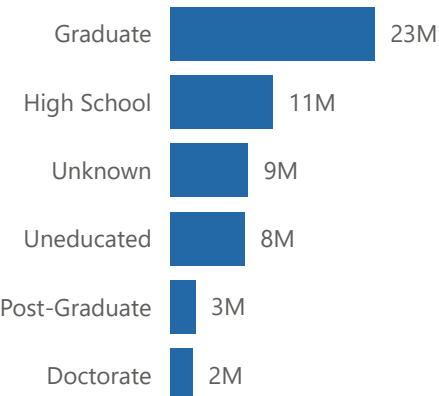
Low

High

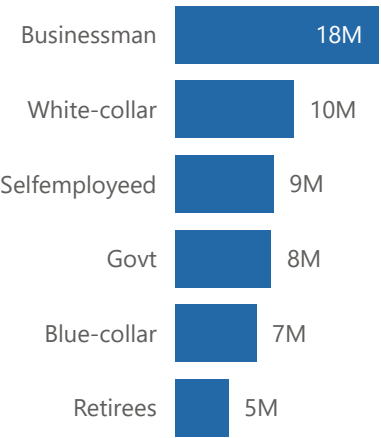
## Revenue by Expenditure Type



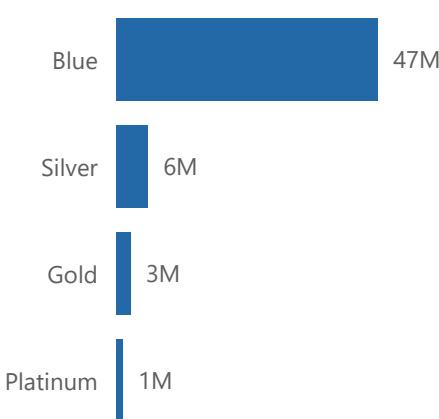
## Revenue by Education Type



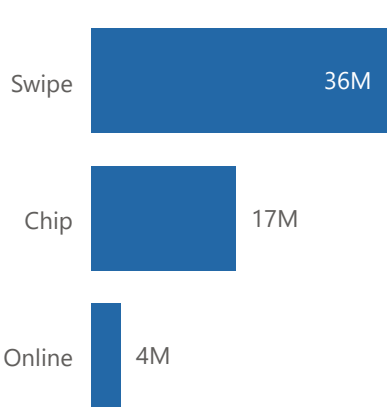
## Revenue by Job Type



## Revenue by Card Type



## Revenue by Chip Type



# Credit Card Customer Report

Revenue

57M

Total Interest

8M

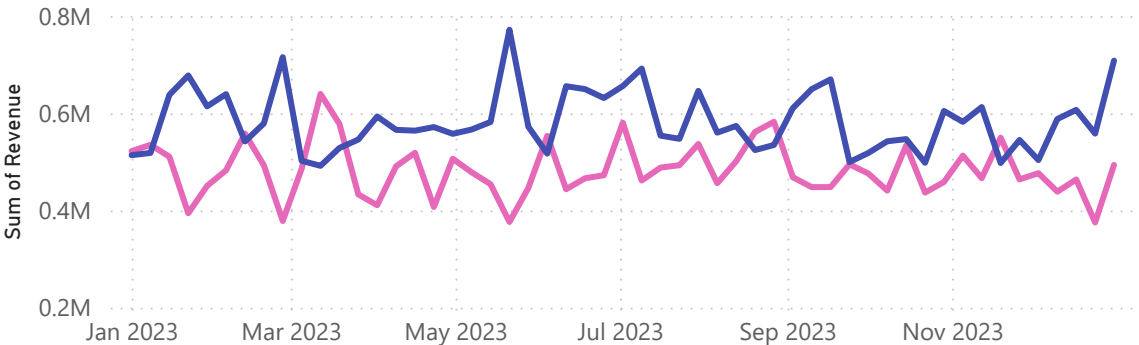
Income

588M

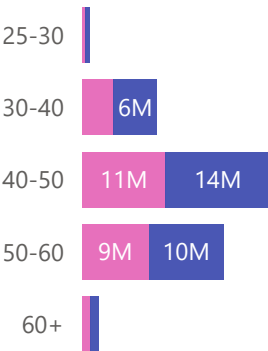
Customer SS

3.2

Revenue by Week



Revenue by Age Group



M

31M

F

26M

week\_start\_date

All

Gold

Silver

Blue

Platin...

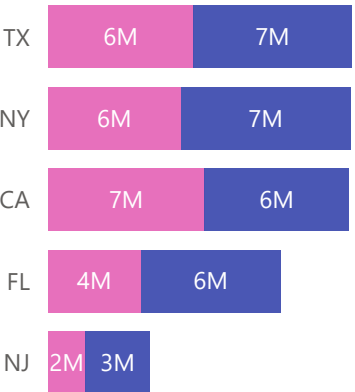
Swipe

Online

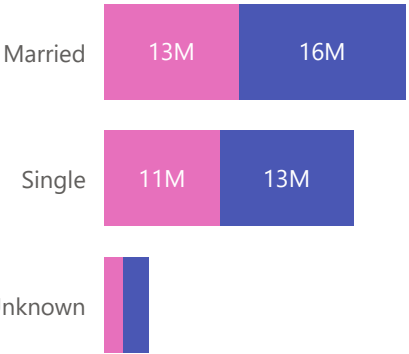
Chip

customer_job	Sum of Revenue	Sum of interest_earned	Sum of income
Businessman	17697472	2584604	190350431
White-collar	10283124	1464691	105618475
Selfemployed	8542826	1141510	77659931
Govt	8335534	1182231	90834727
Blue-collar	7040606	967751	73516911
Retirees	4617448	641692	49619308
Total	56517011	7982480	587599783

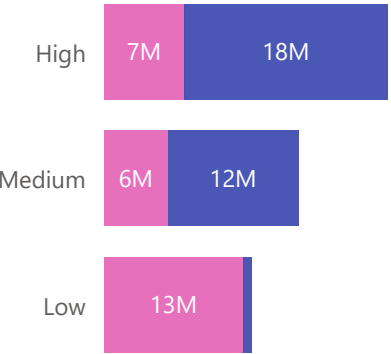
Top 5 States



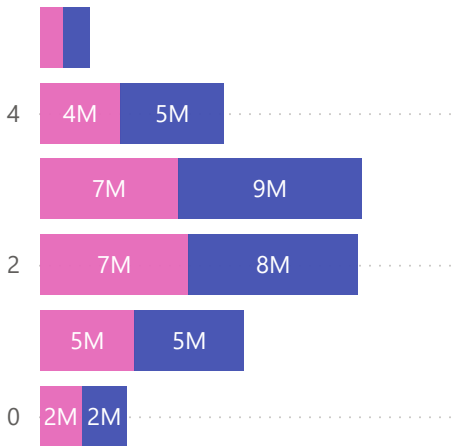
Revenue by Marital Status



Revenue by Income Group



Revenue by Dependent



Revenue by Education

