

# Tuberculosis-Xray Dashboard

Sum of Weight\_Loss by Patient\_ID

4.84

Sum of Fatigue by Patient\_ID

4

Sum of Breathlessness by Patient\_ID

4

Sum of Cough\_Severity by Patient\_ID

9

## HealthCare Data

Patient\_ID

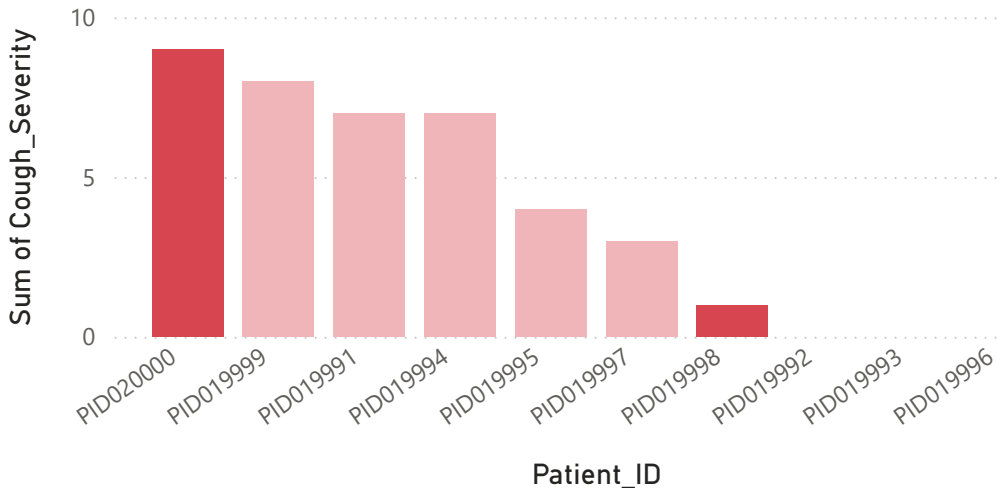
All

Age

All

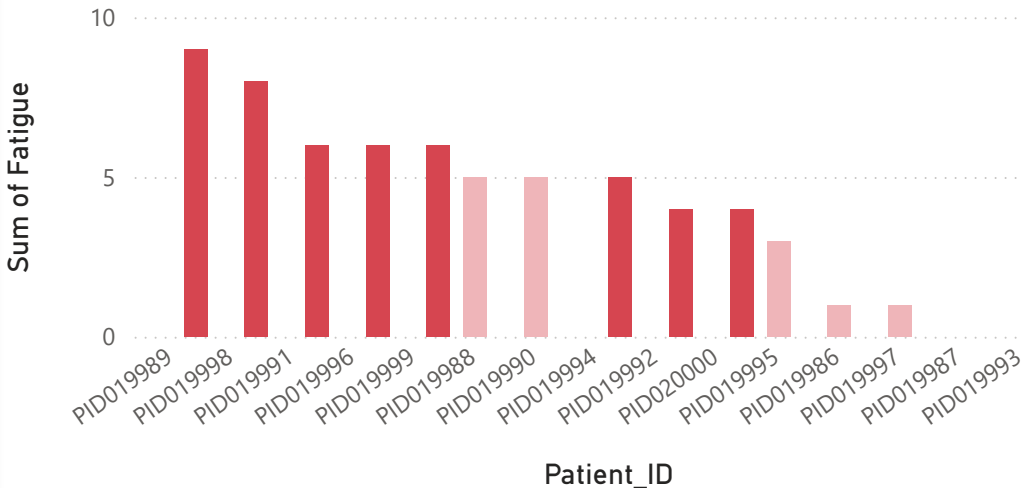
Sum of Cough\_Severity by Patient\_ID and Gender

Gender ● Female ● Male

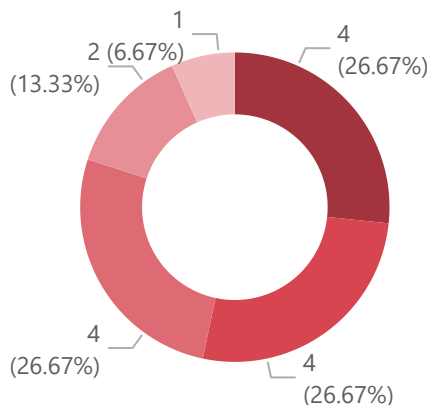


Sum of Fatigue by Patient\_ID and Smoking\_History

Smoking\_History ● Current ● Never



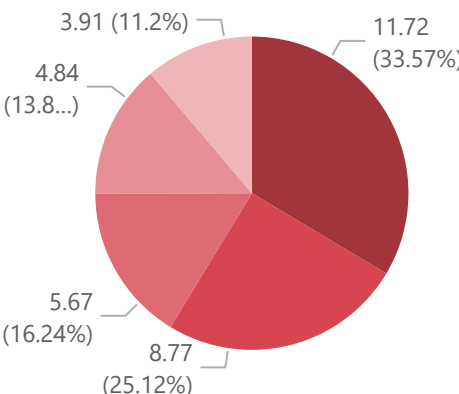
Sum of Breathlessness by Patient\_ID



Patient\_ID

- PID019996
- PID019999
- PID020000
- PID019998
- PID019997

Sum of Weight\_Loss by Patient\_ID



Patient\_ID

- PID019996
- PID019999
- PID019997
- PID020000
- PID019998

Patient_ID	Chest_Pain	Class	Fever	Night_Sweats
PID019991	No	Normal	High	Yes
PID019993	Yes	Normal	Moderate	Yes
PID019996	No	Normal	Moderate	Yes
PID019998	No	Normal	High	Yes
PID019999	No	Normal	Moderate	Yes
PID020000	No	Normal	High	No
PID019992	No	Tuberculosis	High	No
PID019994	Yes	Tuberculosis	Mild	No
PID019995	No	Tuberculosis	High	Yes
PID019997	No	Tuberculosis	Moderate	Yes