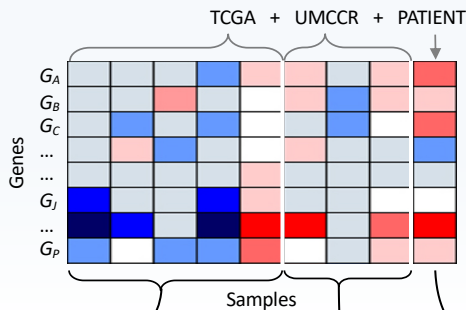


A

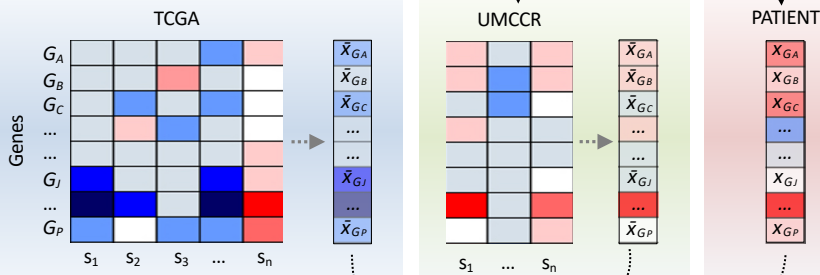
## DATA EXTRACTION

For each group



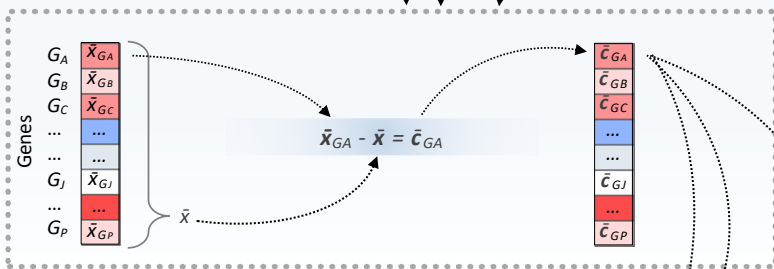
B

## SUMMARISATION

Per-gene mean ( $\bar{x}$ ) in each group

C

## CENTERING

Per-gene  $\bar{c}$  in each group

D

## PRESENTATION

Per-group  $\bar{c}$  for gene of interest