



No. of Policies

7299

Premium Amount

39.10bn

Annual Premium

2.16bn

Premium Paid

10.69bn

Premium Payable

28.41bn

Underwriting  
Expenses

38.66M

Policy\_Type\_Code

All

Policy\_Name

All

Sales\_Agent

All

Start Year

All

State

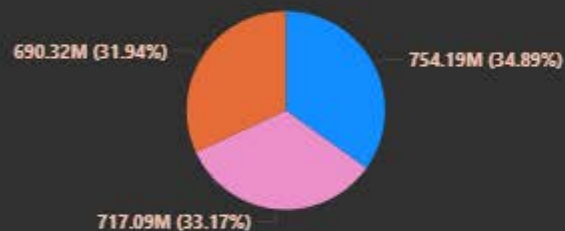
All

Value\_Parameter

Total Annual Premium

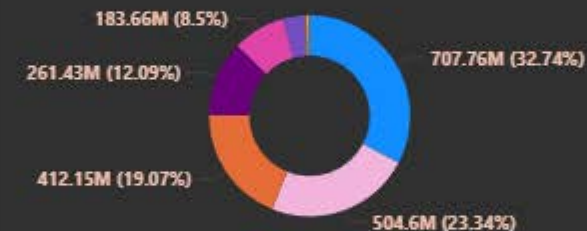
## Total Annual Premium by Policy\_Type

Policy\_Type ● Endowment Policy ● Universal ● Whole



## Total Annual Premium by Policy\_Name

Policy\_Name ● ULIP Gro... ● Jeevan Sur... ● Life Growt... ● Smart Ter...



## Total Annual Premium by Sales\_Agent

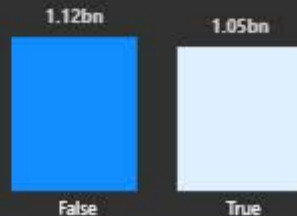


## Total Annual Premium by State



## Total Annual Premium by Smoker\_Status

Total Annual Premium 1.05bn 1.12bn



## Total Annual Premium by Year





No. of Policies

7299

Premium Amount

39.10bn

Annual Premium

2.16bn

Premium Paid

10.69bn

Premium Payable

28.41bn

Underwriting  
Expenses

38.66M

Policy\_Type\_Code

All

Policy\_Name

All

Sales\_Agent

All

Start Year

All

State

All

Value\_Parameter

Total Premium Amount

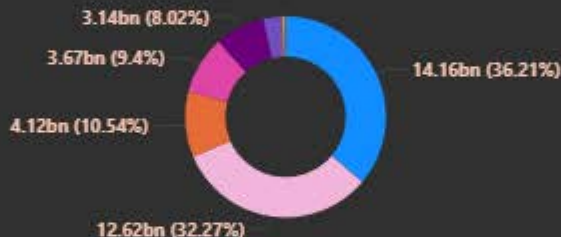
## Total\_Premium\_Amount by Policy\_Type

Policy\_Type ● Whole ● Universal ● Endowment Policy



## Total\_Premium\_Amount by Policy\_Name

Policy\_Name ● ULIP Gro... ● Jeevan Sur... ● Life Growt... ● Income P...



## Total\_Premium\_Amount by Sales\_Agent




## Total\_Premium\_Amount by State



## Total\_Premium\_Amount by Smoker\_Status

Total Annual Premium, 1.05bn 1.12bn



## Total\_Premium\_Amount by Year





No. of Policies

7299

Premium Amount

39.10bn

Annual Premium

2.16bn

Premium Paid

10.69bn

Premium Payable

28.41bn

Underwriting  
Expenses

38.66M

Policy\_Type\_Code

All

Policy\_Name

All

Sales\_Agent

All

Start Year

All

State

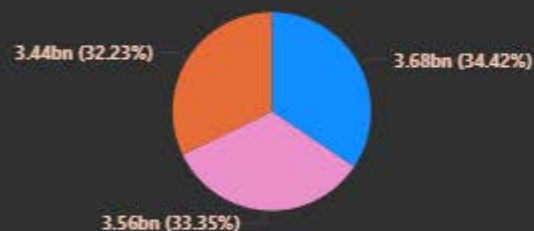
All

Value\_Parameter

Total Premium Paid

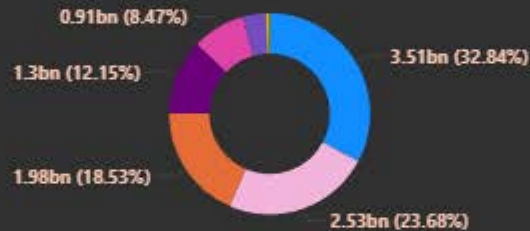
Total Premium Paid by Policy\_Type

Policy\_Type ● Endowment Policy ● Universal ● Whole

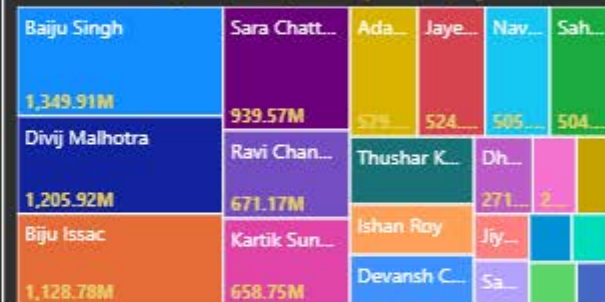


Total Premium Paid by Policy\_Name

Policy\_Name ● ULIP Gro... ● Jeevan Sur... ● Life Growt... ● Smart Ter...



Total Premium Paid by Sales\_Agent




Total Premium Paid by State

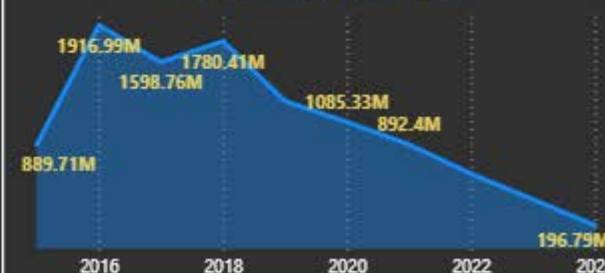


Total Premium Paid by Smoker\_Status

Total Annual Premium: 1.05bn (False) 1.12bn (True)



Total Premium Paid by Year







No. of Policies

7299

Premium Amount

39.10bn

Annual Premium

2.16bn

Premium Paid

10.69bn

Premium Payable

28.41bn

Underwriting  
Expenses

38.66M

Policy\_Type\_Code

All

Policy\_Name

All

Sales\_Agent

All

Start Year

All

State

All

Value\_Parameter

Total Premium Payable

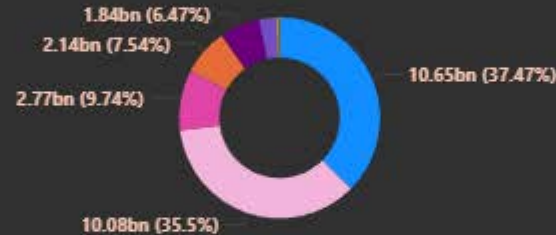
## Total Premium Payable by Policy\_Type

Policy\_Type ● Whole ● Universal ● Endowment Policy



## Total Premium Payable by Policy\_Name

Policy\_Name ● ULIP Gro... ● Jeevan Sur... ● Income P... ● Life Growt...



## Total Premium Payable by Sales\_Agent




## Total Premium Payable by State



## Total Premium Payable by Smoker\_Status

Total Annual Premium: 1.05bn



## Total Premium Payable by Year





No. of Policies

7299

Premium Amount

39.10bn

Annual Premium

2.16bn

Premium Paid

10.69bn

Premium Payable

28.41bn

Underwriting  
Expenses

38.66M

Policy\_Type\_Code

All

Policy\_Name

All

Sales\_Agent

All

Start Year

All

State

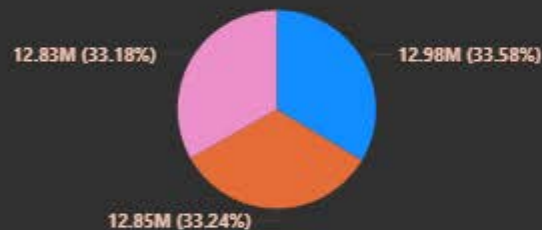
All

Value\_Parameter

Underwriting\_expenses

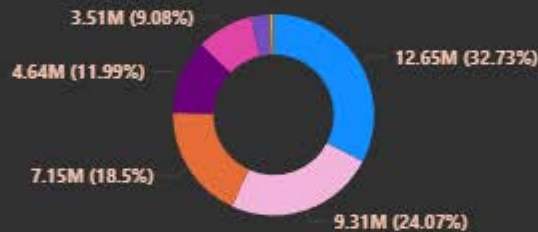
## Underwriting\_expenses by Policy\_Type

Policy\_Type ● Endowment Policy ● Whole ● Universal

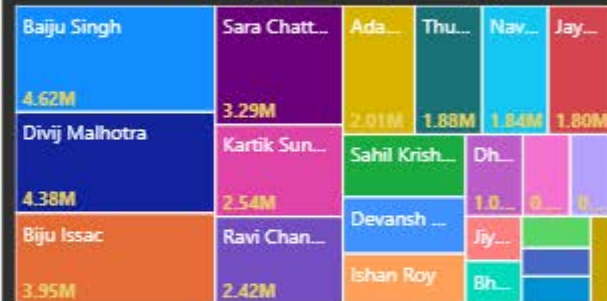


## Underwriting\_expenses by Policy\_Name


Policy\_Name ● ULIP Gro... ● Jeevan Sur... ● Life Growt... ● Smart Ter...



## Underwriting\_expenses by Sales\_Agent



## Underwriting\_expenses by State

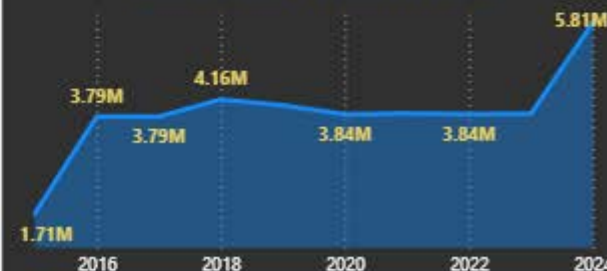


## Underwriting\_expenses by Smoker\_Status

Total\_Annual\_Premium 1.05bn 1.12bn



## Underwriting\_expenses by Year





No. of Policies

7299

Premium Amount

39.10bn

Annual Premium

2.16bn

Premium Paid

10.69bn

Premium Payable

28.41bn

Underwriting  
Expenses

38.66M

Policy\_Type\_Code

All

Policy\_Name

All

Sales\_Agent

All

Start Year

All

State

All

Smoker\_Status

All

Premium\_Amount, Maturity\_Amount and Average Annualized\_ROI







No. of Policies

5959

Premium Amount

34.98bn

Annual Premium

1.75bn

Premium Paid

8.71bn

Premium Payable

26.27bn

Underwriting  
Expenses

31.51M

Policy\_Type\_Code

All

Policy\_Name

All

Sales\_Agent

All

Start Year

All

State

All

Tenure\_Years

11

25

Premium\_Amount, Maturity\_Amount and Average Annualized\_ROI





No. of Policies

1053

Premium Amount

3.34bn

Annual Premium

313.51M

Premium Paid

2.35bn

Premium Payable

988.65M

Underwriting  
Expenses

5.64M

Policy\_Type\_Code

All

Policy\_Name

All

Sales\_Agent

All

Start Year

All

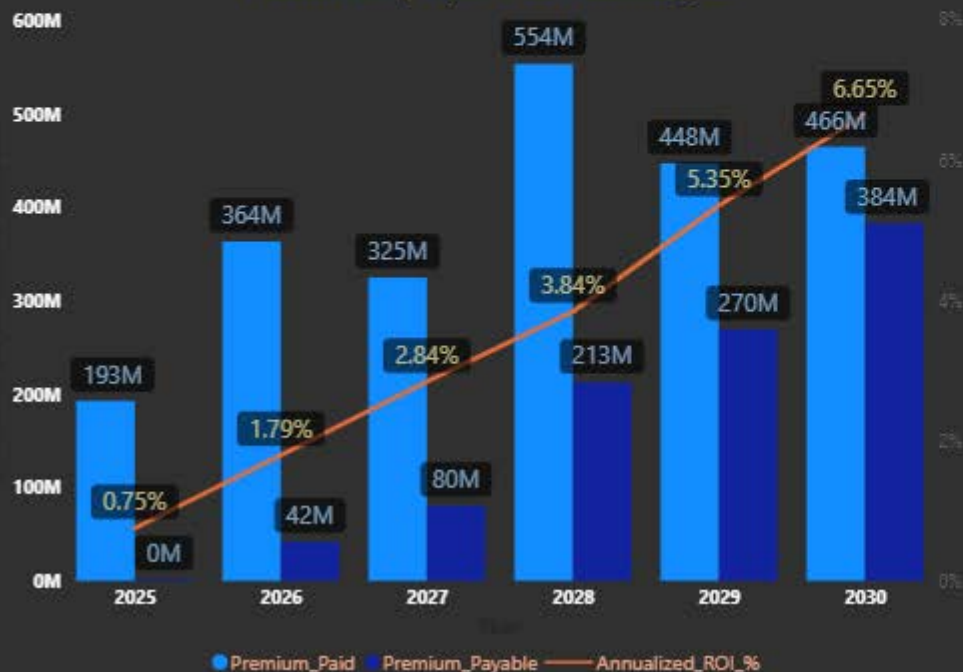
State

All

Payment Bucket

Payable in 5 Years

Premium Paid, Payable and Annualized\_ROI



Premium Paid Payable and Maturity Amount



Premium Paid and Payable

