



PIZZA SALES REPORT

JAN/15-DEC/15

Pizza Category

All

1/1/2015

12/31/2015



HOME



BEST/WORST SELLERS

BUSIEST DAYS AND TIMES

DAYS

Orders are **highest** on weekends,
Friday/Saturday evenings.

MONTHLY

There are **maximum** orders from
month of **July** and **January**.

SALES PERFORMANCE

CATEGORY

Classic Category contributes to
maximum sales & total orders.

SIZE

Large size contributes to **maximum**
sales.



817.86K

Total Revenue



21350

Total_Orders



49574

Total_Pizza_Sold



38.31

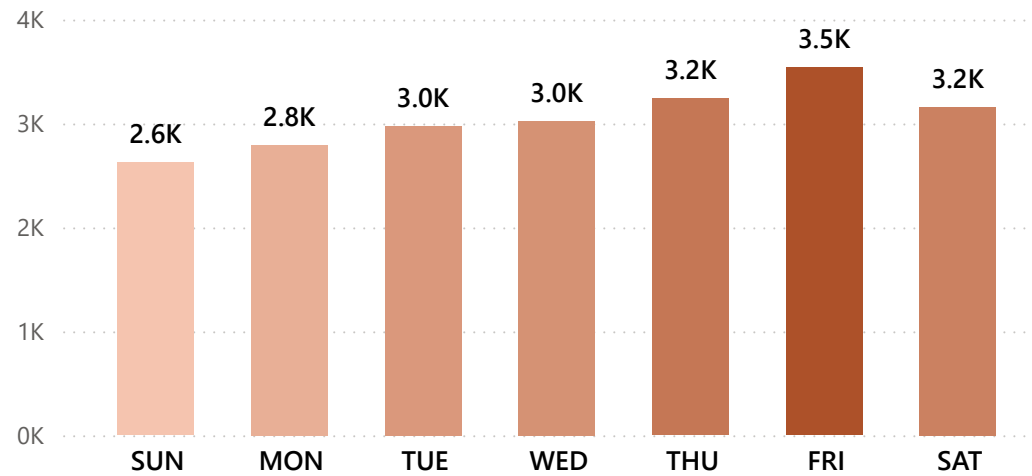
Avg_order_value



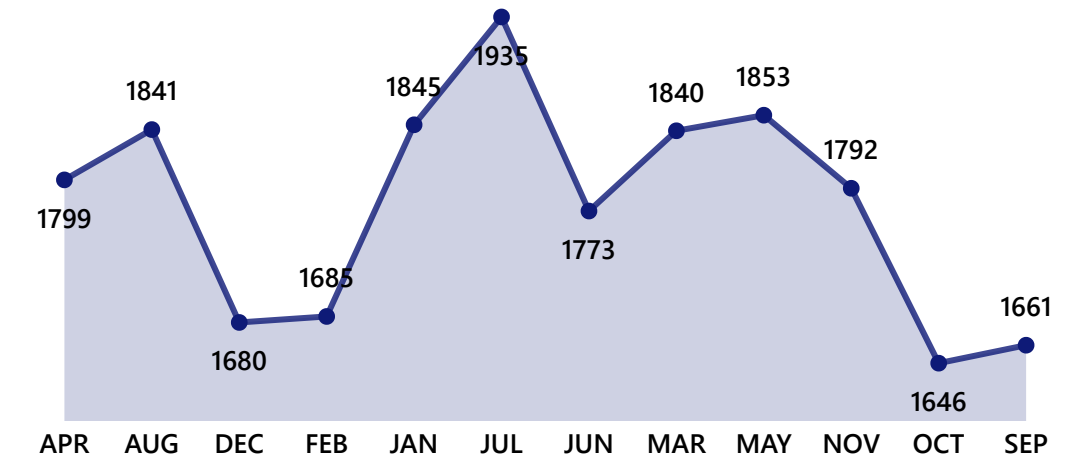
2.32

Avg_pizza_per_...

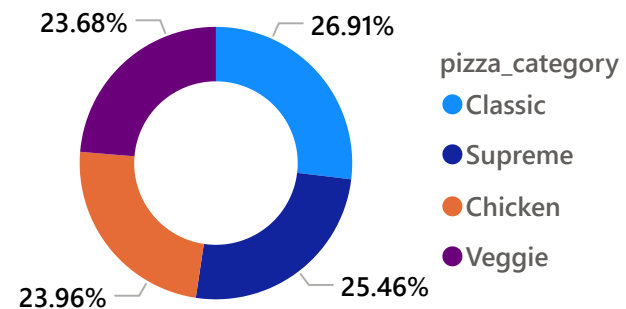
Daily Trend for Total order



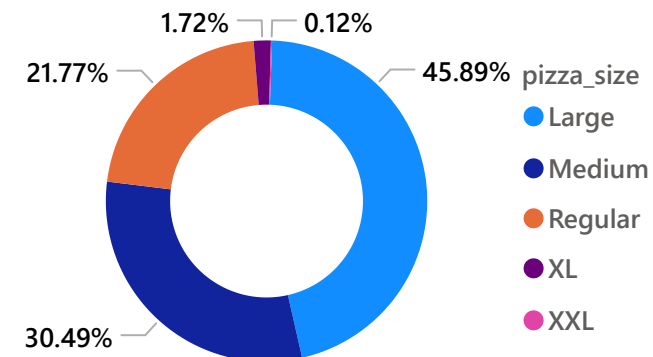
Monthly Trend for Total Orders



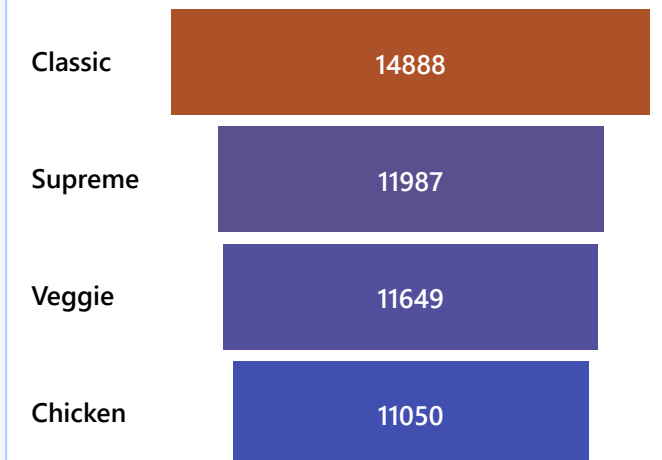
% of Sales by Pizza Category



% of Sales by Pizza Size



Total Pizza Sold by Pizza Category





PIZZA SALES REPORT

JAN/15-DEC/15

Pizza Category

All

1/1/2015



12/31/2015



HOME

BEST/WORST SELLERS



BEST SELLER

REVENUE

The Thai Chicken Pizza Contributes to maximum Revenue

QUANTITY

The Classic Deluxe Pizza Contributes to maximum Total Quantities

TOTALORDERS

The Classic Deluxe Pizza Contributes to maximum Total Orders

WORST SELLER

CATEGORY

Classic Category contributes to maximum sales & total orders.

SIZE

Large size pizza contributes to maximum sales



817.86K

Total Revenue



21350

Total Orders



49574

Total Pizza Sold



38.31

Avg_order_value



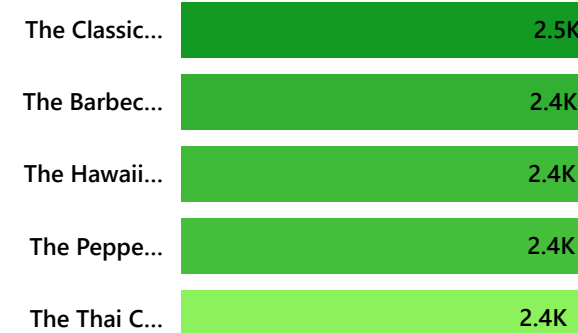
2.32

Avg_pizza_per_o...


Top 5 Pizzas by Revenue



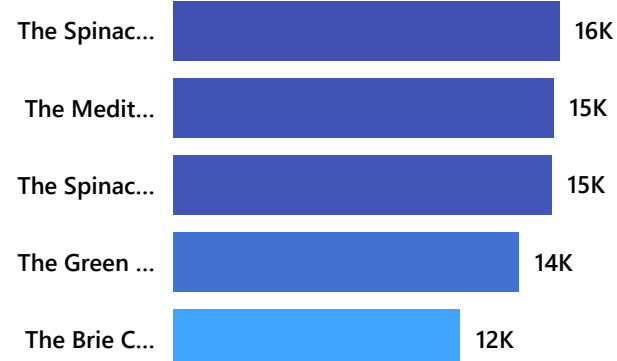
Top 5 Pizzas by Quantity



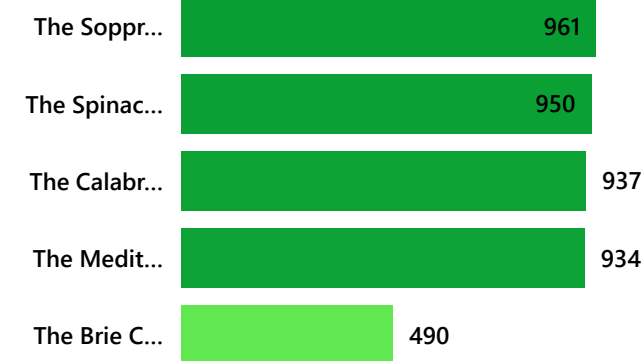
Top 5 Pizzas by Orders



Bottom 5 Pizzas by Revenue



Bottom 5 Pizzas by Quantity



Bottom 5 Pizzas by Orders

