

Welcome to Weather Wise!

predict, prepare, prevail.

Have a Good Day!

Startup Campus

Select date range



Temperature

14°C

MAX | 46.0 °C

MIN | -4.2 °C

Weather Summary



Combined
Wind Direction

1.38 °



Air Quality

46.6 µg/m³



Wind Speed

50.2 m/s



Dew Point

0.36 °C



Rainfall
Intensity

4.17 mm/h



Pressure

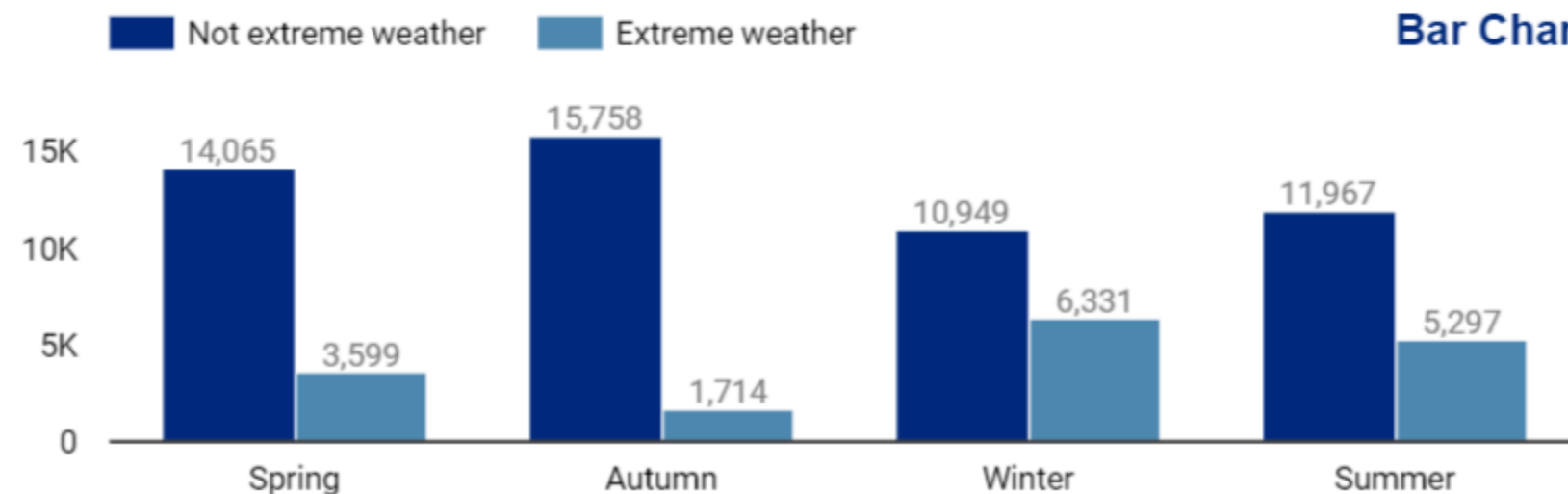
3.27 kPa

Daily Temperature

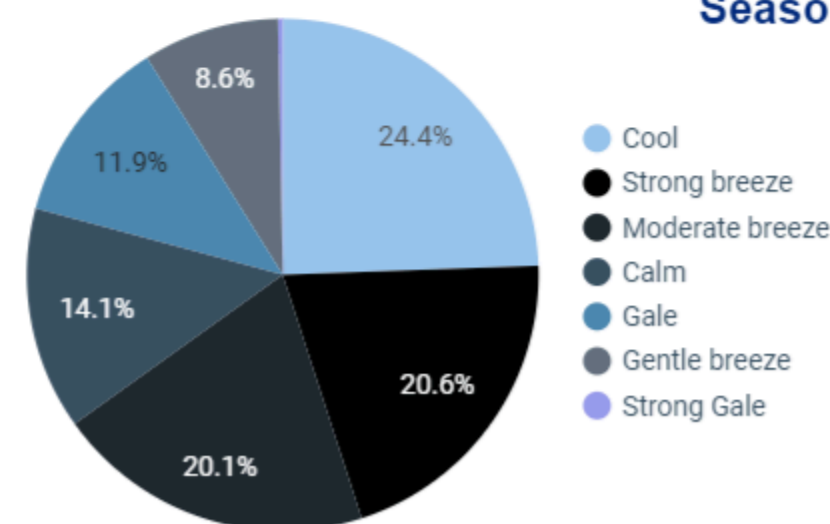
Temperature (°C)



Bar Chart



Seasons



Prediction from Weather Wise!

predict, prepare, prevail.

Temperature Prediction
18.41

Average of Combined Wind Direction
3.57

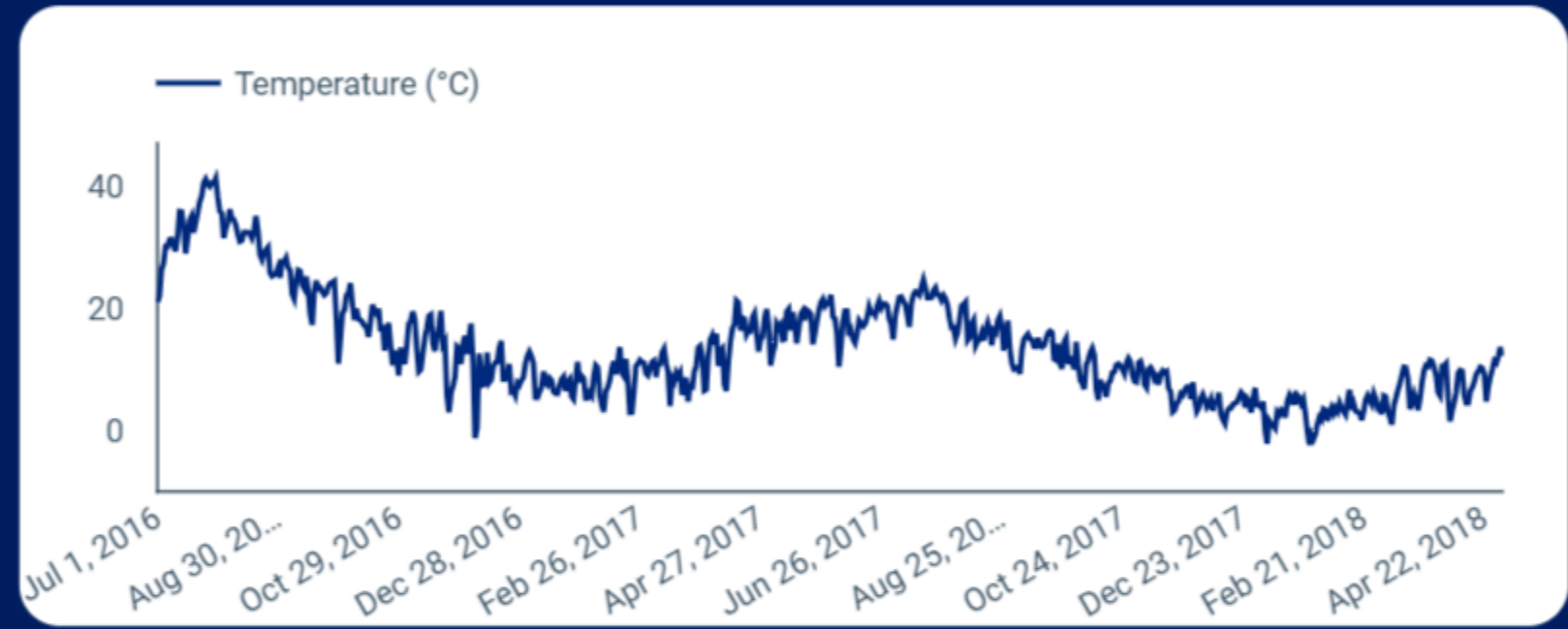
Average of Rainfall Intensity (mm/h)
3.68

Max of Pm2.5 ($\mu\text{g}/\text{m}^3$)
13.79

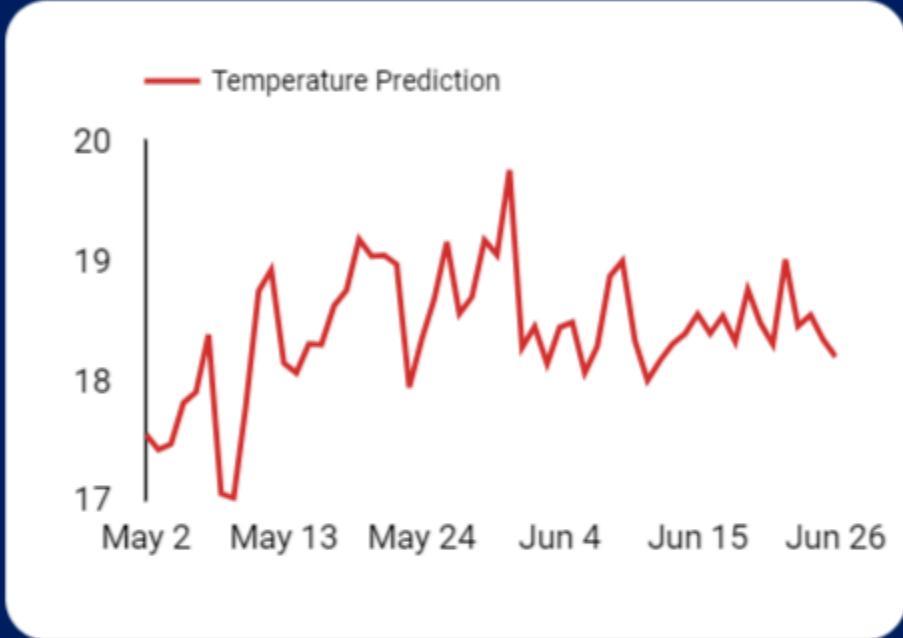
Select date range

Method

Historical Temperature Data



Prediction Temperature Data (2018)

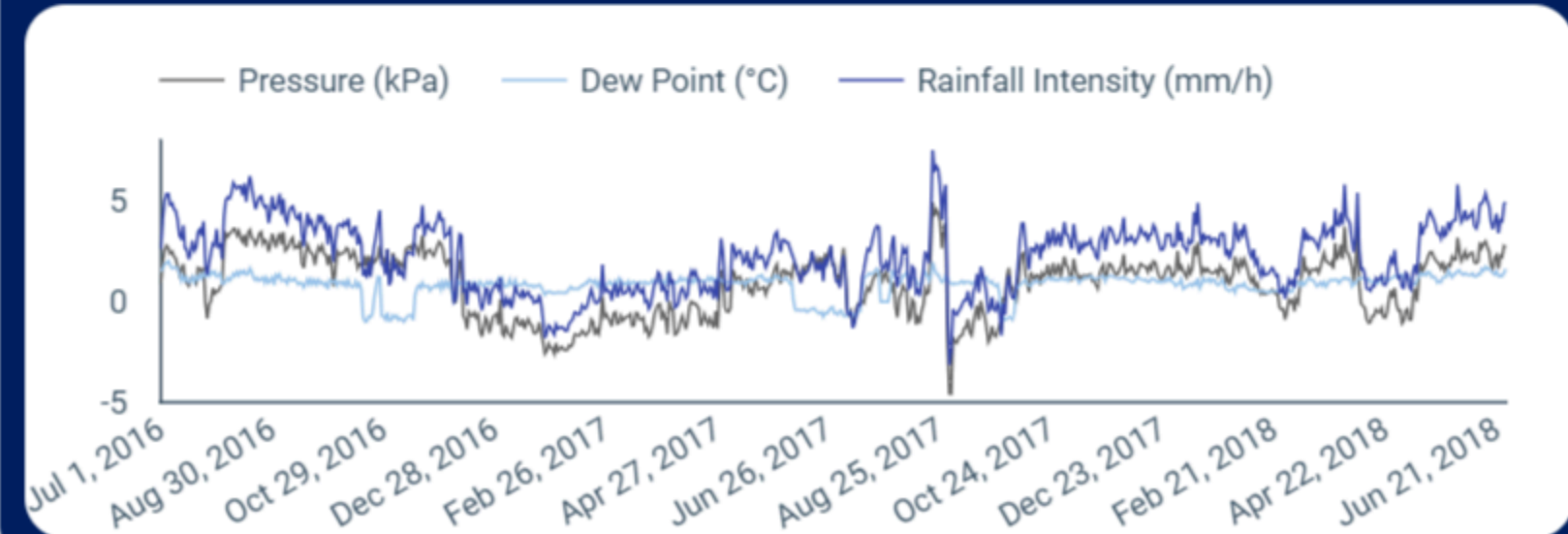


Prediction of Wind Speed Category


	Date	Hour	Wind Speed Category
1.	May 2, 2018	12AM	Gale
2.	May 2, 2018	12AM	Strong breeze
3.	May 2, 2018	1AM	Gale
4.	May 2, 2018	1AM	Strong breeze
5.	May 2, 2018	2AM	Strong breeze
6.	May 2, 2018	3AM	Strong breeze
7.	May 2, 2018	4AM	Strong breeze
8.	May 2, 2018	5AM	Strong breeze
9.	May 2, 2018	5AM	Gale
10.	May 2, 2018	6AM	Gale
11.	May 2, 2018	6AM	Strong breeze
12.	May 2, 2018	7AM	Strong breeze
13.	May 2, 2018	7AM	Cool
14.	May 2, 2018	8AM	Cool
15.	May 2, 2018	8AM	Moderate breeze

1 - 100 / 2032

Historical + Prediction Data



Temperature
46.01



Temperature
-4.22

Prediction of Seasons

