

Cucumber Report

Sep 16, 2025, 8:31:34 PM

Start : Sep 16, 8:18:02.315 PM

End : Sep 16, 8:31:32.579 PM

Duration : 13 m 30.264 s

Features

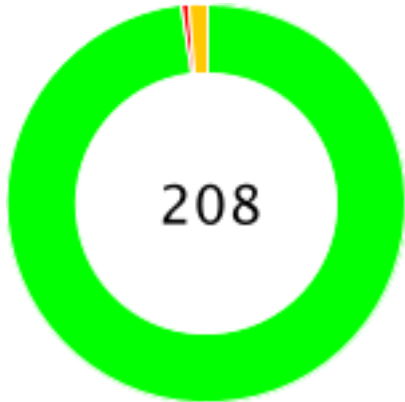
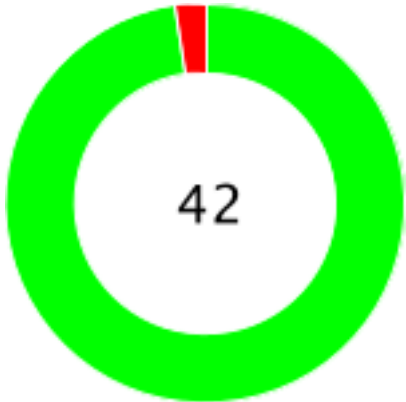
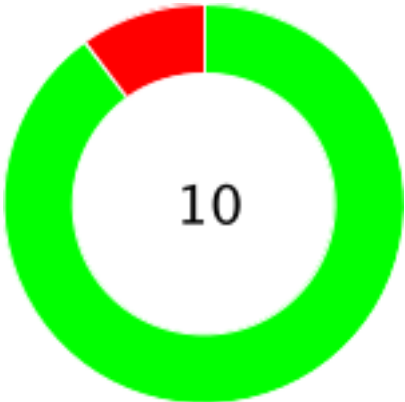
Scenarios

Steps

PASSED - 9
FAILED - 1
SKIPPED - 0

PASSED - 41
FAILED - 1
SKIPPED - 0

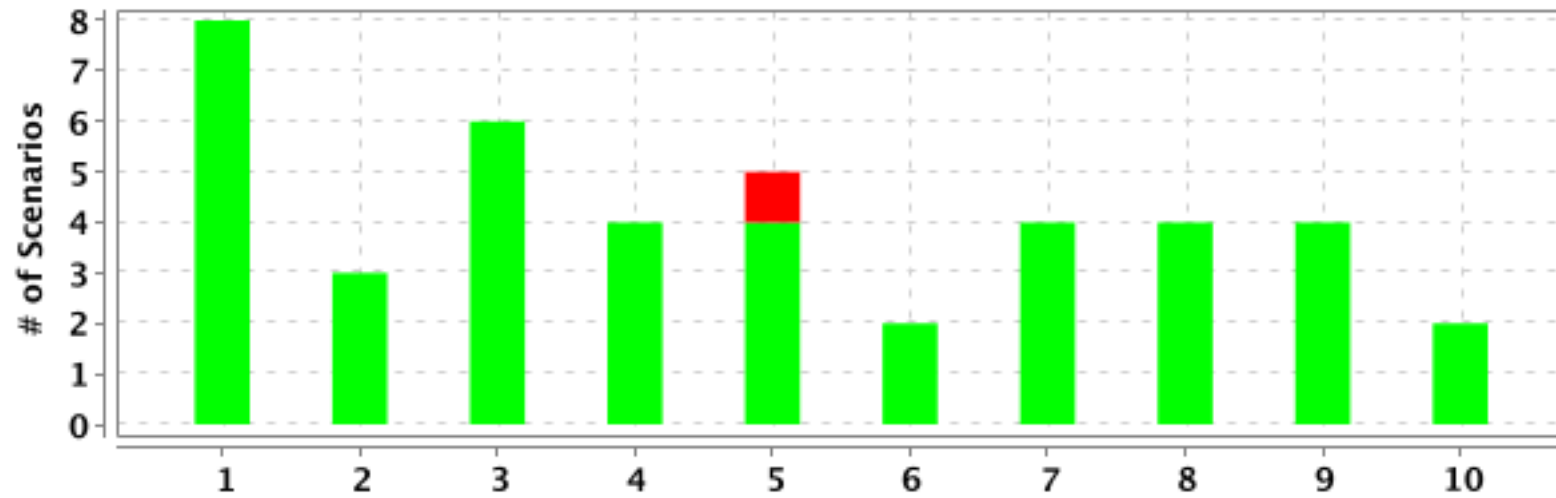
PASSED - 204
FAILED - 1
SKIPPED - 3



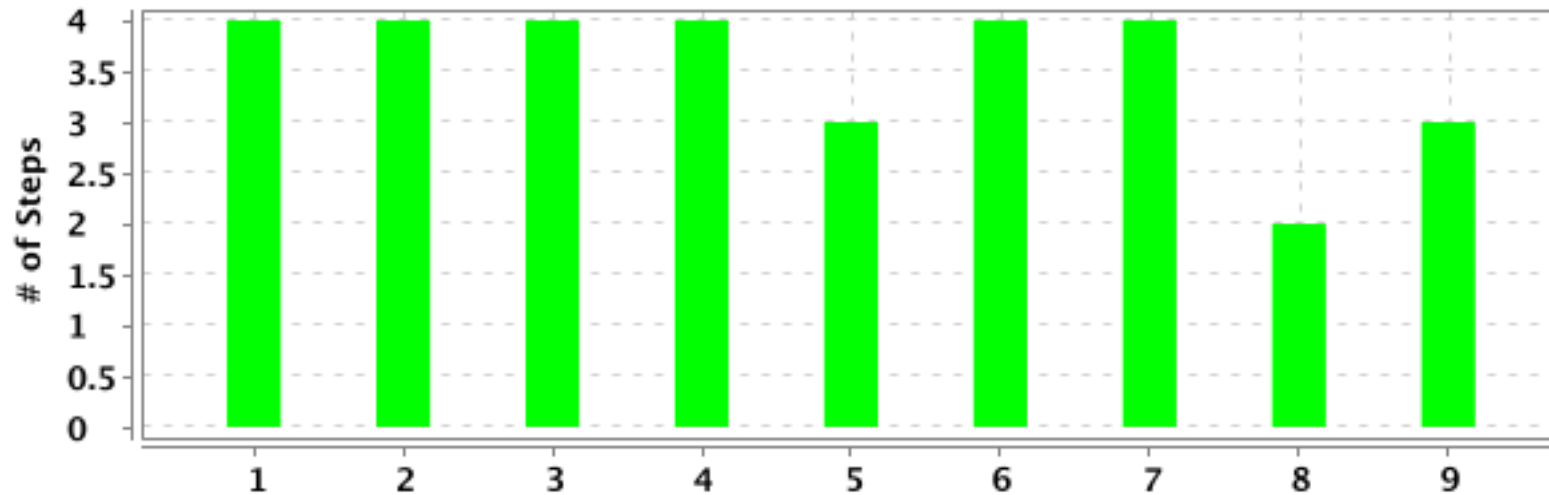
Feature		Scenario				Step			
Name	Duration	T	P	F	S	T	P	F	S
<u>As a user, I should be able to log in.</u>	1 m 1.562 s	8	8	0	0	29	29	0	0
<u>Dashboard Functions</u>	41.573 s	3	3	0	0	10	10	0	0
<u>Upload Edit Delete File Functionality</u>	3 m 49.957 s	6	6	0	0	36	36	0	0
<u>Contacts Module</u>	1 m 2.915 s	4	4	0	0	22	22	0	0
<u>Calendar Module</u>	1 m 32.165 s	5	4	1	0	29	25	1	3
<u>As a user, I should be able to create a new conversation, add participant under the Talk module</u>	34.012 s	2	2	0	0	12	12	0	0
<u>Deleted Files Tab Functionality</u>	1 m 31.117 s	4	4	0	0	24	24	0	0
<u>Search Functionalities Dashboard Icons</u>	1 m 46.078 s	4	4	0	0	17	17	0	0
<u>Profile Settings Functionality</u>	1 m 2.713 s	4	4	0	0	19	19	0	0
<u>Log out Function</u>	28.009 s	2	2	0	0	10	10	0	0

#	Feature Name	Scenario Name
1	<u>Calendar Module</u>	<u>Delete new event</u>

TAG	Scenario				Feature			
Name	T	P	F	S	T	P	F	S
@wip	42	41	1	0	10	9	1	0
@smoke	2	2	0	0	2	2	0	0
@NegativeLogin	1	1	0	0	1	1	0	0



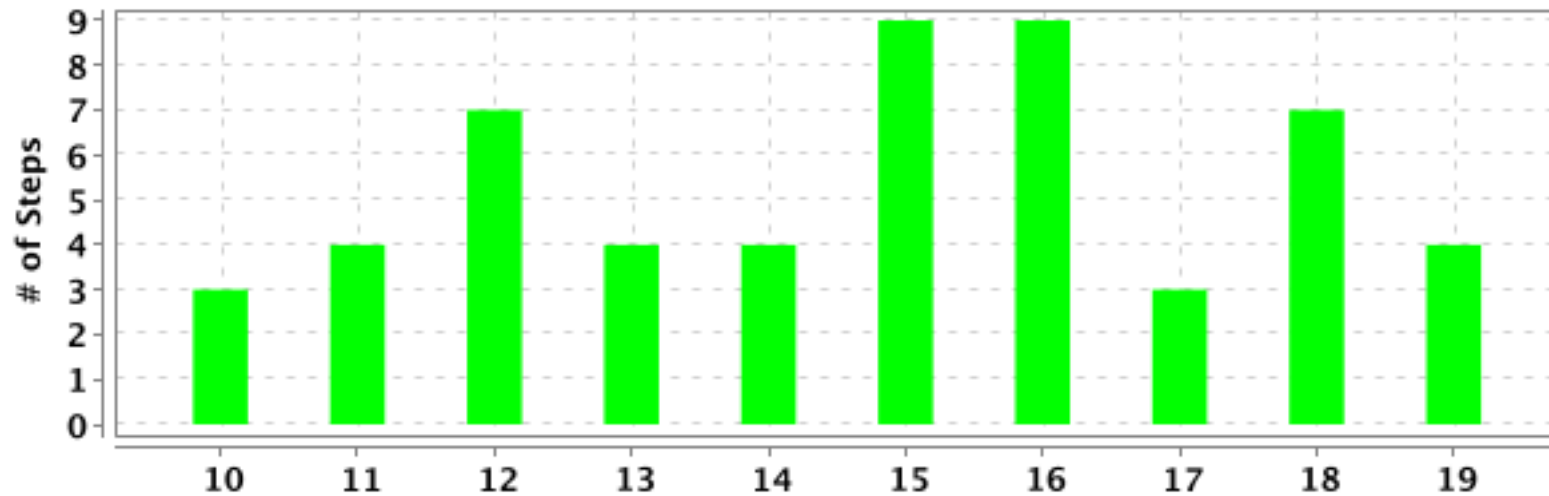
#	Feature Name	T	P	F	S	Duration
1	<u>As a user, I should be able to log in.</u>	8	8	0	0	1 m 1.562 s
2	<u>Dashboard Functions</u>	3	3	0	0	41.573 s
3	<u>Upload Edit Delete File Functionality</u>	6	6	0	0	3 m 49.957 s
4	<u>Contacts Module</u>	4	4	0	0	1 m 2.915 s
5	<u>Calendar Module</u>	5	4	1	0	1 m 32.165 s
6	<u>As a user, I should be able to create a new conversation, add participant under the Talk module</u>	2	2	0	0	34.012 s
7	<u>Deleted Files Tab Functionality</u>	4	4	0	0	1 m 31.117 s
8	<u>Search Functionalities Dashboard Icons</u>	4	4	0	0	1 m 46.078 s
9	<u>Profile Settings Functionality</u>	4	4	0	0	1 m 2.713 s
10	<u>Log out Function</u>	2	2	0	0	28.009 s



#	Feature Name	Scenario Name	T	P	F	S	Duration
1	<u>As a user, I should be able to log in.</u>	<u>User can login with valid credentials (either clicking on the "Login button" or hitting the</u>	4	4	0	0	17.609 s
2		<u>User cannot login with any invalid credentials "Wrong username or password." should be displayed</u>	4	4	0	0	7.308 s
3		<u>User cannot login with any invalid credentials "Wrong username or password." should be displayed</u>	4	4	0	0	6.843 s
4		<u>2-User cannot login with any invalid credentials "Please fill out this field" message should be</u>	4	4	0	0	6.828 s
5		<u>User can see the password in a form of dots by default</u>	3	3	0	0	4.870 s
6		<u>User can see the password explicitly if needed</u>	4	4	0	0	6.538 s
7		<u>User can see the "Forgot password?" link on the login page and can see the "Reset Password" button on the next page *</u>	4	4	0	0	5.762 s

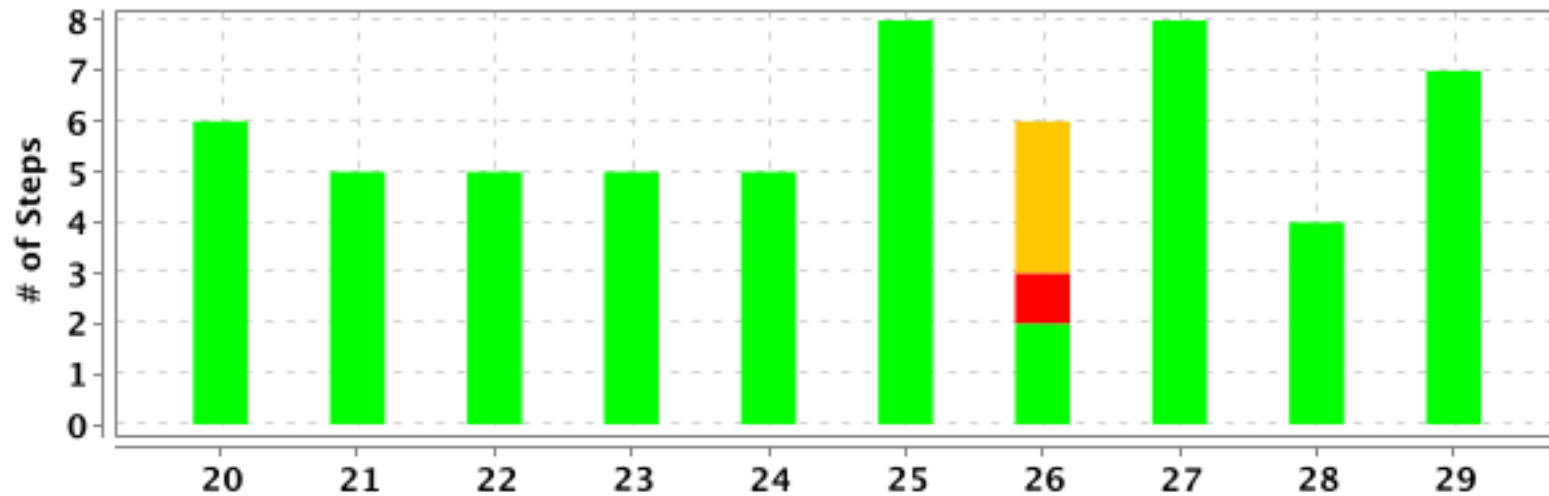
* The feature name and/or scenario name has been cropped to fit in the available space.

#	Feature Name	Scenario Name	T	P	F	S	Duration
8		<u>: User can see valid placeholders on Username and Password fields</u>	2	2	0	0	5.717 s
9	<u>Dashboard Functions</u>	<u>After Login user can see all modules and Username</u>	3	3	0	0	14.615 s



#	Feature Name	Scenario Name	T	P	F	S	Duration
10	<u>Dashboard Functions</u>	<u>User can click on Customize button and select any of the Widgets</u>	3	3	0	0	11.308 s
11		<u>User can click on Set Status button and select any of the Status options</u>	4	4	0	0	15.631 s
12	<u>Upload Edit Delete File Functionality</u>	<u>User can upload a file</u>	7	7	0	0	54.966 s
13		<u>User can create a new folder</u>	4	4	0	0	19.121 s
14		<u>User can create a new folder</u>	4	4	0	0	19.049 s
15		<u>User can move any item to any folder</u>	9	9	0	0	43.644 s
16		<u>User can copy any item to any folder</u>	9	9	0	0	53.373 s
17		<u>User can see the total number of files and folders under the files list table</u>	3	3	0	0	39.756 s
18	<u>Contacts Module</u>	<u>User can create a new contact</u>	7	7	0	0	16.088 s

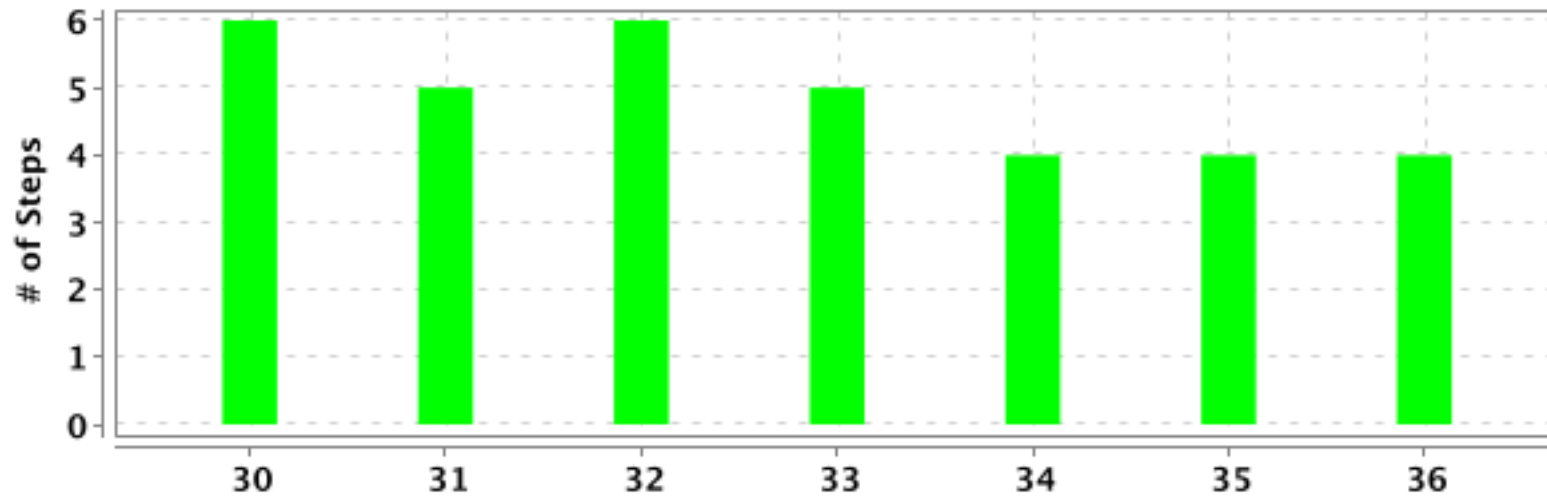
#	Feature Name	Scenario Name	T	P	F	S	Duration
19		<u>User can see all the contacts as a list inside the middle column and total number</u>	4	4	0	0	15.919 s



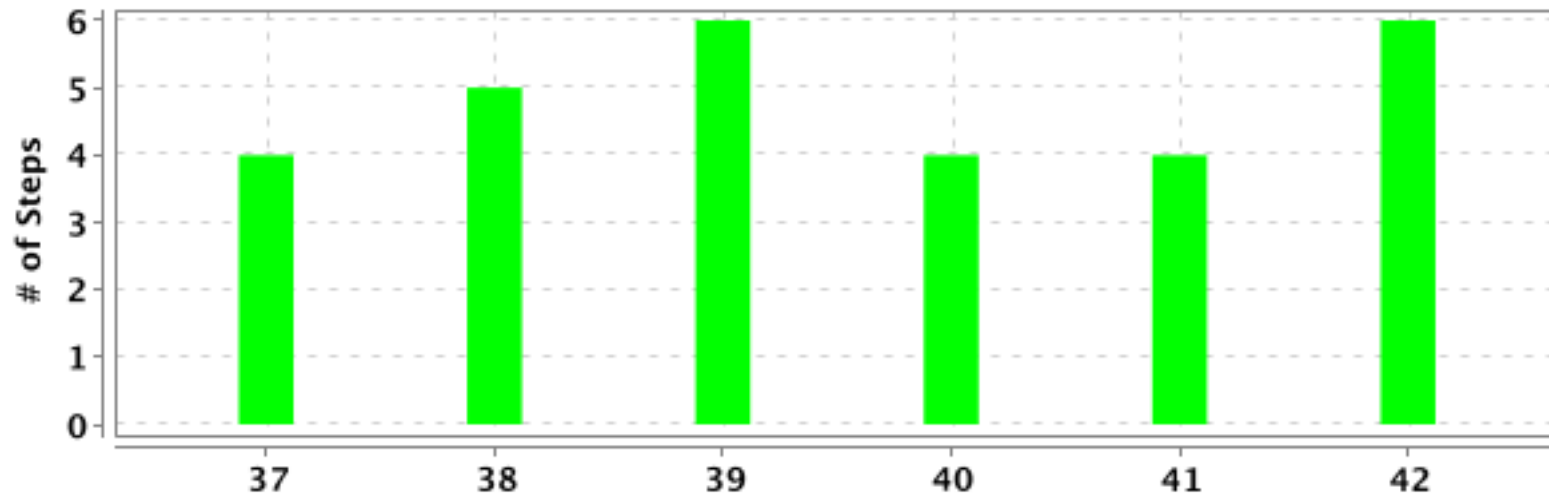
#	Feature Name	Scenario Name	T	P	F	S	Duration
20	<u>Contacts Module</u>	<u>User can change the profile picture of any contact by using "Choose from files" option</u>	6	6	0	0	15.408 s
21		<u>User can delete any selected contact</u>	5	5	0	0	15.465 s
22	<u>Calendar Module</u>	<u>Daily calendar view</u>	5	5	0	0	14.685 s
23		<u>Weekly calendar view</u>	5	5	0	0	15.918 s
24		<u>Monthly calendar view</u>	5	5	0	0	15.317 s
25		<u>Create new event</u>	8	8	0	0	15.957 s
26		<u>Delete new event</u>	6	2	1	3	30.236 s
27	<u>As a user, I should be able to create a new conversation, add participant *</u>	<u>User can create a new conversation by adding any selected participant</u>	8	8	0	0	15.916 s
28		<u>User can delete a conversation</u>	4	4	0	0	18.086 s

* The feature name and/or scenario name has been cropped to fit in the available space.

#	Feature Name	Scenario Name	T	P	F	S	Duration
29	<u>Deleted Files Tab Functionality</u>	<u>User can order the all deleted files by newest to oldest or visa versa</u>	7	7	0	0	24.754 s





#	Feature Name	Scenario Name	T	P	F	S	Duration
30	<u>Deleted Files Tab Functionality</u>	<u>User can order alphabetically all the deleted files based on their names</u>	6	6	0	0	21.002 s
31		<u>User can delete any deleted file permanently by using the three dots icon in the file's line</u>	5	5	0	0	24.371 s
32		<u>User can restore any deleted file and see it again under the All Files tab</u>	6	6	0	0	20.965 s
33	<u>Search Functionalities Dashboard Icons</u>	<u>User can search file typing its name through the magnifying glass icon and</u>	5	5	0	0	29.426 s
34		<u>User can search contacts by clicking on the contacts icon and typing its name</u>	4	4	0	0	16.309 s
35		<u>User can see only the images files with the extension of .jpeg/.jpg under the Photos module</u>	4	4	0	0	37.328 s
36		<u>User can navigate to files page as home page whenever clicking the seamlessly icon on Dashboard</u>	4	4	0	0	22.986 s

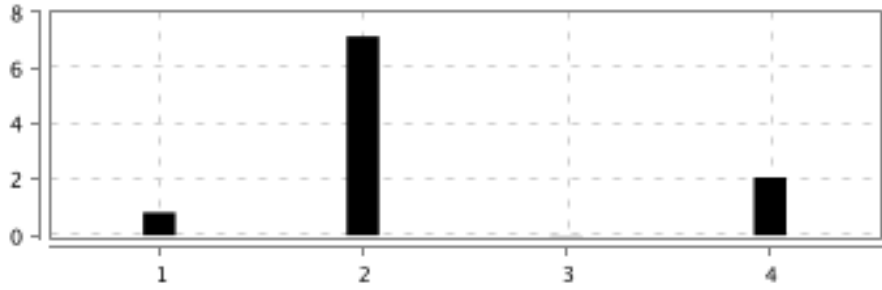



#	Feature Name	Scenario Name	T	P	F	S	Duration
37	<u>Profile Settings Functionality</u>	<u>User can see at least following titles inside personal info under Full name/Email/Phone Number</u>	4	4	0	0	14.405 s
38		<u>User can change "Full name" info under Profile Settings page</u>	5	5	0	0	14.721 s
39		<u>User can make "Phone number" info as private under Profile Settings page</u>	6	6	0	0	18.419 s
40		<u>User can see the current local time under the Local dropdown</u>	4	4	0	0	15.141 s
41	<u>Log out Function</u>	<u>User can log out and ends up in login page</u>	4	4	0	0	13.726 s
42		<u>User can not go to home page again by clicking step back button after successfully logged out.</u>	6	6	0	0	14.275 s

As a user, I should be able to log in.

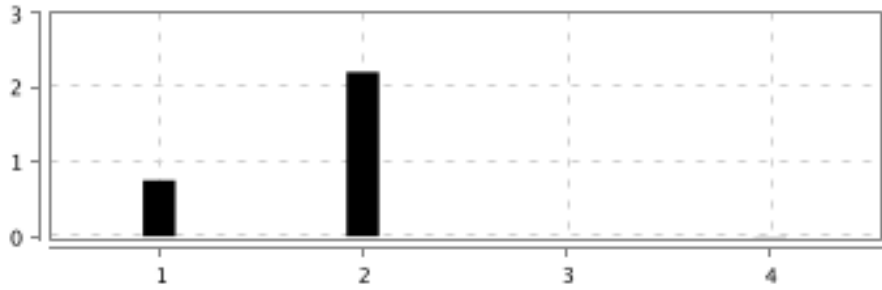

PASSED	DURATION - 1 m 1.562 s	Scenarios Total - 8 Pass - 8 Fail - 0 Skip - 0		Steps Total - 29 Pass - 29 Fail - 0 Skip - 0	
/ 8:18:02.315 PM // 8:19:03.877 PM /					

User can login with valid credentials (either clicking on the "Login button" or hitting the

PASSED	DURATION - 17.609 s		Steps Total - 4 Pass - 4 Fail - 0 Skip - 0	
/ 8:18:02.319 PM // 8:18:19.928 PM /				
As a user, I should be able to log in.				
@wip @smoke				

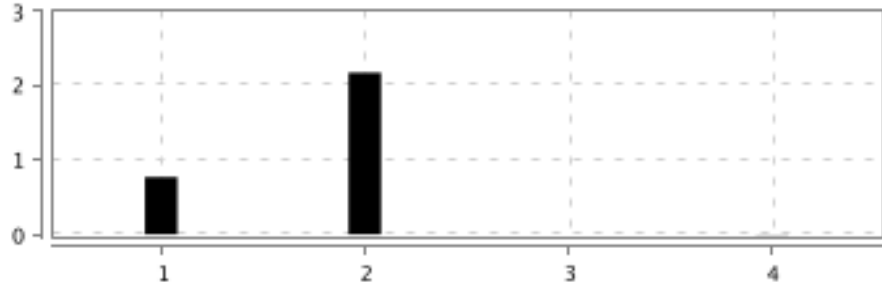

#	Step / Hook Details	Status	Duration
1	Given the user on the login page	PASSED	0.826 s
2	Given the user is logged in with "enterKey"	PASSED	7.137 s
3	Then the user should see the url contains "index.php/apps/dashboard/"	PASSED	0.012 s
4	And the user should see the username as "Employee61"	PASSED	2.078 s

User cannot login with any invalid credentials "Wrong username or password." should be displayed

PASSED	DURATION - 7.308 s		Steps Total - 4 Pass - 4 Fail - 0 Skip - 0	
/ 8:18:19.949 PM // 8:18:27.257 PM /				
As a user, I should be able to log in.				
@wip				

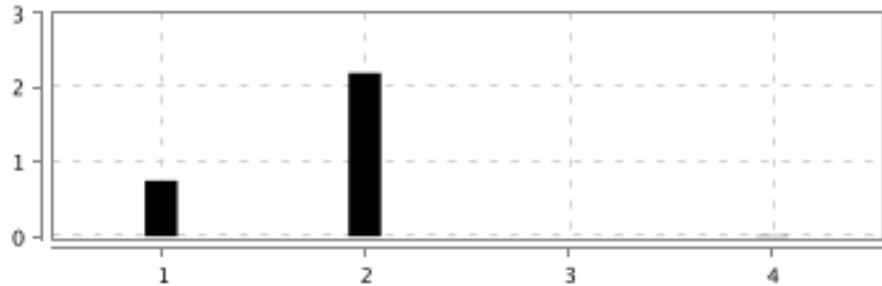

#	Step / Hook Details	Status	Duration
1	Given the user on the login page	PASSED	0.753 s
2	And the user is logged in "1234" and "Employee123" with "submitButton"	PASSED	2.207 s
3	Then the user should see the message "Wrong username or password."	PASSED	0.000 s
4	Then the user should see the url contains "index.php/login"	PASSED	0.005 s

User cannot login with any invalid credentials "Wrong username or password." should be displayed

PASSED	DURATION - 6.843 s		Steps Total - 4 Pass - 4 Fail - 0 Skip - 0	
/ 8:18:27.269 PM // 8:18:34.112 PM /				
As a user, I should be able to log in.				
@wip				

#	Step / Hook Details	Status	Duration
1	Given the user on the login page	PASSED	0.770 s
2	And the user is logged in "1234" and "Employee123" with "enterKey"	PASSED	2.172 s
3	Then the user should see the message "Wrong username or password."	PASSED	0.001 s
4	Then the user should see the url contains "index.php/login"	PASSED	0.005 s

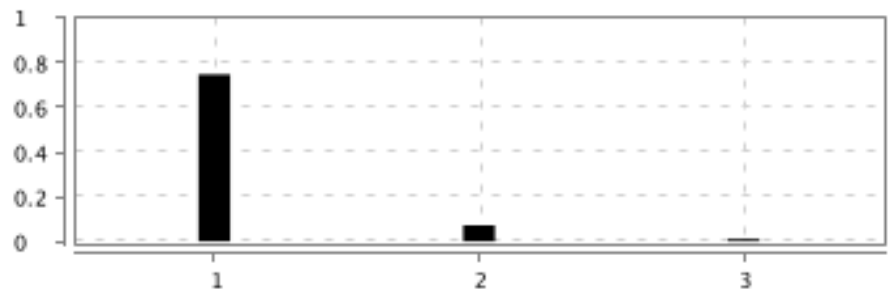

2-User cannot login with any invalid credentials "Please fill out this field" message should be

PASSED	DURATION - 6.828 s		Steps Total - 4 Pass - 4 Fail - 0 Skip - 0	
/ 8:18:34.124 PM // 8:18:40.952 PM /				
As a user, I should be able to log in.				
@wip @NegativeLogin				

#	Step / Hook Details	Status	Duration
1	Given the user on the login page	PASSED	0.749 s
2	And the user is logged in "" and "Employee123" with "submitButton"	PASSED	2.195 s

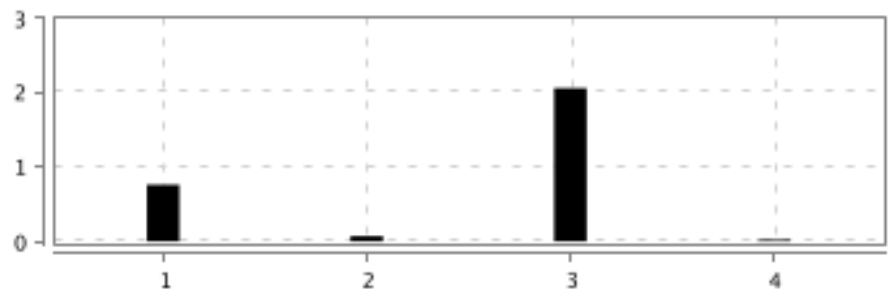

#	Step / Hook Details	Status	Duration
3	Then the user should see the message "Please fill out this field."	PASSED	0.000 s
4	And the user should see the url contains "index.php/login"	PASSED	0.009 s

User can see the password in a form of dots by default

PASSED	DURATION - 4.870 s		Steps Total - 3 Pass - 3 Fail - 0 Skip - 0	
/ 8:18:40.964 PM // 8:18:45.834 PM /				
As a user, I should be able to log in.				
@wip				

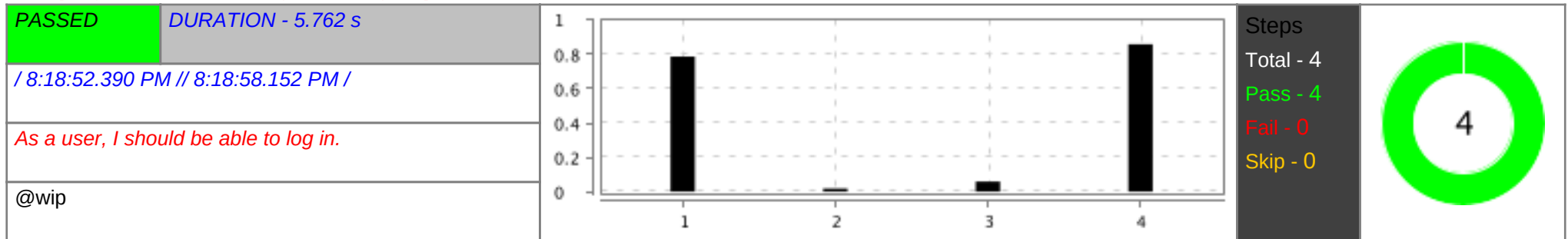
#	Step / Hook Details	Status	Duration
1	Given the user on the login page	PASSED	0.748 s
2	And the user enters the password	PASSED	0.072 s
3	Then the user should see the password form of dots	PASSED	0.010 s

User can see the password explicitly if needed

PASSED		DURATION - 6.538 s			<div>Steps</div> <div>Total - 4</div> <div>Pass - 4</div> <div>Fail - 0</div> <div>Skip - 0</div>	
/ 8:18:45.843 PM // 8:18:52.381 PM /						
As a user, I should be able to log in.						
@wip						

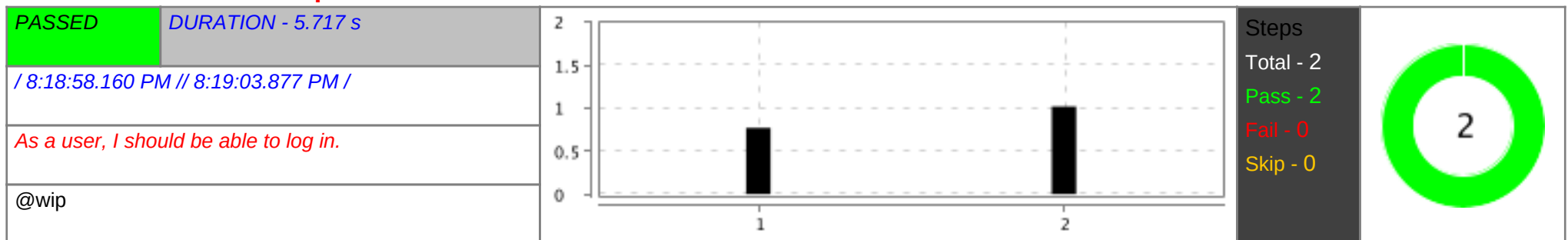
#	Step / Hook Details	Status	Duration
1	Given the user on the login page	PASSED	0.760 s
2	And the user enters the password	PASSED	0.070 s
3	And the user clicks the toggle button	PASSED	2.060 s
4	Then the user should see the password explicitly	PASSED	0.023 s

User can see the "Forgot password?" link on the login page and can see the "Reset Password" button on the next page after clicking on forget password link




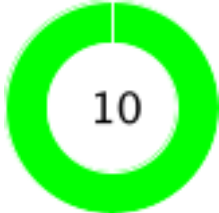
#	Step / Hook Details	Status	Duration
1	Given the user on the login page	PASSED	0.788 s
2	Then the user should see the forgot password link	PASSED	0.018 s
3	When the user clicks the forgot password link	PASSED	0.058 s
4	Then the user should see the "Reset password" button	PASSED	0.859 s

: User can see valid placeholders on Username and Password fields

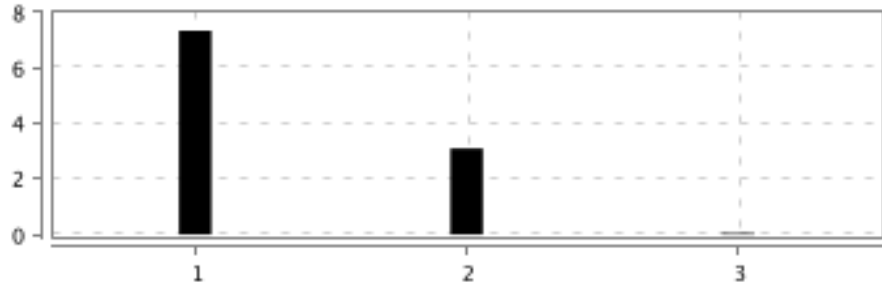



#	Step / Hook Details	Status	Duration
1	Given the user on the login page	PASSED	0.772 s
2	Then the user should see the "Username or email" as placeholder for "username" textbox	PASSED	1.021 s

Dashboard Functions

PASSED	DURATION - 41.573 s	Scenarios Total - 3 Pass - 3 Fail - 0 Skip - 0		Steps Total - 10 Pass - 10 Fail - 0 Skip - 0	
/ 8:19:03.900 PM // 8:19:45.473 PM /					

After Login user can see all modules and Username

<div>PASSED</div> <div>DURATION - 14.615 s</div>		<div></div>	<div>Steps</div> <div>Total - 3</div> <div>Pass - 3</div> <div>Fail - 0</div> <div>Skip - 0</div>	<div></div>
<div>/ 8:19:03.900 PM // 8:19:18.515 PM /</div>				
<div>Dashboard Functions</div>				
<div>@wip</div>				

#	Step / Hook Details	Status	Duration
1	Given the user is logged in	PASSED	7.336 s
2	Then the user should be able to see the username	PASSED	3.095 s
3	And the user should be able to see below modules	PASSED	0.048 s
	<div>Dashboard</div> <div>Files</div> <div>Photos</div> <div>Activity</div> <div>Talk</div> <div>Contacts</div> <div>Circles</div> <div>Calendar</div> <div>Deck</div> <div>More</div>		

User can click on Customize button and select any of the Widgets

PASSED	DURATION - 11.308 s		Steps Total - 3 Pass - 3 Fail - 0 Skip - 0	
/ 8:19:18.524 PM // 8:19:29.832 PM /				
Dashboard Functions				
@wip				



#	Step / Hook Details	Status	Duration
1	Given the user is logged in	PASSED	7.398 s
2	When user click "customize button"	PASSED	0.085 s
3	Then the "widgets" are clickable	PASSED	0.050 s

User can click on Set Status button and select any of the Status options

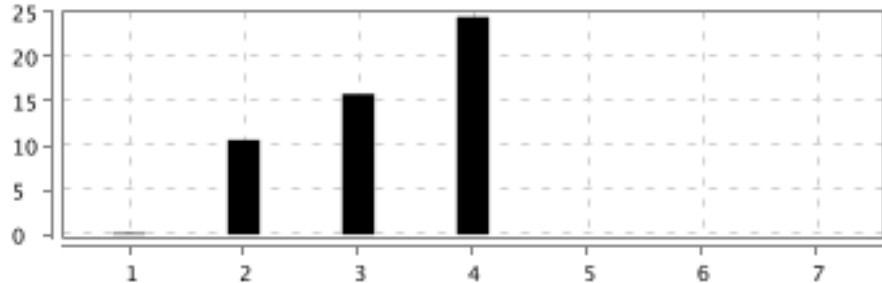

PASSED	DURATION - 15.631 s		Steps Total - 4 Pass - 4 Fail - 0 Skip - 0	
/ 8:19:29.842 PM // 8:19:45.473 PM /				
Dashboard Functions				
@wip				

#	Step / Hook Details	Status	Duration
1	Given the user is logged in	PASSED	7.264 s
2	When user click "user icon"	PASSED	0.051 s
3	And user click "status"	PASSED	0.049 s
4	Then the "status" are clickable	PASSED	4.842 s

Upload Edit Delete File Functionality

PASSED	<i>DURATION - 3 m 49.957 s</i>	Scenarios Total - 6 Pass - 6 Fail - 0 Skip - 0		Steps Total - 36 Pass - 36 Fail - 0 Skip - 0	
/ 8:19:45.489 PM // 8:23:35.446 PM /					

User can upload a file

<div>PASSED</div>	<div>DURATION - 54.966 s</div>		<div>Steps</div> <div>Total - 7</div> <div>Pass - 7</div> <div>Fail - 0</div> <div>Skip - 0</div>	
<div>/ 8:19:45.489 PM // 8:20:40.455 PM /</div>				
<div>Upload Edit Delete File Functionality</div>				
<div>@wip</div>				

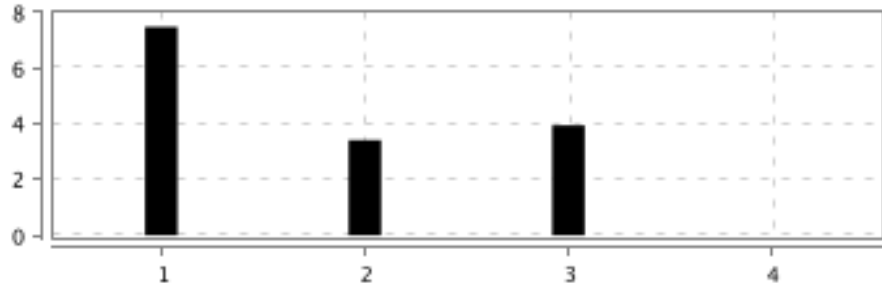

#	Step / Hook Details	Status	Duration
1	Given the user is logged in	PASSED	0.144 s
2	And the user navigate to "files"	PASSED	10.628 s
3	When the user upload "testTXTFile123.txt"	PASSED	15.792 s
4	Then the user should see total number of files and folders	PASSED	24.454 s
5	Then the user should see "testTXTFile123.txt" on page	PASSED	0.001 s
6	And the user delete any selected "testTXTFile123.txt"	PASSED	0.000 s
7	Then the user should see "testTXTFile123.txt" in deleted files	PASSED	0.000 s

User can create a new folder

<div>PASSED</div>	<div>DURATION - 19.121 s</div>	<table border="1"><thead><tr><th>Step</th><th>Duration (s)</th></tr></thead><tbody><tr><td>1</td><td>7.5</td></tr><tr><td>2</td><td>3.7</td></tr><tr><td>3</td><td>4.1</td></tr><tr><td>4</td><td>0.0</td></tr></tbody></table>	Step	Duration (s)	1	7.5	2	3.7	3	4.1	4	0.0	<div>Steps</div> <div>Total - 4</div> <div>Pass - 4</div> <div>Fail - 0</div> <div>Skip - 0</div> <div></div>
Step	Duration (s)												
1	7.5												
2	3.7												
3	4.1												
4	0.0												
/ 8:20:40.464 PM // 8:20:59.585 PM /													
Upload Edit Delete File Functionality													
@wip													

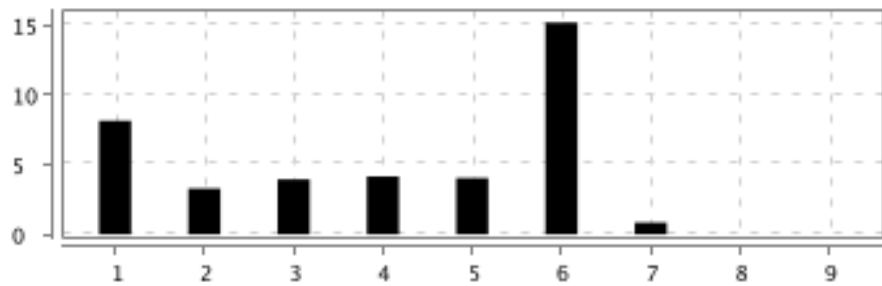

#	Step / Hook Details	Status	Duration
1	Given the user is logged in	PASSED	7.373 s
2	And the user navigate to "files"	PASSED	3.624 s
3	When the user create new folder "TestFolder11111"	PASSED	4.040 s
4	Then the user should see "TestFolder11111" on page	PASSED	0.000 s

User can create a new folder

PASSED		DURATION - 19.049 s		 <table border="1"><thead><tr><th>Step</th><th>Duration (s)</th></tr></thead><tbody><tr><td>1</td><td>7.5</td></tr><tr><td>2</td><td>3.5</td></tr><tr><td>3</td><td>4.0</td></tr><tr><td>4</td><td>0.0</td></tr></tbody></table>	Step	Duration (s)	1	7.5	2	3.5	3	4.0	4	0.0	<div>Steps</div> <div>Total - 4</div> <div>Pass - 4</div> <div>Fail - 0</div> <div>Skip - 0</div> 
Step	Duration (s)														
1	7.5														
2	3.5														
3	4.0														
4	0.0														
/ 8:20:59.596 PM // 8:21:18.645 PM /															
Upload Edit Delete File Functionality															
@wip															

#	Step / Hook Details	Status	Duration
1	Given the user is logged in	PASSED	7.469 s
2	And the user navigate to "files"	PASSED	3.418 s
3	When the user create new folder "TestFolder22222"	PASSED	3.936 s
4	Then the user should see "TestFolder22222" on page	PASSED	0.000 s

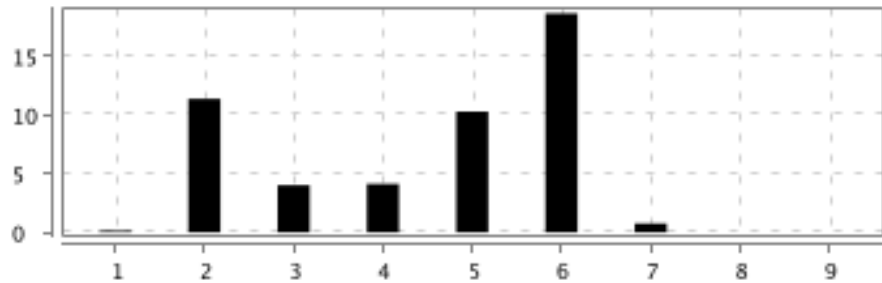

User can move any item to any folder

PASSED	DURATION - 43.644 s	 <p>Steps Total - 9 Pass - 9 Fail - 0 Skip - 0</p> 
/ 8:21:18.654 PM // 8:22:02.298 PM /		
Upload Edit Delete File Functionality		
@wip		

#	Step / Hook Details	Status	Duration
1	Given the user is logged in	PASSED	8.137 s
2	And the user navigate to "files"	PASSED	3.276 s

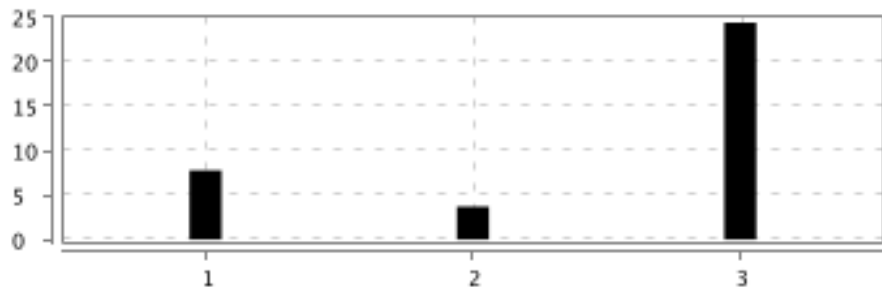

#	Step / Hook Details	Status	Duration
3	When the user create new folder "TestFolderForMoveAction981"	PASSED	3.947 s
4	And the user upload "moveFileTest111.txt"	PASSED	4.152 s
5	And the user move the "moveFileTest111.txt" to "TestFolderForMoveAction981"	PASSED	4.043 s
6	Then the user should see moved "moveFileTest111.txt" in "TestFolderForMoveAction981"	PASSED	15.176 s
7	And the user navigate to "files"	PASSED	0.855 s
8	And the user delete any selected "moveFileTest111.txt"	PASSED	0.003 s
9	And the user delete any selected "TestFolderForMoveAction981"	PASSED	0.001 s

User can copy any item to any folder

PASSED		DURATION - 53.373 s			Steps Total - 9 Pass - 9 Fail - 0 Skip - 0	
/ 8:22:02.308 PM // 8:22:55.681 PM /						
Upload Edit Delete File Functionality						
@wip						

#	Step / Hook Details	Status	Duration
1	Given the user is logged in	PASSED	0.146 s
2	And the user navigate to "files"	PASSED	11.353 s
3	When the user create new folder "FolderToCopyTest239"	PASSED	4.025 s
4	And the user upload "CopyFileTest123.txt"	PASSED	4.127 s
5	When the user copy the "CopyFileTest123.txt" to "FolderToCopyTest239"	PASSED	10.278 s
6	Then the user should see copied "CopyFileTest123.txt" in "FolderToCopyTest239" and FileList	PASSED	18.623 s
7	And the user navigate to "files"	PASSED	0.743 s
8	And the user delete any selected "CopyFileTest123.txt"	PASSED	0.000 s
9	And the user delete any selected "FolderToCopyTest239"	PASSED	0.000 s

User can see the total number of files and folders under the files list table

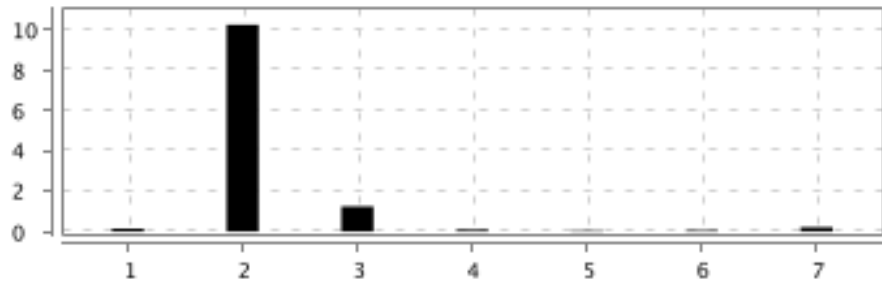

<div>PASSED</div>	<div>DURATION - 39.756 s</div>	<div></div>	<div>Steps</div> <div>Total - 3</div> <div>Pass - 3</div> <div>Fail - 0</div> <div>Skip - 0</div>	<div></div>
<div>/ 8:22:55.690 PM // 8:23:35.446 PM /</div>				
<div>Upload Edit Delete File Functionality</div>				
<div>@wip</div>				

#	Step / Hook Details	Status	Duration
1	Given the user is logged in	PASSED	7.761 s
2	And the user navigate to "files"	PASSED	3.707 s
3	Then the user should see total number of files and folders	PASSED	24.390 s

Contacts Module

<div>PASSED</div>	<div>DURATION - 1 m 2.915 s</div>	<div>Scenarios</div> <div>Total - 4</div> <div>Pass - 4</div> <div>Fail - 0</div> <div>Skip - 0</div>	<div><div></div><div>4</div></div>	<div>Steps</div> <div>Total - 22</div> <div>Pass - 22</div> <div>Fail - 0</div> <div>Skip - 0</div>	<div><div></div><div>22</div></div>
<div>/ 8:23:35.459 PM // 8:24:38.374 PM /</div>					

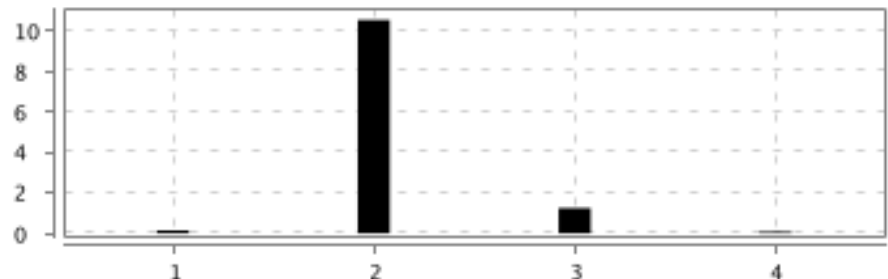

User can create a new contact

<div>PASSED</div>	<div>DURATION - 16.088 s</div>	<div></div>	<div>Steps</div> <div>Total - 7</div> <div>Pass - 7</div> <div>Fail - 0</div> <div>Skip - 0</div>	<div></div>
/ 8:23:35.459 PM // 8:23:51.547 PM /				
Contacts Module				
@wip				

#	Step / Hook Details	Status	Duration
1	Given the user is logged in	PASSED	0.148 s
2	And the user clicks on "Contacts" module	PASSED	10.231 s

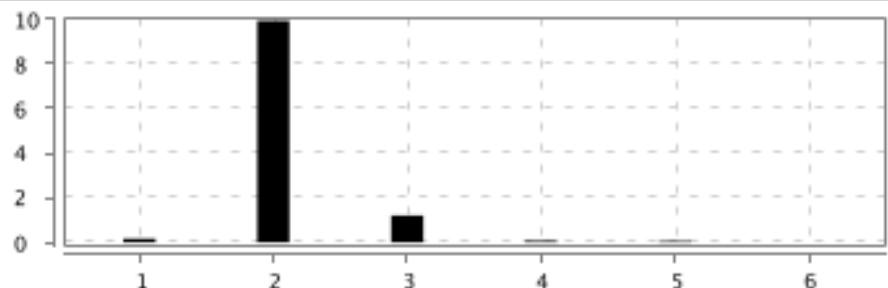

#	Step / Hook Details	Status	Duration
3	When the user clicks on New Contact button	PASSED	1.236 s
4	Then the user can put "Oscar Test"	PASSED	0.099 s
5	When the user clicks on All contacts button	PASSED	0.050 s
6	Then the user should see the "Oscar Test" in the All contacts list	PASSED	0.070 s
7	And the user "Oscar Test" should be deleted after test	PASSED	0.215 s

User can see all the contacts as a list inside the middle column and total number

PASSED	DURATION - 15.919 s		<div>Steps</div> <div>Total - 4</div> <div>Pass - 4</div> <div>Fail - 0</div> <div>Skip - 0</div>	
/ 8:23:51.556 PM // 8:24:07.475 PM /				
Contacts Module				
@wip				

#	Step / Hook Details	Status	Duration
1	Given the user is logged in	PASSED	0.143 s
2	And the user clicks on "Contacts" module	PASSED	10.510 s
3	When the user clicks on All contacts button	PASSED	1.239 s
4	Then the user should see total number of contacts	PASSED	0.088 s

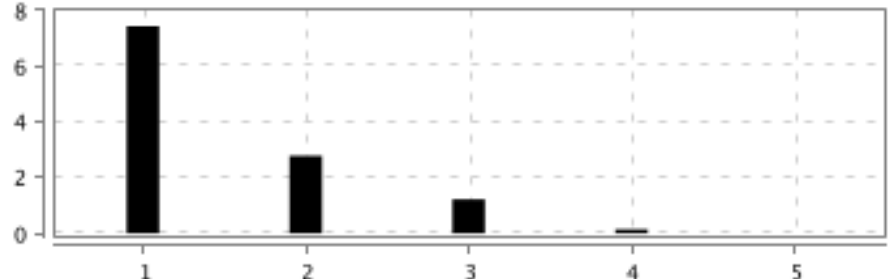

User can change the profile picture of any contact by using "Choose from files" option

PASSED	DURATION - 15.408 s		Steps Total - 6 Pass - 6 Fail - 0 Skip - 0	
/ 8:24:07.487 PM // 8:24:22.895 PM /				
Contacts Module				
@wip				

#	Step / Hook Details	Status	Duration
1	Given the user is logged in	PASSED	0.159 s



#	Step / Hook Details	Status	Duration
2	And the user clicks on "Contacts" module	PASSED	9.930 s
3	When the user clicks on an existing contact	PASSED	1.203 s
4	And the user clicks on the avatar icon on the right side	PASSED	0.070 s
5	Then the user clicks on Choose from files option	PASSED	0.059 s
6	And the user should be able to change the profile picture	PASSED	0.000 s

User can delete any selected contact

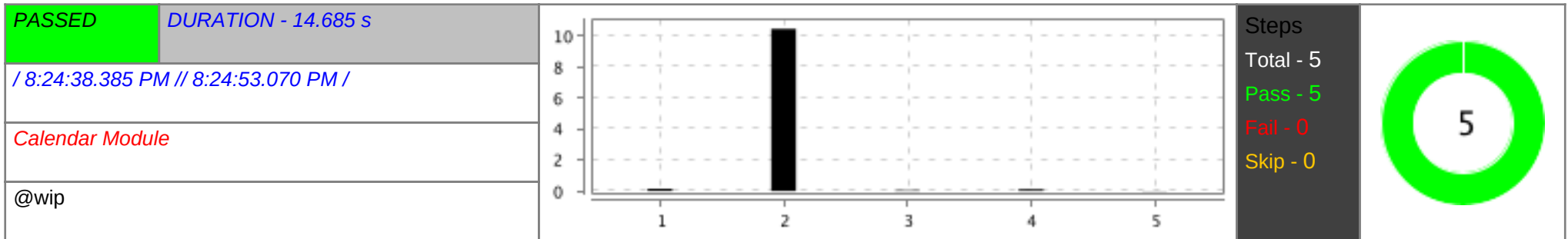
PASSED	DURATION - 15.465 s		Steps Total - 5 Pass - 5 Fail - 0 Skip - 0	
/ 8:24:22.909 PM // 8:24:38.374 PM /				
Contacts Module				
@wip				

#	Step / Hook Details	Status	Duration
1	Given the user is logged in	PASSED	7.421 s
2	And the user clicks on "Contacts" module	PASSED	2.781 s
3	When the user selects any "Dilo" on the middle column	PASSED	1.221 s
4	And the user clicks on Delete option from the three dotted menu	PASSED	0.136 s
5	Then the user should be able to delete the "Dilo"	PASSED	0.001 s

Calendar Module

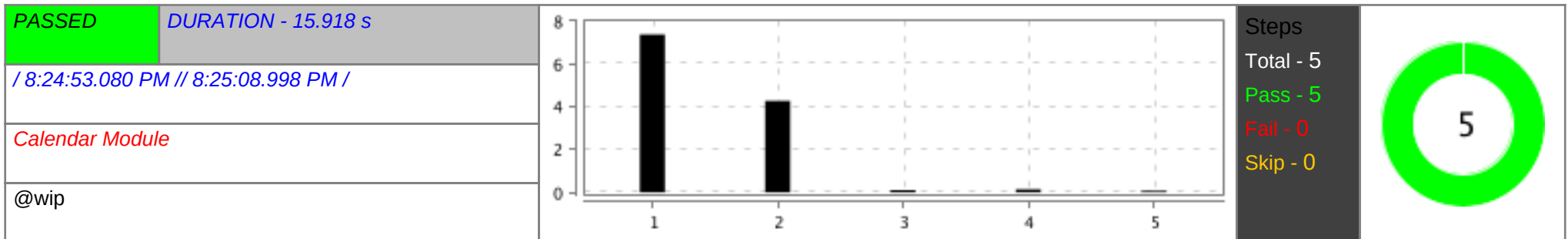
<div>FAILED</div> <div>DURATION - 1 m 32.165 s</div>		<div>Scenarios</div> <div>Total - 5</div> <div>Pass - 4</div> <div>Fail - 1</div> <div>Skip - 0</div>	<div></div>	<div>Steps</div> <div>Total - 29</div> <div>Pass - 25</div> <div>Fail - 1</div> <div>Skip - 3</div>	<div></div>
/ 8:24:38.385 PM // 8:26:10.550 PM /					

Daily calendar view



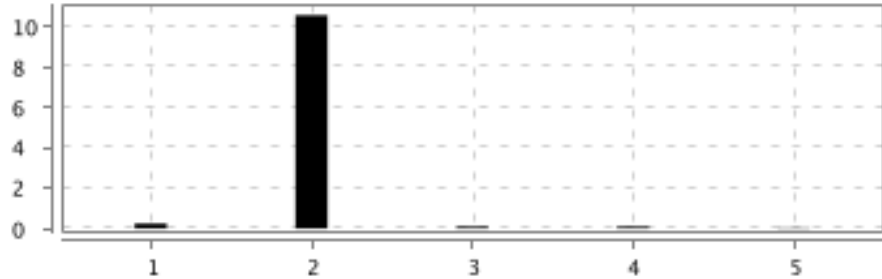

#	Step / Hook Details	Status	Duration
1	Given the user is logged in	PASSED	0.147 s
2	And the user navigate to "Calendar" module	PASSED	10.433 s
3	Given the user click three dot icon	PASSED	0.045 s
4	When the user click day icon	PASSED	0.121 s
5	Then the user can see daily calendar view	PASSED	0.019 s

Weekly calendar view



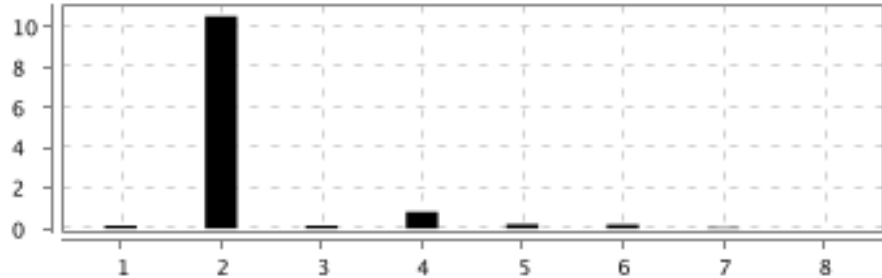

#	Step / Hook Details	Status	Duration
1	Given the user is logged in	PASSED	7.367 s
2	And the user navigate to "Calendar" module	PASSED	4.267 s
3	Given the user click three dot icon	PASSED	0.107 s
4	When the user click week icon	PASSED	0.143 s
5	Then the user can see weekly calendar view	PASSED	0.074 s

Monthly calendar view

<div>PASSED</div>	<div>DURATION - 15.317 s</div>	<div></div>	<div>Steps</div> <div>Total - 5</div> <div>Pass - 5</div> <div>Fail - 0</div> <div>Skip - 0</div>	<div></div>
<div>/ 8:25:09.021 PM // 8:25:24.338 PM /</div>				
<div>Calendar Module</div>				
<div>@wip</div>				

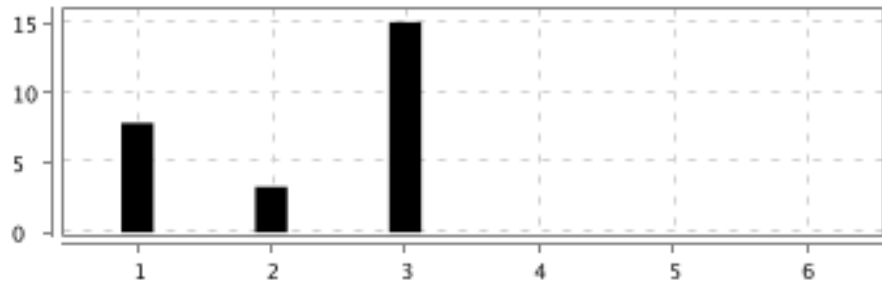

#	Step / Hook Details	Status	Duration
1	Given the user is logged in	PASSED	0.237 s
2	And the user navigate to "Calendar" module	PASSED	10.543 s
3	Given the user click three dot icon	PASSED	0.105 s
4	When the user click monthly icon	PASSED	0.100 s
5	Then the user can see monthly calendar view	PASSED	0.029 s

Create new event

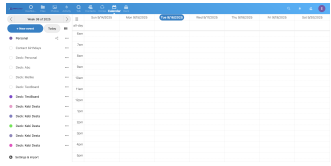
<div>PASSED</div>	<div>DURATION - 15.957 s</div>	<div></div>	<div>Steps</div> <div>Total - 8</div> <div>Pass - 8</div> <div>Fail - 0</div> <div>Skip - 0</div>	<div></div>
<div>/ 8:25:24.347 PM // 8:25:40.304 PM /</div>				
<div>Calendar Module</div>				
<div>@wip</div>				

#	Step / Hook Details	Status	Duration
1	Given the user is logged in	PASSED	0.139 s
2	And the user navigate to "Calendar" module	PASSED	10.505 s
3	Given the user click new event	PASSED	0.144 s
4	When the user can give a name "Agile Meeting" for new event	PASSED	0.823 s
5	When the user can choose today's date as event start date	PASSED	0.218 s
6	When the user can choose today's date as event finish date	PASSED	0.195 s
7	Then the user can click save event button	PASSED	0.055 s
8	Then the user can see new event related day on the monthly calendar view	PASSED	0.000 s


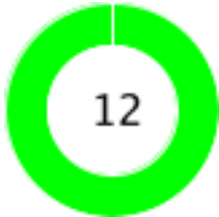
Delete new event

<div>FAILED</div> <div>DURATION - 30.236 s</div>			<div>Steps</div> <div>Total - 6</div> <div>Pass - 2</div> <div>Fail - 1</div> <div>Skip - 3</div>	
/ 8:25:40.314 PM // 8:26:10.550 PM /				
Calendar Module				
@wip				

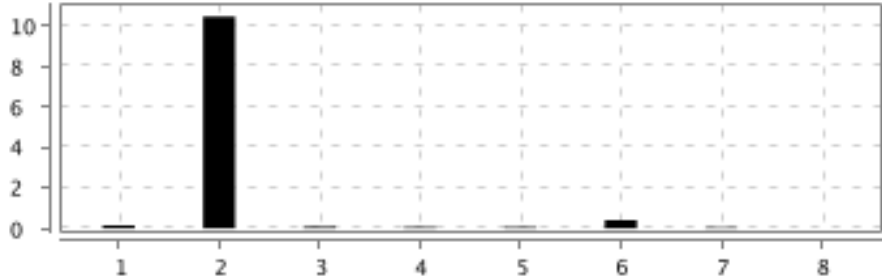

#	Step / Hook Details	Status	Duration
1	Given the user is logged in	PASSED	7.826 s
2	And the user navigate to "Calendar" module	PASSED	3.264 s
3	When the user can click event "Agile Meeting" on monthly calendar <pre>org.openqa.selenium.NoSuchElementException: no such element: Unable to locate element: {"method":"xpath","selector":"/div[@class='fc-event-title fc-sticky']/.='Agile Meeting']"} (Session info: chrome=140.0.7339.133) For documentation on this error, please visit: https://www.selenium.dev/documentation/webdriver/troubleshooting/errors#no-such-element-exception Build info: version: '4.35.0', revision: '1c58e5028b' System info: os.name: 'Mac OS X', os.arch: 'aarch64', os.version: '12.5', java.version: '17.0.9' Driver info: org.openqa.selenium.chrome.ChromeDriver Command: [d651b3b827bfd54295ce38f6e778d65e, findElement {value=//div[@class='fc-event-title fc-sticky']/.='Agile Meeting'], using=xpath}] Capabilities {acceptInsecureCerts: false, browserName: chrome, browserVersion: 140.0.7339.133, chrome: {chromedriverVersion: 140.0.7339.82 (bc93617e21c3..., userDataDir: /var/folders/js/09j7s1lx21g...}, fedcm:accounts: true, goog:chromeOptions: {debuggerAddress: localhost:59058}, networkConnectionEnabled: false, pageLoadStrategy: normal, platformName: mac, proxy: Proxy(), se:cdp: ws://localhost:59058/devtoo..., se:cdpVersion: 140.0.7339.133, setWindowRect: true, strictFileInteractability: false, timeouts: {implicit: 0, pageLoad: 300000, script: 30000}, unhandledPromptBehavior: dismiss and notify, webauthn:extension:credBlob: true, webauthn:extension:largeBlob: true, webauthn:extension:minPinLength: true, webauthn:extension:prf: true, webauthn:virtualAuthenticators: true} Session ID: d651b3b827bfd54295ce38f6e778d65e at java.base/jdk.internal.reflect.NativeConstructorAccessorImpl.newInstance0(Native Method) at java.base/jdk.internal.reflect.NativeConstructorAccessorImpl.newInstance(NativeConstructorAccessorImpl.java:77) at java.base/jdk.internal.reflect.DelegatingConstructorAccessorImpl.newInstance(DelegatingConstructorAccessorImpl.java:45) at java.base/java.lang.reflect.Constructor.newInstanceWithCaller(Constructor.java:499) at java.base/java.lang.reflect.Constructor.newInstance(Constructor.java:480) at org.openqa.selenium.remote.ErrorCodec.decode(ErrorCodec.java:167) at org.openqa.selenium.remote.codec.w3c.W3CHttpResponseCodec.decode(W3CHttpResponseCodec.java:138) at org.openqa.selenium.remote.codec.w3c.W3CHttpResponseCodec.decode(W3CHttpResponseCodec.java:50) at org.openqa.selenium.remote.HttpCommandExecutor.execute(HttpCommandExecutor.java:215) at org.openqa.selenium.remote.service.DriverCommandExecutor.invokeExecute(DriverCommandExecutor.java:216) at org.openqa.selenium.remote.service.DriverCommandExecutor.execute(DriverCommandExecutor.java:174) at org.openqa.selenium.remote.RemoteWebDriver.execute(RemoteWebDriver.java:557) at org.openqa.selenium.remote.ElementLocation\$ElementFinder\$2.findElement(ElementLocation.java:165) at org.openqa.selenium.remote.ElementLocation.findElement(ElementLocation.java:59)</pre>	FAILED	15.072 s

#	Step / Hook Details	Status	Duration
	<pre> at org.openqa.selenium.remote.RemoteWebDriver.findElement(RemoteWebDriver.java:380) at org.openqa.selenium.remote.RemoteWebDriver.findElement(RemoteWebDriver.java:374) at net.trycloud.pages.CalendarPage.verifyEvent(CalendarPage.java:101) at net.trycloud.step_definitions.CalendarStepDefs.the_user_can_click_event_on_monthly_calendar(CalendarStepDefs.java:136) at ?.the user can click event "Agile Meeting" on monthly calendar(file:///Users/umute/IdeaProjects/%20TryCloud-UI-Automation/src/test/resources/features/US_05_Calendar.feature:32) * Not displayable characters are replaced by '?'. </pre>		
4	When the user can click more button	SKIPPED	0.001 s
5	Then the user can click three button next to event's name	SKIPPED	0.000 s
6	Then the user can click delete button	SKIPPED	0.000 s
	AFTER - net.trycloud.step_definitions.Hooks.tearDown(io.cucumber.java.Scenario)	PASSED	0.420 s
	Delete new event screenshot		
			

As a user, I should be able to create a new conversation, add participant under the Talk module

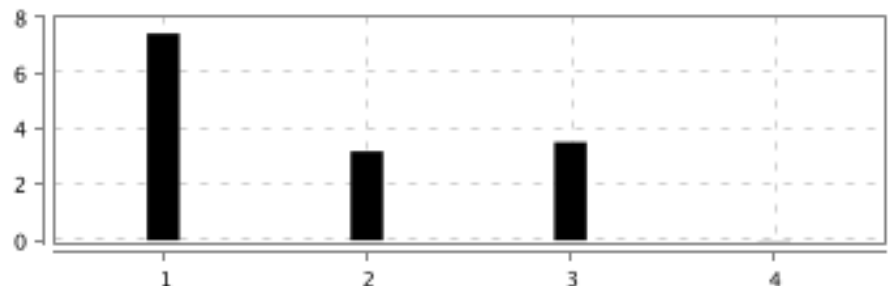

PASSED	DURATION - 34.012 s	Scenarios		Steps	
/ 8:26:10.599 PM // 8:26:44.611 PM /		Total - 2		Total - 12	
		Pass - 2		Pass - 12	
		Fail - 0		Fail - 0	
		Skip - 0		Skip - 0	

User can create a new conversation by adding any selected participant

PASSED	DURATION - 15.916 s			Steps	
/ 8:26:10.599 PM // 8:26:26.515 PM /				Total - 8	
As a user, I should be able to create a new conversation, add participant under the Talk module				Pass - 8	
@wip				Fail - 0	
				Skip - 0	



#	Step / Hook Details	Status	Duration
1	Given the user is logged in	PASSED	0.150 s
2	And the user clicks on "sprend" module	PASSED	10.435 s
3	When user click "Create a new group conversation"	PASSED	0.084 s
4	And user enter "Test" as Conversation name	PASSED	0.070 s
5	And user click "Add participants"	PASSED	0.066 s
6	And user select a user from the list	PASSED	0.408 s
7	And user click "Create conversation"	PASSED	0.046 s
8	Then the user should see the message "You created the conversation"	PASSED	0.000 s

User can delete a conversation

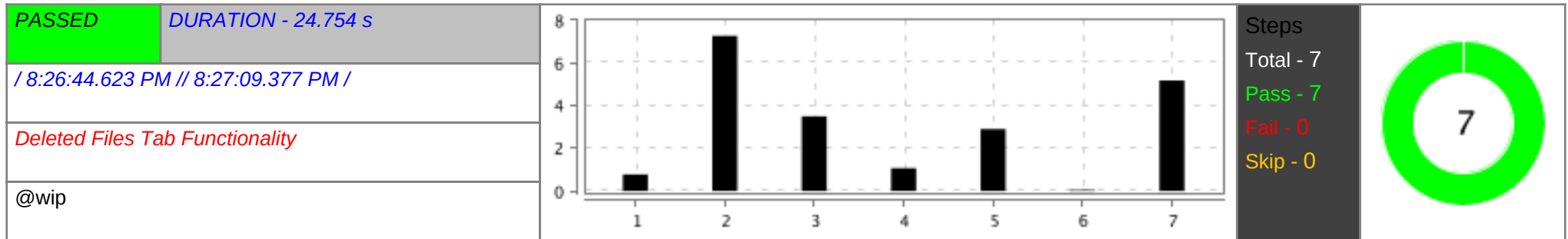
PASSED	DURATION - 18.086 s		Steps Total - 4 Pass - 4 Fail - 0 Skip - 0	
/ 8:26:26.525 PM // 8:26:44.611 PM /				
As a user, I should be able to create a new conversation, add participant under the Talk module				
@wip				

#	Step / Hook Details	Status	Duration
1	Given the user is logged in	PASSED	7.416 s
2	And the user clicks on "sprend" module	PASSED	3.192 s
3	When user delete conversation "Test"	PASSED	3.521 s
4	Then the conversation should be deleted.	PASSED	0.013 s

Deleted Files Tab Functionality

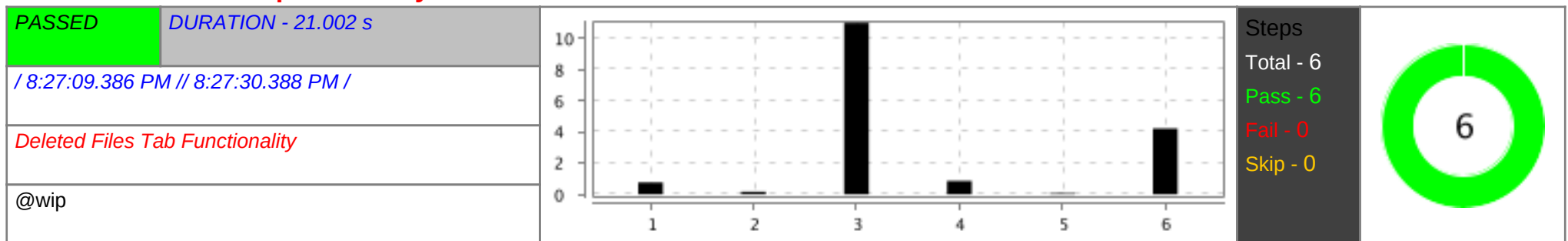
PASSED	DURATION - 1 m 31.117 s	Scenarios		Steps	
/ 8:26:44.623 PM // 8:28:15.740 PM /		Total - 4		Total - 24	
		Pass - 4		Pass - 24	
		Fail - 0		Fail - 0	
		Skip - 0		Skip - 0	

User can order the all deleted files by newest to oldest or visa versa



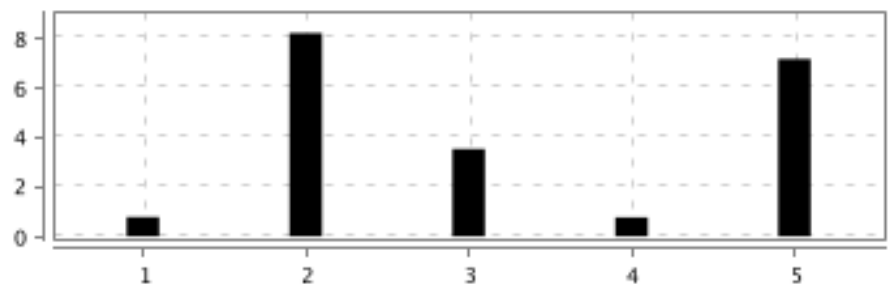

#	Step / Hook Details	Status	Duration
1	Given the user on the login page	PASSED	0.769 s
2	Given the user is logged in	PASSED	7.266 s
3	And the user navigate to "files"	PASSED	3.494 s
4	When the user clicks Deleted files link	PASSED	1.067 s
5	And the user deletes the file which is in the first line	PASSED	2.901 s
6	When the user clicks Deleted files link	PASSED	0.049 s
7	Then the user should be able to order the all deleted files	PASSED	5.169 s

User can order alphabetically all the deleted files based on their names



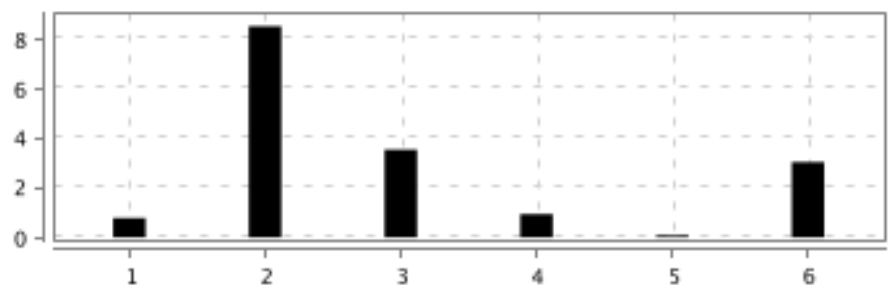

#	Step / Hook Details	Status	Duration
1	Given the user on the login page	PASSED	0.760 s
2	Given the user is logged in	PASSED	0.167 s
3	And the user navigate to "files"	PASSED	10.965 s
4	When the user clicks Deleted files link	PASSED	0.850 s
5	When the user clicks Deleted files link	PASSED	0.060 s
6	Then the user should be able to order alphabetically all the deleted files	PASSED	4.210 s

User can delete any deleted file permanently by using the three dots icon in the file's line

<div>PASSED</div> <div>DURATION - 24.371 s</div>	<div></div>	<div>Steps</div> <div>Total - 5</div> <div>Pass - 5</div> <div>Fail - 0</div> <div>Skip - 0</div>	<div></div>
<div>/ 8:27:30.396 PM // 8:27:54.767 PM /</div>			
<div>Deleted Files Tab Functionality</div>			
<div>@wip</div>			



#	Step / Hook Details	Status	Duration
1	Given the user on the login page	PASSED	0.775 s
2	Given the user is logged in	PASSED	8.200 s
3	And the user navigate to "files"	PASSED	3.527 s
4	When the user clicks Deleted files link	PASSED	0.765 s
5	Then the user should be able to delete any deleted file permanently	PASSED	7.156 s

User can restore any deleted file and see it again under the All Files tab

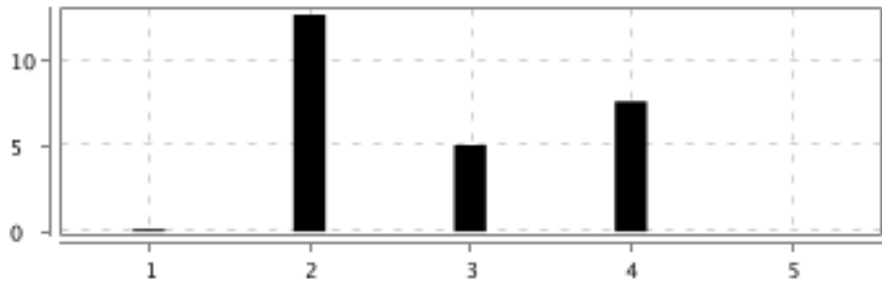

<div>PASSED</div>	<div>DURATION - 20.965 s</div>	<div></div>	<div>Steps</div> <div>Total - 6</div> <div>Pass - 6</div> <div>Fail - 0</div> <div>Skip - 0</div>	<div></div>
<div>/ 8:27:54.775 PM // 8:28:15.740 PM /</div>				
<div>Deleted Files Tab Functionality</div>				
<div>@wip</div>				

#	Step / Hook Details	Status	Duration
1	Given the user on the login page	PASSED	0.779 s
2	Given the user is logged in	PASSED	8.510 s
3	And the user navigate to "files"	PASSED	3.541 s
4	When the user clicks Deleted files link	PASSED	0.939 s
5	When the user clicks Deleted files link	PASSED	0.081 s
6	Then he user should be able to restore the file	PASSED	3.040 s

Search Functionalities Dashboard Icons

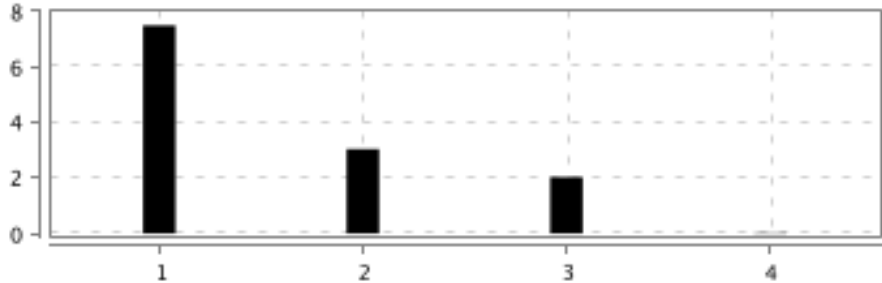

PASSED	DURATION - 1 m 46.078 s	Scenarios Total - 4 Pass - 4 Fail - 0 Skip - 0		Steps Total - 17 Pass - 17 Fail - 0 Skip - 0	
/ 8:28:15.752 PM // 8:30:01.830 PM /					

User can search file typing its name through the magnifying glass icon and

PASSED	DURATION - 29.426 s		Steps Total - 5 Pass - 5 Fail - 0 Skip - 0	
/ 8:28:15.752 PM // 8:28:45.178 PM /				
Search Functionalities Dashboard Icons				
@wip				

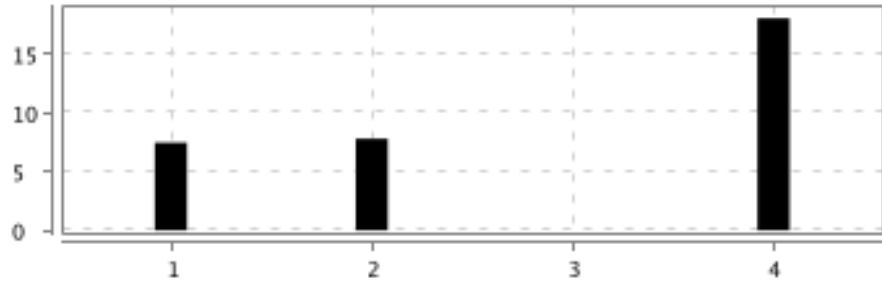

#	Step / Hook Details	Status	Duration
1	Given the user is logged in	PASSED	0.142 s
2	When User can click the magnifying glass icon	PASSED	12.668 s
3	And User can write "testAvatar" into the text box	PASSED	5.047 s
4	And User can click on the file name	PASSED	7.603 s
5	Then User can see the details side page of the "testAvatar"	PASSED	0.001 s

User can search contacts by clicking on the contacts icon and typing its name

PASSED	DURATION - 16.309 s		Steps Total - 4 Pass - 4 Fail - 0 Skip - 0	
/ 8:28:45.187 PM // 8:29:01.496 PM /				
Search Functionalities Dashboard Icons				
@wip				

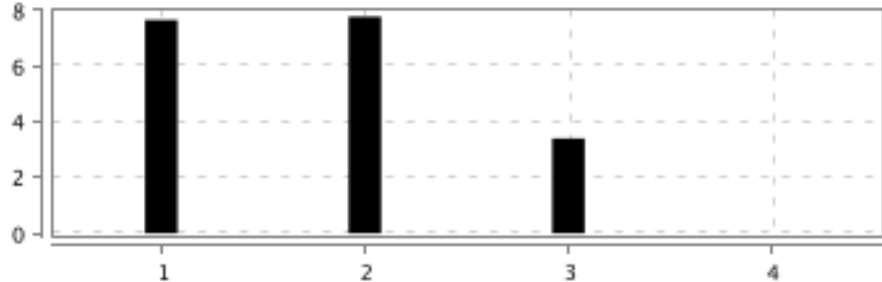

#	Step / Hook Details	Status	Duration
1	Given the user is logged in	PASSED	7.485 s
2	When User can click contacts icon	PASSED	3.044 s
3	And User can write "Mike" into the contact text box	PASSED	2.033 s
4	Then User can see the contact name related to keyword "Mike"	PASSED	0.023 s

User can see only the images files with the extension of .jpeg/.jpg under the Photos module

PASSED		DURATION - 37.328 s			Steps Total - 4 Pass - 4 Fail - 0 Skip - 0			
/ 8:29:01.505 PM // 8:29:38.833 PM /								
Search Functionalities Dashboard Icons								
@wip								

#	Step / Hook Details	Status	Duration
1	Given the user is logged in	PASSED	7.463 s
2	When the user click "Photos" module	PASSED	7.811 s
3	And User should be on the "/index.php/apps/photos/"	PASSED	0.009 s
4	Then User can see only the images files with the extension of ".jpeg" or ".jpg"	PASSED	18.057 s


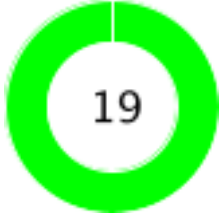
User can navigate to files page as home page whenever clicking the seamlessly icon on Dashboard

PASSED		DURATION - 22.986 s			Steps Total - 4 Pass - 4 Fail - 0 Skip - 0		
/ 8:29:38.844 PM // 8:30:01.830 PM /							
Search Functionalities Dashboard Icons							
@wip							

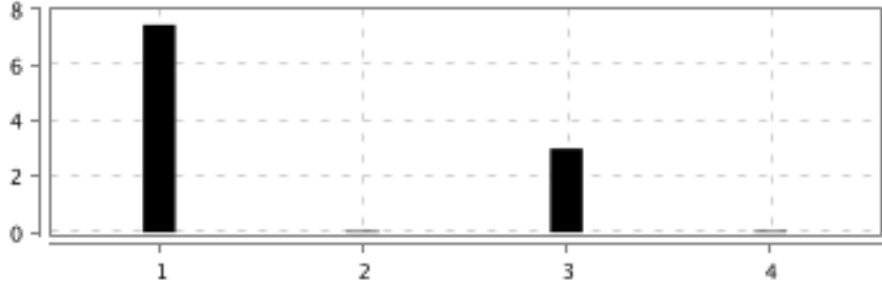

#	Step / Hook Details	Status	Duration
1	Given the user is logged in	PASSED	7.647 s
2	When the user click "Photos" module	PASSED	7.766 s

#	Step / Hook Details	Status	Duration
3	And User can click seamlessly icon on dashboard	PASSED	3.397 s
4	Then User should be on the files page as home page "/index.php/apps/files/?dir=/&fileid"	PASSED	0.002 s

Profile Settings Functionality

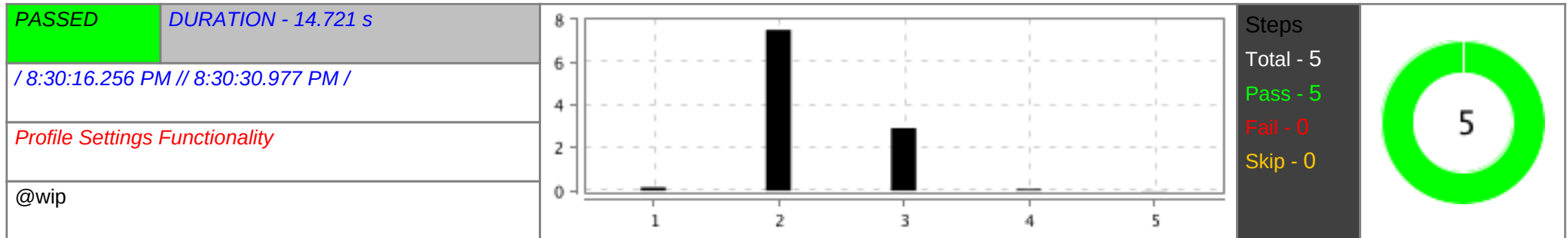
PASSED	DURATION - 1 m 2.713 s	Scenarios Total - 4 Pass - 4 Fail - 0 Skip - 0		Steps Total - 19 Pass - 19 Fail - 0 Skip - 0	
/ 8:30:01.843 PM // 8:31:04.556 PM /					

User can see at least following titles inside personal info under Full name/Email/Phone Number

PASSED	DURATION - 14.405 s		Steps Total - 4 Pass - 4 Fail - 0 Skip - 0	
/ 8:30:01.843 PM // 8:30:16.248 PM /				
Profile Settings Functionality				
@wip				

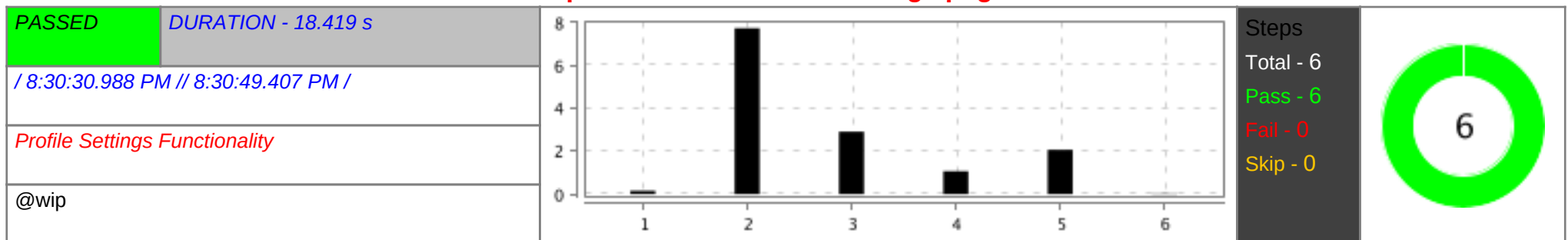
#	Step / Hook Details	Status	Duration
1	Given the user is logged in	PASSED	7.434 s
2	And the user clicks the avatar icon	PASSED	0.046 s
3	And the user clicks settings label	PASSED	3.003 s
4	Then the user should see following labels	PASSED	0.045 s
	<div>Full name</div> <div>Email</div> <div>Phone number</div> <div>Address</div> <div>Website</div> <div>Twitter</div> <div>Language</div> <div>Locale</div> <div>Profile picture</div>		

User can change "Full name" info under Profile Settings page



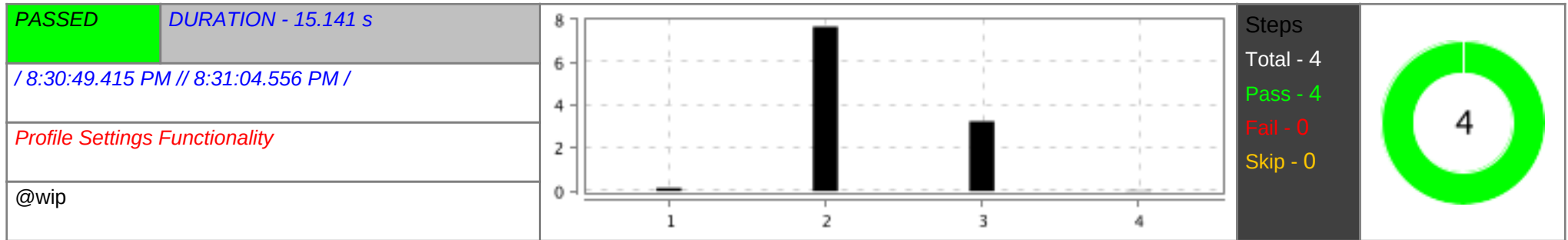
#	Step / Hook Details	Status	Duration
1	Given the user is logged in	PASSED	0.148 s
2	And the user clicks the avatar icon	PASSED	7.509 s
3	And the user clicks settings label	PASSED	2.919 s
4	And the user enters the name "Abcd"	PASSED	0.067 s
5	Then the user should be able to see the "Abcd"	PASSED	0.009 s

User can make "Phone number" info as private under Profile Settings page



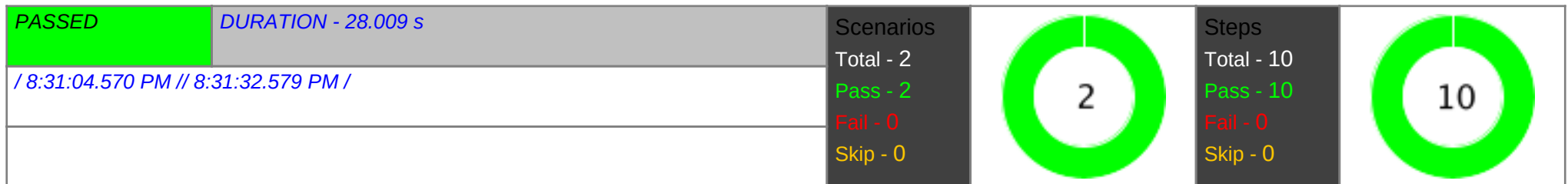
#	Step / Hook Details	Status	Duration
1	Given the user is logged in	PASSED	0.157 s
2	And the user clicks the avatar icon	PASSED	7.735 s
3	And the user clicks settings label	PASSED	2.906 s
4	And the user clicks the phone icon-triangle	PASSED	1.067 s
5	And the user clicks the private label	PASSED	2.070 s
6	Then the user should see the private is selected	PASSED	0.023 s

User can see the current local time under the Local dropdown

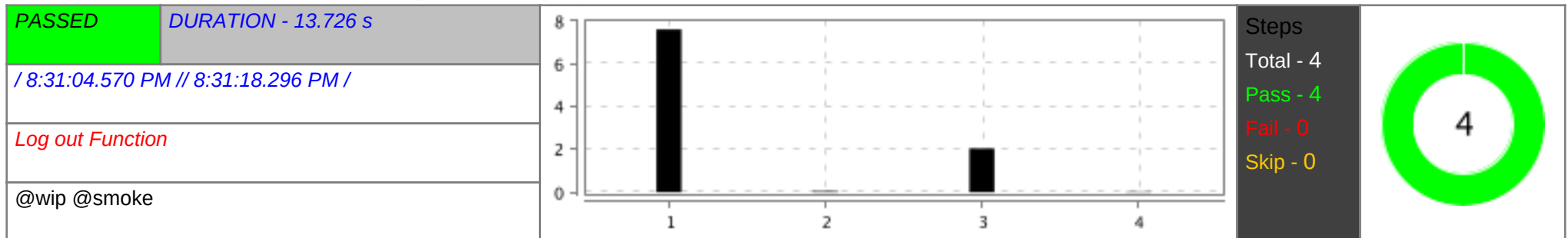


#	Step / Hook Details	Status	Duration
1	Given the user is logged in	PASSED	0.145 s
2	And the user clicks the avatar icon	PASSED	7.662 s
3	And the user clicks settings label	PASSED	3.247 s
4	Then the user should see the localtime in page	PASSED	0.025 s

Log out Function

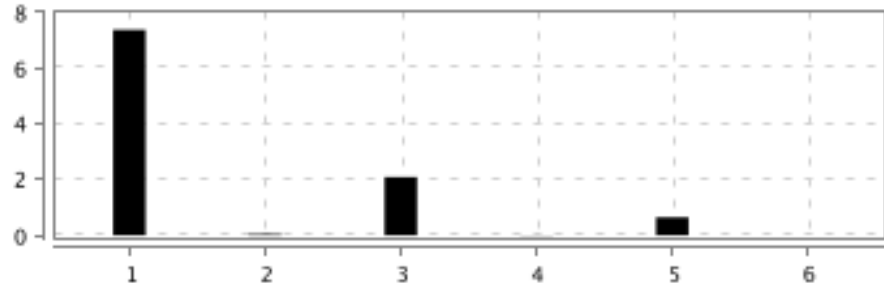



User can log out and ends up in login page



#	Step / Hook Details	Status	Duration
1	Given the user is logged in	PASSED	7.604 s
2	And the user clicks the avatar icon	PASSED	0.048 s
3	And the user clicks the logout label	PASSED	2.041 s
4	Then the user should see the url contains "/index.php/login"	PASSED	0.025 s

User can not go to home page again by clicking step back button after successfully logged out.

PASSED	DURATION - 14.275 s		<div>Steps</div> <div>Total - 6</div> <div>Pass - 6</div> <div>Fail - 0</div> <div>Skip - 0</div>				
/ 8:31:18.304 PM // 8:31:32.579 PM /							
Log out Function							
@wip							

#	Step / Hook Details	Status	Duration
1	Given the user is logged in	PASSED	7.370 s
2	And the user clicks the avatar icon	PASSED	0.044 s
3	And the user clicks the logout label	PASSED	2.083 s
4	Then the user should see the url contains "/index.php/login"	PASSED	0.016 s
5	When the user clicks step back button	PASSED	0.643 s
6	Then the user should see the url contains "/index.php/login"	PASSED	0.004 s