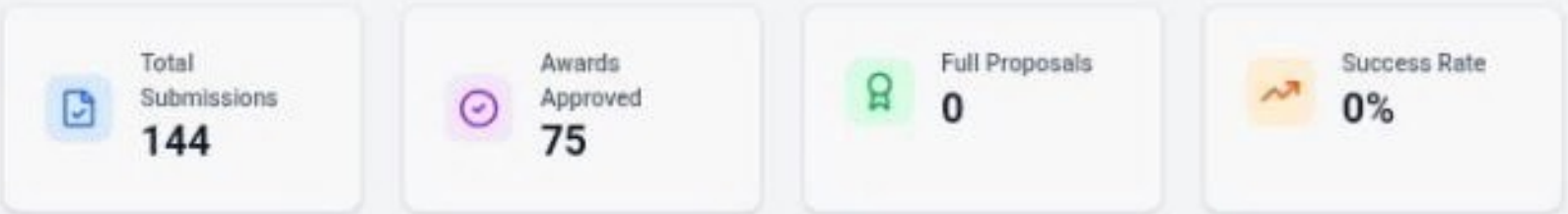


# Research Funding Analytics

Track proposal submissions, approvals, and full proposal outcomes across faculties



## Research Funding Funnel

### STAGE 1



A total of 144 IBR proposals were received from 18 Faculties, Schools and Institutes digitally and processed by a custom review system.



### STAGE 2



Each proposal was subjected to a blind reviewing process by three (3) sets of reviewers from different clusters. We had the AI reviewer and the human reviewer; when there's a discrepancy of up to 20% in the scores gotten by both, a reconciliation reviewer is then assigned to make an independent score. The scores were collated, and the average computed. The results were used in the decision-making process to award approvals to 75 eligible proposals to proceed to the next stage.



### STAGE 3



After all the full proposals were submitted and graded by the review committee, a total of 0 full proposals were shortlisted from 0 Faculties, Schools and Institutes. The recommended 0 full proposals, if approved by the Vice Chancellor, will be processed further to TETFund for consideration and release of funds.





Proposal Submissions

Faculties with researchers who submitted proposals

18

Faculties

144

Total Count

Faculty of Engineering (ENG)

ENG

28

19%

Faculty of Life Sciences (LSC)

LSC

21

15%

Faculty of Agriculture (AGR)

AGR

16

11%

Faculty of Physical Sciences (PSC)

PSC

11

8%

School of Basic Medical Sciences (BMS)

BMS

9

6%

Faculty of Management Sciences (MGS)

MGS

9

6%

Faculty of Education (EDU)

EDU

8

6%

Faculty of Social Sciences (SSC)

SSC

6

4%

Faculty of Arts (ART)

ART

6

4%

Faculty of Medicine (MED)

MED

6

4%

School of Dentistry (DEN)

DEN

6

4%

Faculty of Pharmacy (PHA)

PHA

5

3%

Faculty of Law (LAW)

LAW

3

2%

Faculty of Environmental Sciences (ENV)

ENV

3

2%

Faculty of Veterinary Medicine (VNM)

VNM

3

2%

School of Basic Clinical Sciences (BCS)

BCS

2

1%

Centre of Excellence in Reproductive Health Innovation (CERHI)

CERHI

1

1%

Institute of Child Health (ICH)

ICH

1

1%

Initial Submissions Insights



Top Faculty

Faculty of Engineering (ENG)



Average per Faculty

8



Active Faculties

18 participating





Award Approvals

Faculties with approved proposals and awards

18

Faculties

75

Total Count

Faculty of Engineering (ENG)  
ENG

11  
15%



Faculty of Life Sciences (LSC)  
LSC

8  
11%



Faculty of Agriculture (AGR)  
AGR

7  
9%



School of Dentistry (DEN)  
DEN

6  
8%




Faculty of Pharmacy (PHA)  
PHA

5  
7%



Faculty of Education (EDU)  
EDU

4  
5%



Faculty of Management Sciences (MGS)  
MGS

4  
5%



Faculty of Medicine (MED)  
MED

4  
5%



School of Basic Medical Sciences (BMS)  
BMS

4  
5%



Faculty of Social Sciences (SSC)  
SSC

4  
5%



Faculty of Physical Sciences (PSC)  
PSC

3  
4%



Faculty of Arts (ART)  
ART

3  
4%




Faculty of Law (LAW)  
LAW

3  
4%



Faculty of Veterinary Medicine (VNM)  
VNM

3  
4%



School of Basic Clinical Sciences (BCS)  
BCS

2  
3%




Faculty of Environmental Sciences (ENV)  
ENV

2  
3%



Centre of Excellence in Reproductive Health Innovation (CERHI)  
CERHI

1  
1%



Institute of Child Health (ICH)  
ICH

1  
1%



Award Approval Insights



Top Faculty  
Faculty of Engineering (ENG)



Average per Faculty  
4



Active Faculties  
18 participating