

# Customer Purchase Analysis Dashboard

An Excel dashboard analyzing customer demographics, sales performance, and discount impact.

Created By: Tanishque Gupta

TOTAL SALES

₹ 456,000.00

TOTAL QUANTITY  
SOLD

2514

TOTAL CUSTOMER

1000

AVG.  
TRANSACTION  
VALUE

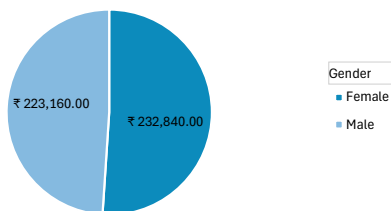
456

TOTAL PROFIT

₹ 136,800.00

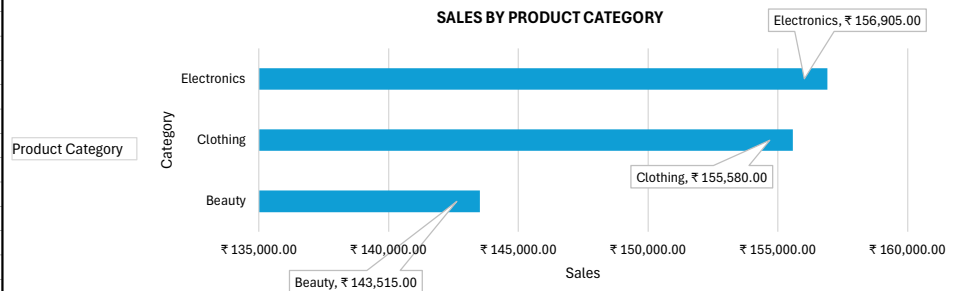
Total Sales

SALES BY GENDER



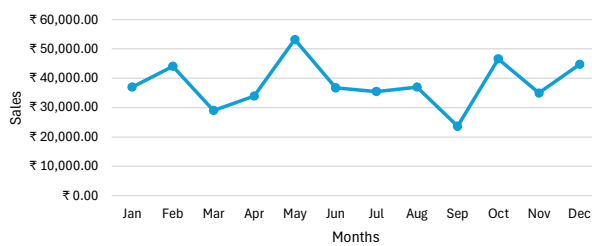
Total Sales

SALES BY PRODUCT CATEGORY



Total Sales

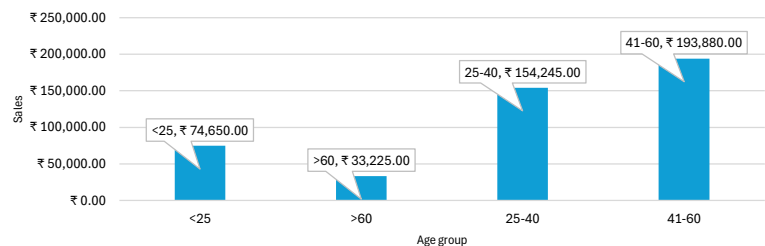
MONTHLY SALES



Months (Date) Years (Date) Quarters (Date) Date

Total Sales

SALES BY AGE GROUP



Age Group

Total Profit

PROFIT BY PRODUCT CATEGORY

