

WEB DEVELOPMENT

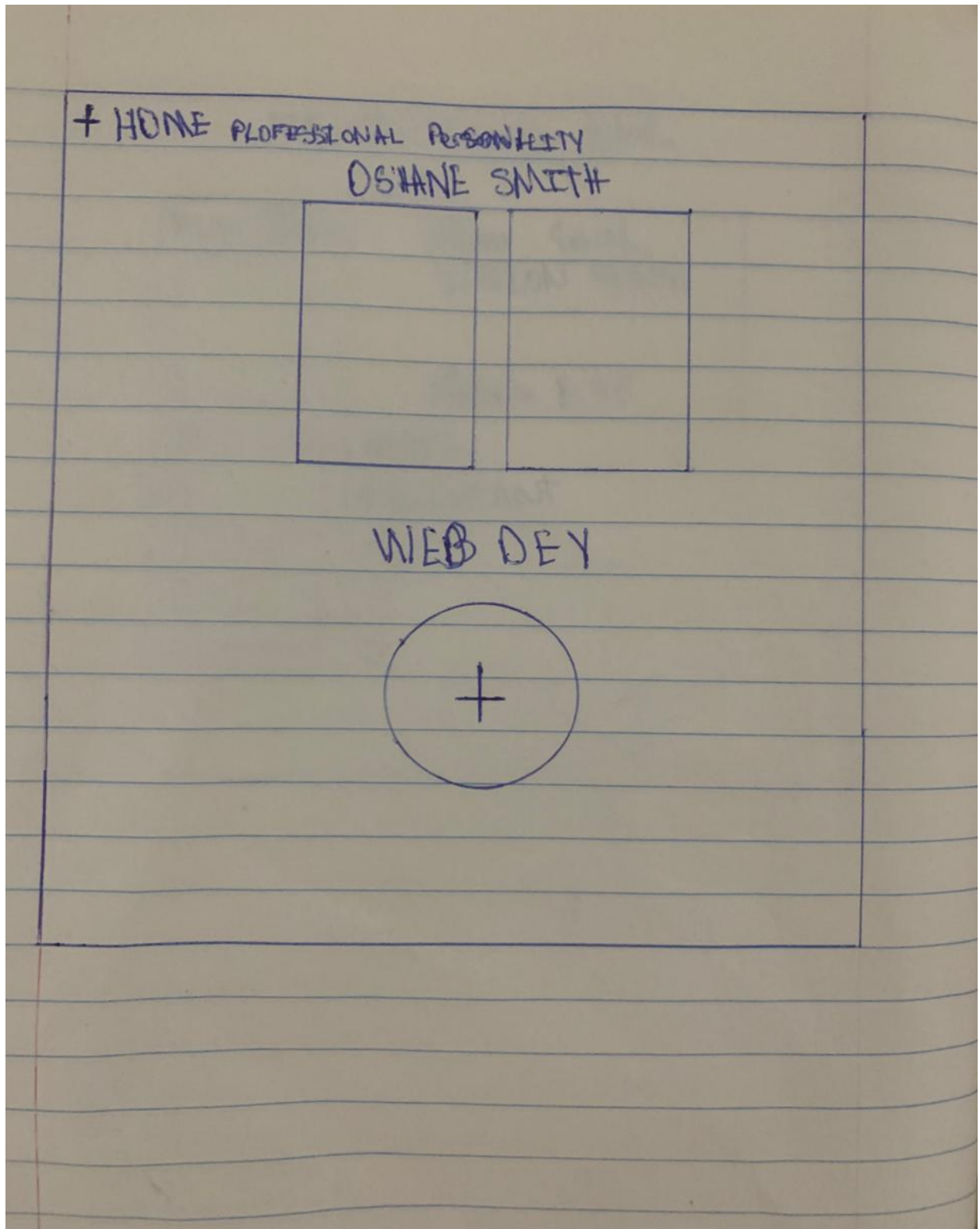
OSHANE SMITH

2209585

MONDAY 5-7



DRAWN LAYOUT




NAVIGATION BAR

FULL STACK




Dehane Smith
VISION STATE

WORK EXP



MPEC
ASSISTANT



1
2
3
4

NAVIGATION BAR

PERSONALITY

BODY

PERSONALITY
SCREENSHOT

INTERNAL LINK

NAVIGATION BAR

PERSONAL DEU

CONTENT

EXTERNAL
LINK

WEB PAGES AND THEIR INTENT

HOME

The Home page serves as the landing page of my portfolio, introducing visitors to my personal projects and showcasing my skills in HTML and CSS. It features a clean and modern design with clear navigation links to my other pages, allowing users to easily explore my work and achievements. The page highlights your HTML/CSS project in a visually appealing way, giving an overview of the technologies you are proficient in. It sets the tone for the rest of the website, offering a quick glimpse into your expertise in web development.

Professional

The Professional page functions as an online resume, providing detailed insights into my qualifications, work experience, and key skills. It highlights the skills and requirements needed to become a Full Stack Web Developer, presenting core competencies like problem-solving, collaboration, time management, and more. The page also outlines the technical requirements and languages needed, such as HTML, CSS, JavaScript, and React. Visitors can easily access my Vision Statement, where I shared my long-term goals, and my Work Experience, showcasing relevant professional roles that demonstrate my expertise.

Personality

The Personality page offers a deeper look into who I am beyond my technical abilities. Here, I describe how personal traits like hard work and discipline shape my academic and professional life. It also explores my hobbies, such as music, anime, and reading, and how these activities contribute to my creativity and personal growth. This page is designed to give visitors a holistic view of me as an individual, balancing my technical skills with my personal values, interests, and inspirations, like my admiration for Kakashi Hatake from Naruto.

Personal Development

The Personal Development page focuses on my journey of self-improvement and growth. It includes reflections on meaningful readings, like "Twelve Pillars" by Jim Rohn and Chris Widener, and how I've applied the lessons from this book to my life, particularly in building relationships, seeking mentorship, and committing to lifelong learning. This page also highlights two essential skills I've acquired—problem-solving and collaboration—and how they have influenced both my professional and personal growth. Additionally, this page links to resources that have played a pivotal role in my development, such as the book Twelve Pillars.

WEBSITE THEME

The theme of my portfolio website is modern, professional, and personal, designed to highlight my skills and personal growth while maintaining a sleek, clean look. The color scheme consists of a dark background with vibrant accents (green gradients and contrasting orange and blue), which conveys a sense of professionalism and technological expertise. These colors are associated with innovation and creativity, making them perfect for showcasing my work as a web developer.

The choice of color and design elements also adds an element of sophistication, making the site appeal to both potential employers and clients who are interested in hiring a highly skilled developer. The use of green hues provides a subtle feeling of growth, balance, and ambition, aligning with the personal development aspects of the site. Meanwhile, the icons and graphics, such as HTML and CSS logos, emphasize my focus on web technologies and my core competencies.

The site uses clean typography and structured layouts to ensure that the content remains easily readable and navigable, enhancing the user experience. The overall design is meant to appeal to tech-savvy individuals, while also engaging anyone interested in learning more about your personal journey, skills, and achievements.

Features

1. Navigation Bar

- A **consistent navigation bar** appears on every page, providing links to key sections: Home, Professional, Personality, and Personal Development. This enhances the user experience by allowing easy access to all pages from anywhere on the site.

2. Logo Placement

- A **logo** positioned on the top left corner of the page contributes to branding and gives the site a professional feel.

3. Two-Column Layout (Professional Page)

- A **two-column layout** is used to display skills, requirements, and work experience clearly, making it easy for visitors to scan and read your qualifications and career background.

4. Section Titles with Prominent Headings

- Large, bold **section titles** (e.g., "Oshane Smith HTML/CSS Project," "Web Development") help divide the content into digestible parts and improve readability.

5. Cards/Boxes for Content (HTML/CSS)

- **Content boxes** or "cards" are used to highlight key information about HTML and CSS. These provide a clear and visually engaging way to present your skills with individual sections dedicated to each technology.

6. Use of Graphics/Icons

- You've utilized **icons** for HTML and CSS, adding a visual element that makes the technical content more engaging and recognizable to visitors.

7. Circular Image (Web Development Section)

- The use of a **circular image** under the "Web Development" section gives a personal touch, making the site more approachable and connecting with visitors visually.

8. Dark Theme with Bright Highlights

- A **dark theme** with bright highlights (green gradients and colored boxes) adds a professional, modern feel to the site, creating a contrast that makes important sections pop out to the visitor's eye.

9. Reflection/Personal Insights Section

- A **reflection section** in the Personal Development page offers a personal touch, showing self-growth and learning. This goes beyond technical skills, giving the site more depth.

10. Resume Integration (Professional Page)

- A **resume-like section** on the Professional page that highlights your skills, experience, and qualifications in a structured way, providing an easily scannable overview of your professional background.

11. Links to External Resources

- A **book link** under the Personal Development page directs users to an external resource (Twelve Pillars), adding depth to the personal growth journey showcased on the page.

12. Mobile Responsiveness (Implied)

- Though it isn't directly seen from screenshots, the structured layout and design suggest attention to **mobile responsiveness**, which is essential for a professional portfolio website.

13. Consistent Font Usage

- Consistent use of **modern, professional fonts** (like Poppins and Bebas Neue) ensures visual cohesion across the site and contributes to its professional look and feel.

14. Gradients for Visual Depth

- The use of **gradients**, particularly green on the Professional and Personal Development pages, adds visual depth and makes the design dynamic without distracting from the content.

HOSTING LINK

REFERENCES

1. Color Hunt. (n.d.). *Color palettes for designers and artists*. Retrieved September 23, 2024, from <https://colorhunt.co/>
2. Google. (n.d.). *Google fonts*. Retrieved September 23, 2024, from <https://www.google.com/search?q=google+fonts&oq=goo>