

AVERAGE SALE OF PRODUCT by TERRITORY

38,61M

SALES by Products

130,69M

SALES average by Year

119,78M

Quantity and Quarter by Products

21069✓

Goal: 1639 (+1185.48%)
Vintage Cars

Quantity and Quarter by COUNTRY

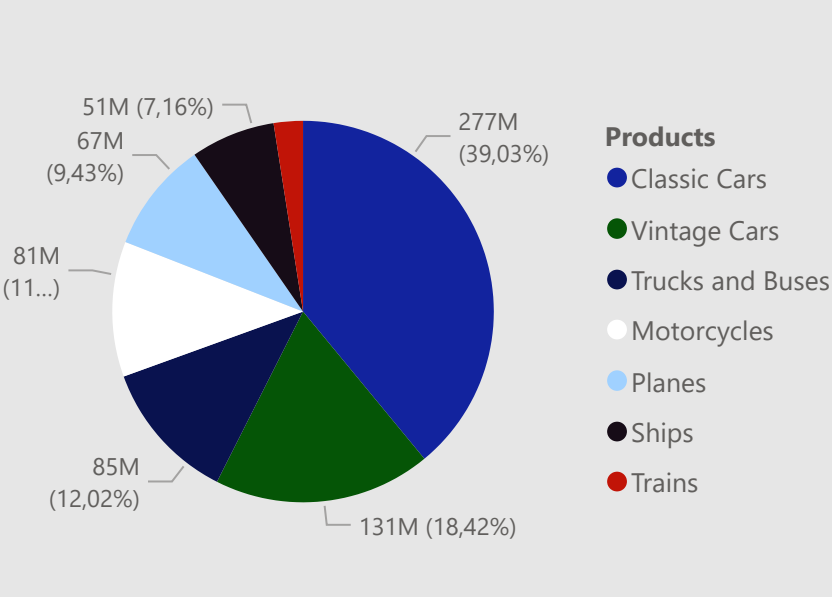
35659✓

Goal: 2814 (+1167.2%)

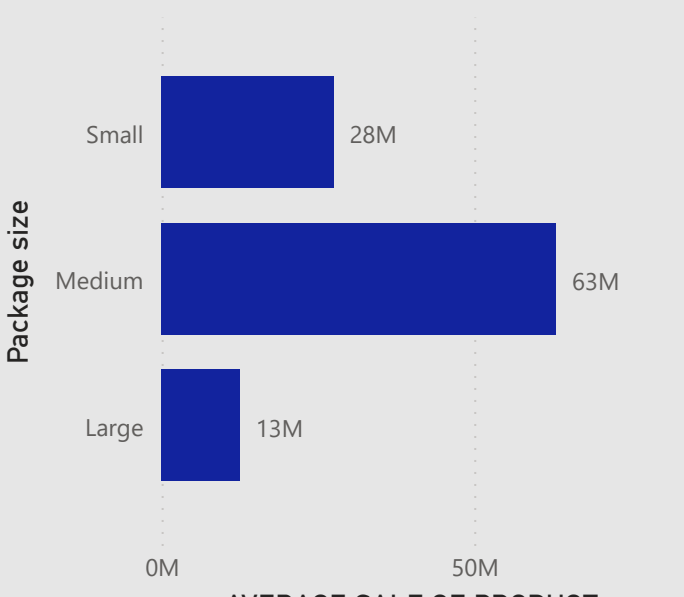
SALES by COUNTRY



AVERAGE SALE OF PRODUCT by Products

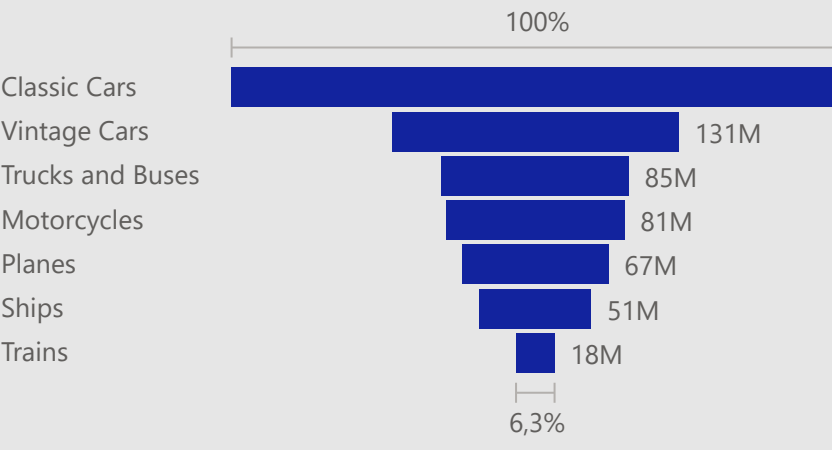


AVERAGE SALE OF PRODUCT by Package size



Products	SALES	STATUS	Quarter	TERRITORY	SALES
Classic Cars	276821326	Cancelled	152	APAC	52166552
Motorcycles	81387688	Disputed	28	EMEA	356509890
Planes	66861207	In Process	82	Japan	30386387
Ships	50772738	On Hold	100	NA	270263341
Trains	17551056	Resolved	95		
Trucks and Buses	85246814	Shipped	7215		
Vintage Cars	130685341				
Total	709326170	Total	7672		

SALES by Products



SALES by Year

